

RESIDENCE



FLOORPLANS





1ST FLOOR





	LEVEL 1 TYPE 1	
SUITE AREA	326.04 SQ.FT.	30.29 SQ.M.
BALCONY AREA	101.72 SQ.FT.	9.45 SQ.M.
TOTAL AREA	427.76 SQ.FT.	39.74 SQ.M.

UNIT 02, 03, 32, 33








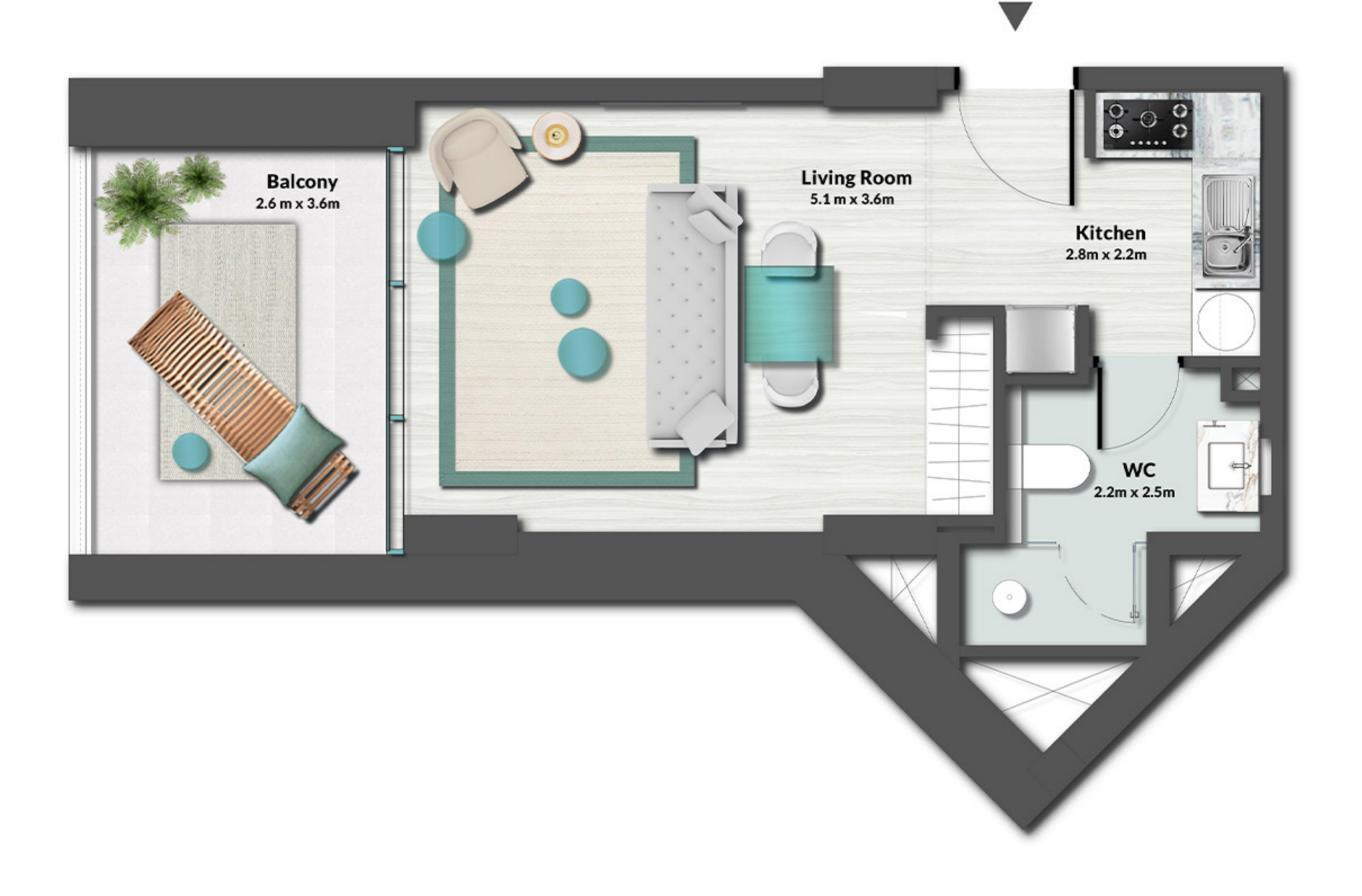




	LEVEL 1 TYPE 2	
SUITE AREA	373.51 SQ.FT.	34.70 SQ.M.
BALCONY AREA	101.72 SQ.FT.	9.45 SQ.M.
TOTAL AREA	475.23 SQ.FT.	44.15 SQ.M.

UNIT 01, 21, 34










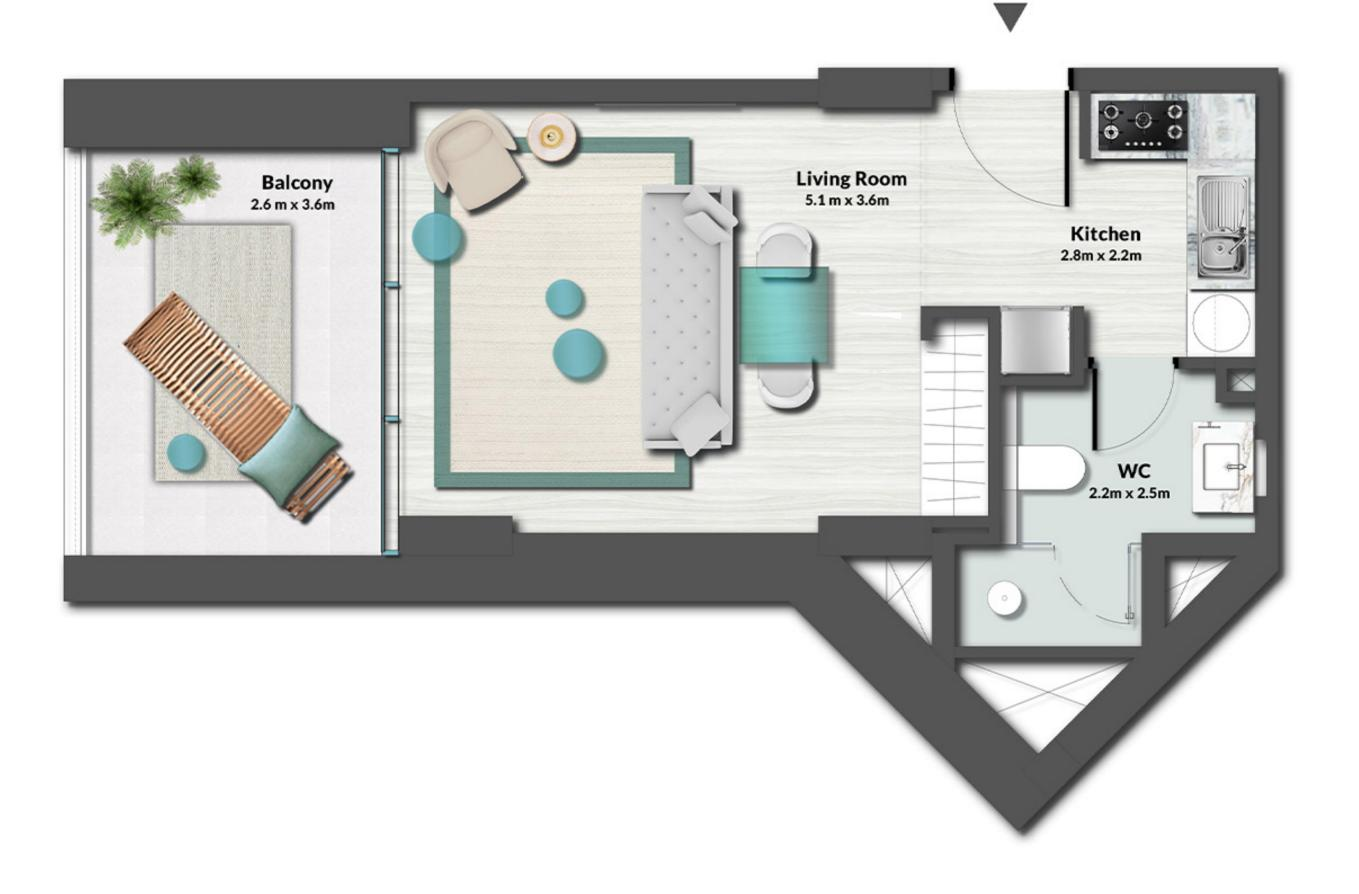


	LEVEL 1 TYPE 3	3
SUITE AREA	381.26 SQ.FT.	35.42 SQ.M.
BALCONY AREA	101.72 SQ.FT.	9.45 SQ.M.
TOTAL AREA	482.98 SQ.FT.	44.87 SQ.M.

UNIT 09, 14, 26












	LEVEL 1 TYPE 4	
SUITE AREA	349.07 SQ.FT.	32.43 SQ.M.
BALCONY AREA	80.41 SQ.FT.	7.47 SQ.M.
TOTAL AREA	429.48 SQ.FT.	39.90 SQ.M.

UNIT 25 ,22 ,13 ,10












LEVEL 1	TYPE 1

SUITE AREA	675.65 SQ.FT.	62.77 SQ.M.
BALCONY AREA	165.01 SQ.FT.	15.33 SQ.M.
TOTAL AREA	840.66 SQ.FT.	78.10 SQ.M.

UNIT 04, 06, 07, 08, 15, 16, 17, 19, 20, 27, 28, 29, 31











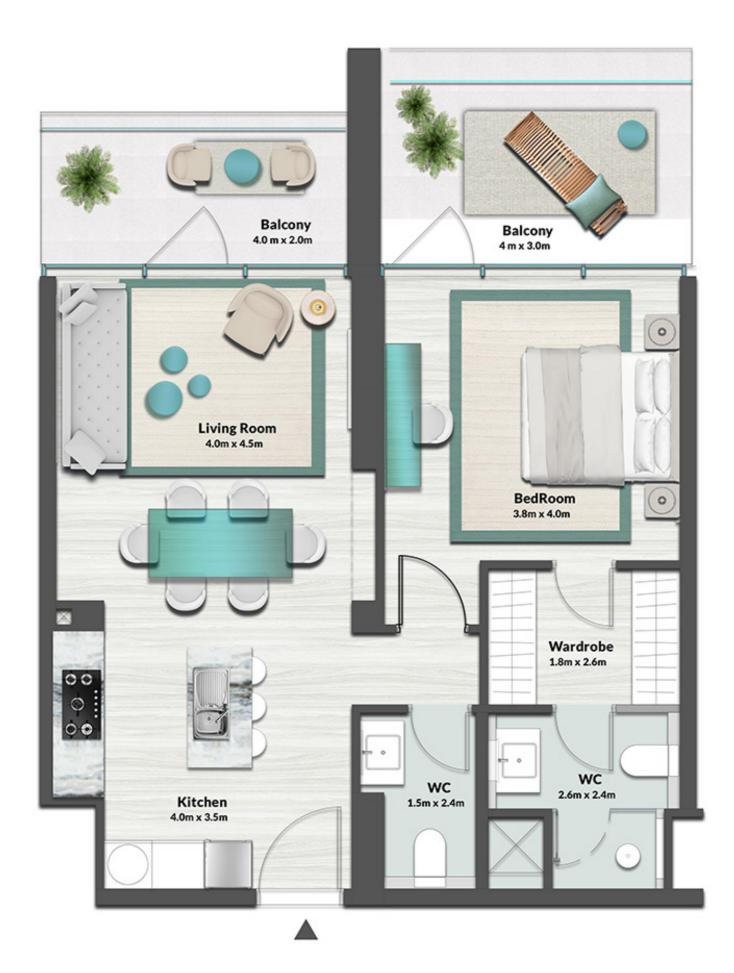


	LEVEL 1 TYPE 3	
SUITE AREA	662.73 SQ.FT.	61.57 SQ.M.
BALCONY AREA	177.60 SQ.FT.	16.50 SQ.M.
TOTAL AREA	840.34 SQ.FT.	78.07 SQ.M.

UNIT 11, 12, 23, 24












	LEVEL 1 TYPE	1
SUITE AREA	1,166.70 SQ.FT.	108.39 SQ.M.
BALCONY AREA	714.83 SQ.FT.	66.41 SQ.M.
TOTAL AREA	1,881.53 SQ.FT.	174.80 SQ.M.

UNIT 05, 18, 30











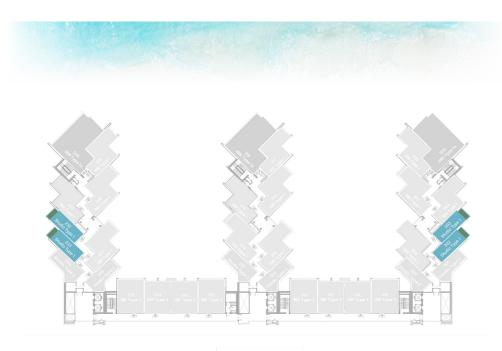
2ND FLOOR





	LEVEL 2 TYPE 1	
SUITE AREA	327.87 SQ.FT.	30.46 SQ.M.
BALCONY AREA	103.87 SQ.FT.	9.65 SQ.M.
TOTAL AREA	431.74 SQ.FT.	40.11 SQ.M.

UNIT 02, 03, 32, 33





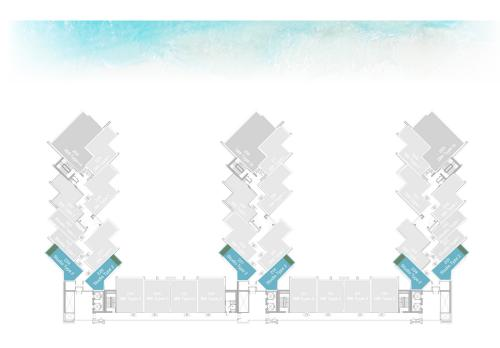




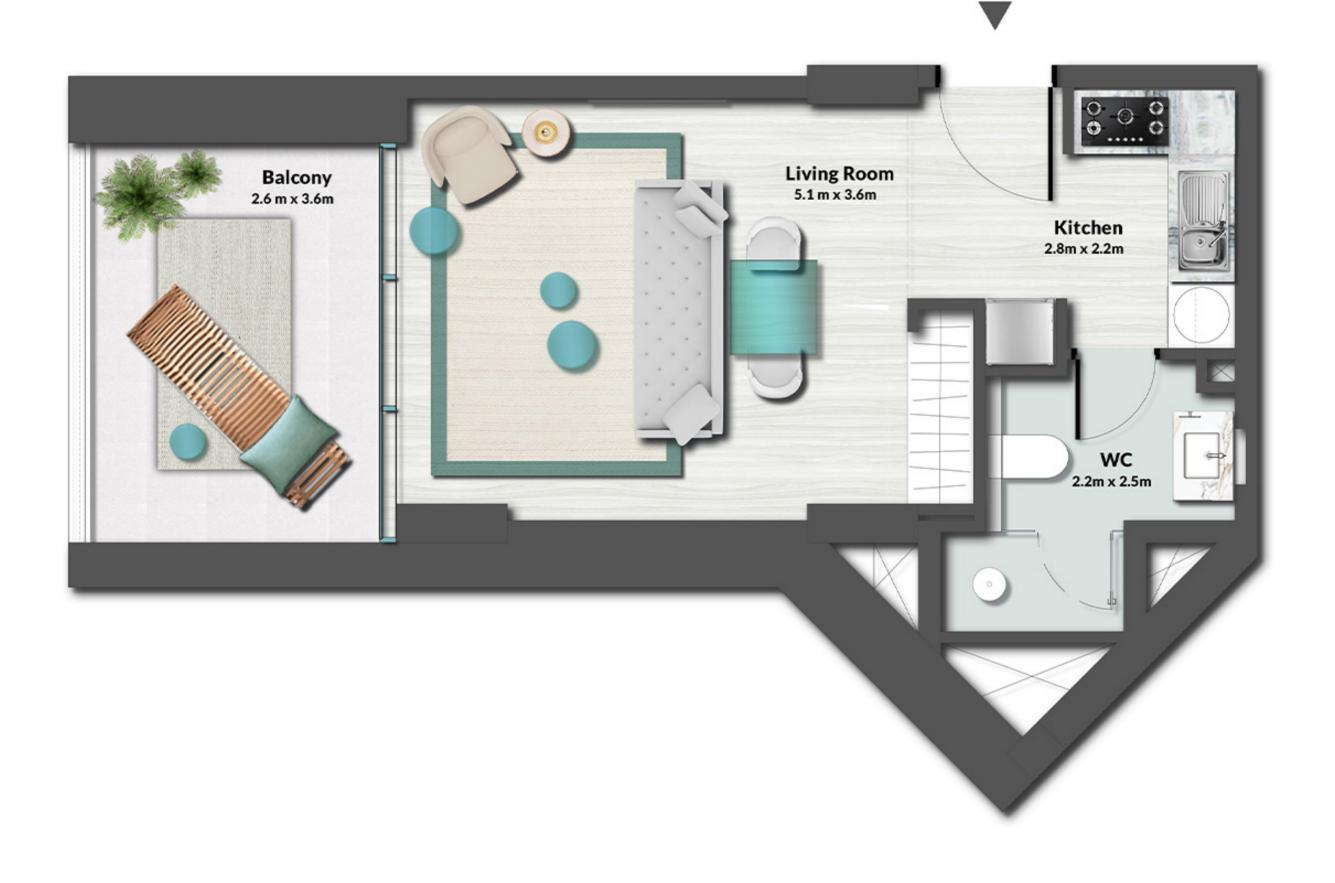


	LEVEL 2	TYPE 2		
SUITE AREA	351.98	SQ.FT.	32.70 SQ.M.	
BALCONY AREA	88.80 SQ.FT.		8.25 SQ.M.	
TOTAL AREA	440.78	SQ.FT.	40.95 SQ.M.	

UNIT 01, 09, 14, 21, 26, 34





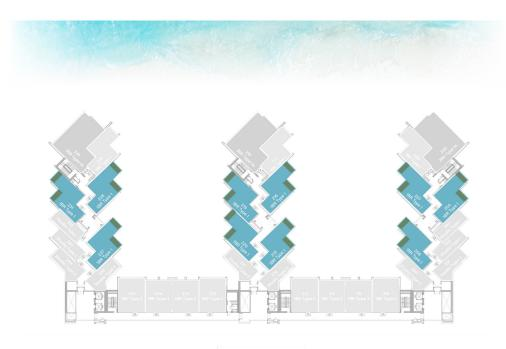






	LEVEL 2 TYPE 1	
SUITE AREA	655.09 SQ.FT.	60.86 SQ.M.
BALCONY AREA	138.32 SQ.FT.	12.85 SQ.M.
TOTAL AREA	793.41 SQ.FT.	73.71 SQ.M.

UNIT 04, 07, 08, 15, 16, 19, 20, 27, 28, 31







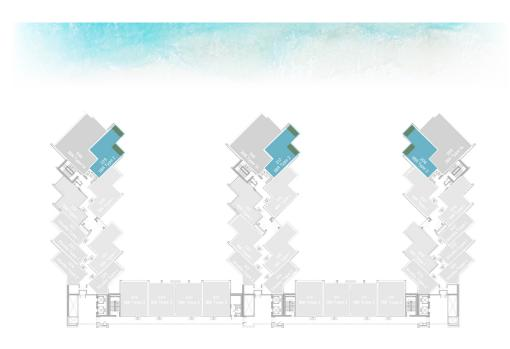






	LEVEL 2	TYPE 2		
SUITE AREA	682.54	SQ.FT.	63.41 SQ.M.	
BALCONY AREA	148.43	SQ.FT.	13.79 SQ.M.	
TOTAL AREA	830.97	SQ.FT.	77.20 SQ.M.	

UNIT 06, 17, 29










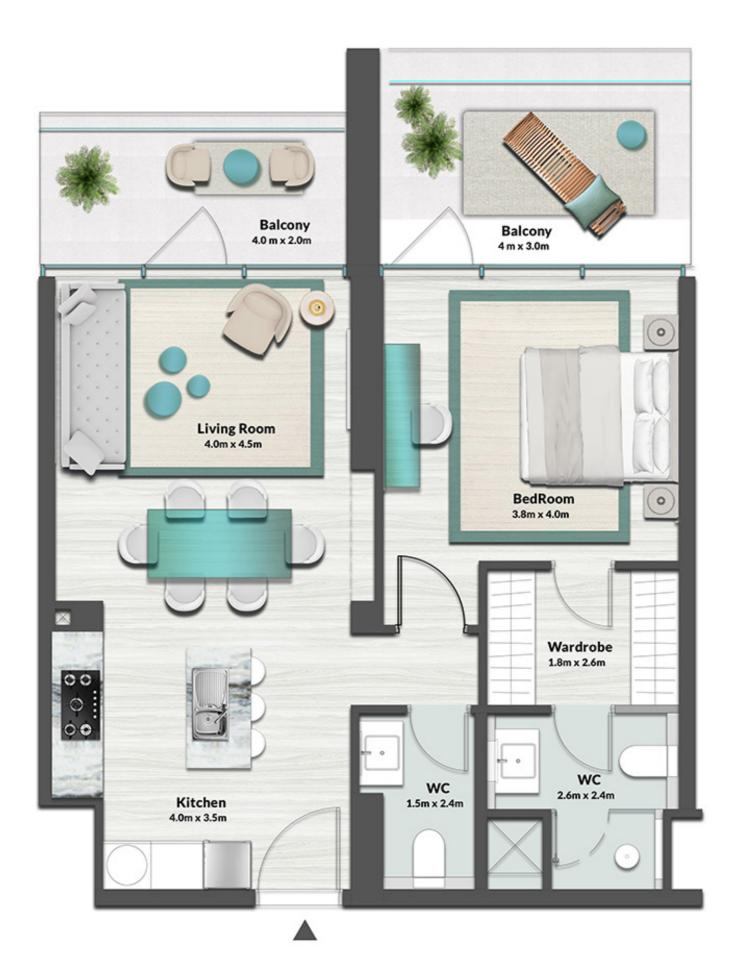


	LEVEL 2	TYPE 3		
SUITE AREA	652.08	SQ.FT.	60.58 SQ.M.	
BALCONY AREA	199.67	SQ.FT.	18.55 SQ.M.	
TOTAL AREA	851.75	SQ.FT.	79.13 SQ.M.	

UNIT 10, 11, 12, 13, 22, 23, 24, 25





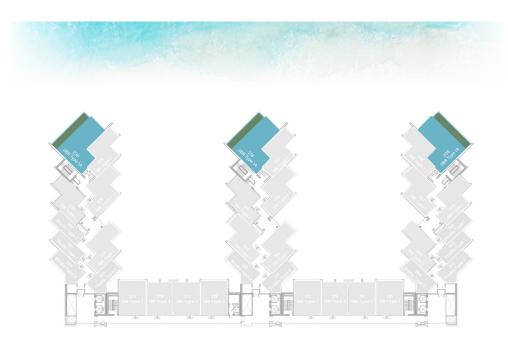






	LEVEL 2	TYPE 1A	
SUITE AREA	1,145.5	0 SQ.FT.	106.42 SQ.M.
BALCONY AREA	288.26	SQ.FT.	26.78 SQ.M.
TOTAL AREA	1,433.7	5 SQ.FT.	133.20 SQ.M.

UNIT 05, 18, 30









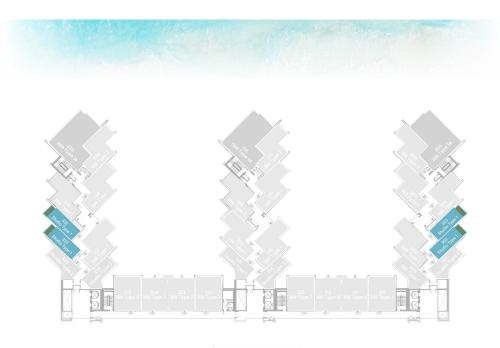
3RD FLOOR





	LEVEL 3 TY	′PE 1
SUITE AREA	327.55 SQ.FT	. 30.43 SQ.M.
BALCONY AREA	104.19 SQ.FT.	9.68 SQ.M.
TOTAL AREA	431.74 SQ.FT.	. 40.11 SQ.M.

UNIT 02, 03, 32, 33





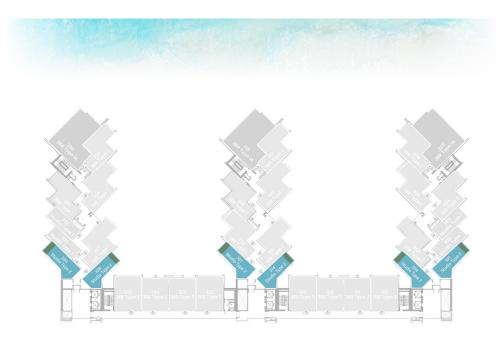




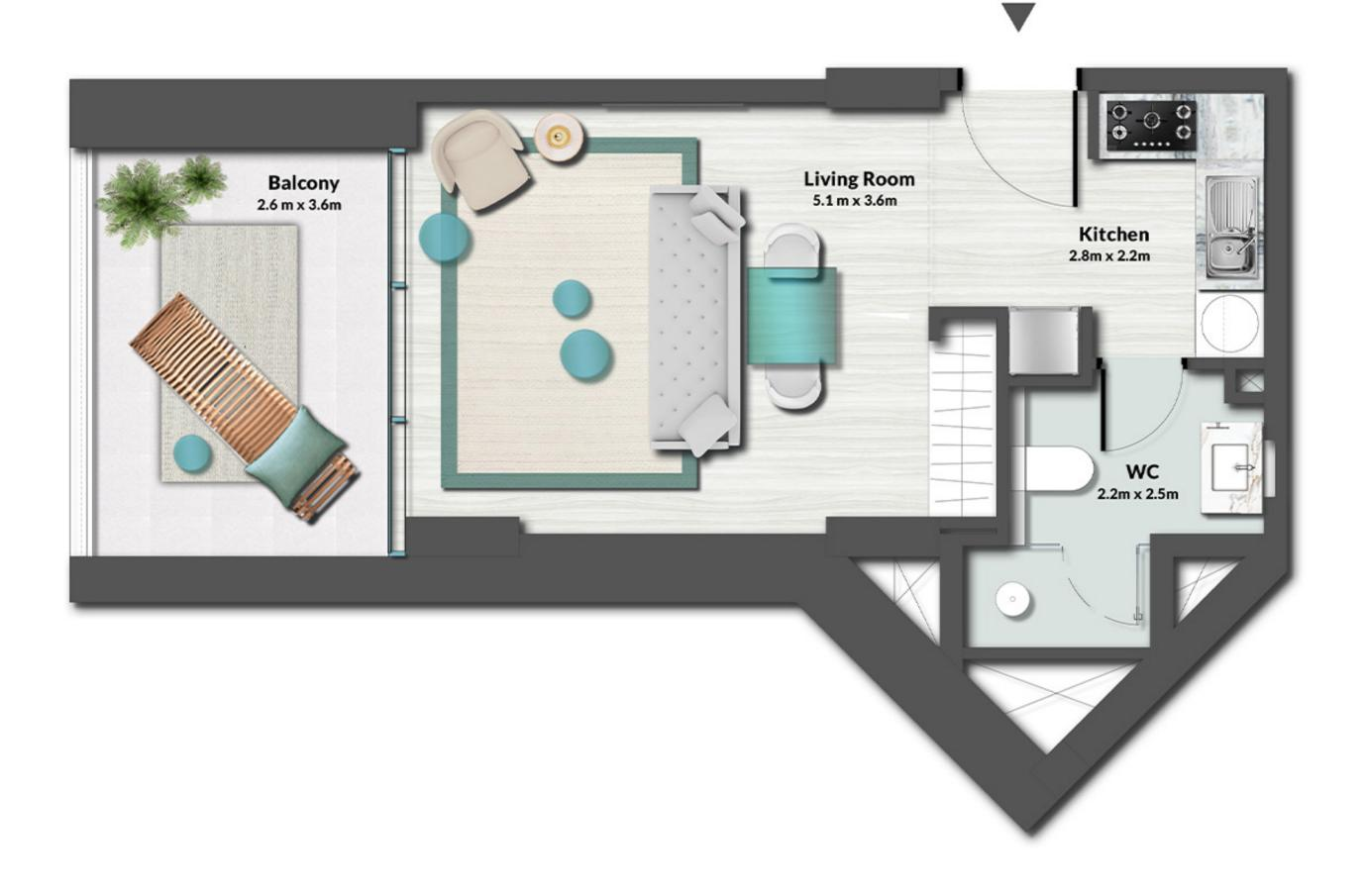


	LEVEL 3 TY	PE 2
SUITE AREA	349.07 SQ.FT.	32.43 SQ.M.
BALCONY AREA	122.71 SQ.FT.	11.40 SQ.M.
TOTAL AREA	471.78 SQ.FT.	43.83 SQ.M.

UNIT 01, 09, 14, 21, 26, 34












	LEVEL 3 TYPE 1	
SUITE AREA	651.32 SQ.FT.	60.51 SQ.M.
BALCONY AREA	136.27 SQ.FT.	12.66 SQ.M.
TOTAL AREA	787.60 SQ.FT.	73.17 SQ.M.

UNIT 04, 07, 08, 15, 16, 19, 20, 27, 28, 31







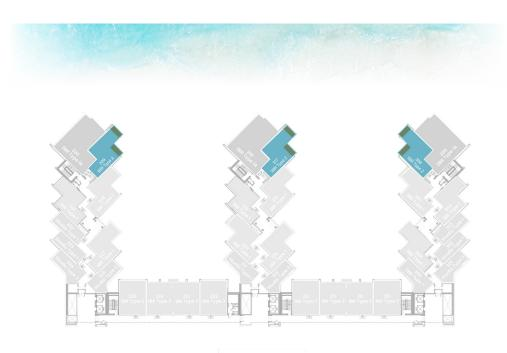






	LEVEL 3	TYPE 2		
SUITE AREA	682.54	SQ.FT.	63.41 SQ.M.	
BALCONY AREA	134.33 5	SQ.FT.	12.48 SQ.M.	
TOTAL AREA	816.87 5	SQ.FT.	75.89 SQ.M.	

UNIT 06, 17, 29












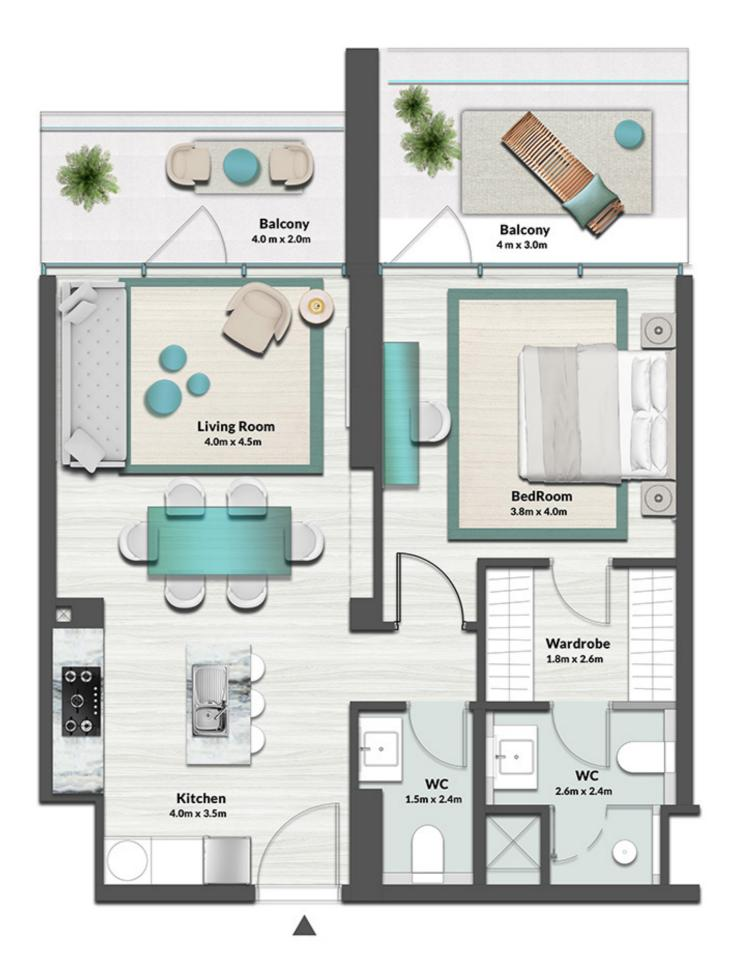


	LEVEL 3	TYPE 3		
SUITE AREA	652.08	SQ.FT.	60.58 SQ.M.	
BALCONY AREA	151.66 \$	SQ.FT.	14.09 SQ.M.	
TOTAL AREA	803.74	SQ.FT.	74.67 SQ.M.	

UNIT 10, 11, 12, 13, 22, 23, 24, 25







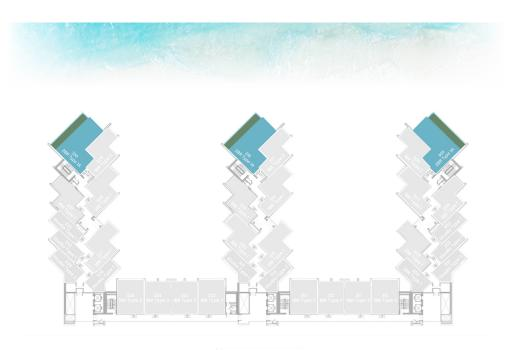




LEVEL 3	TYPE 1A
---------	---------

SUITE AREA	1,145.50 SQ.FT.	106.42 SQ.M.
BALCONY AREA	288.26 SQ.FT.	26.78 SQ.M.
TOTAL AREA	1,433.75 SQ.FT.	133.20 SQ.M.

UNIT 05, 18, 30









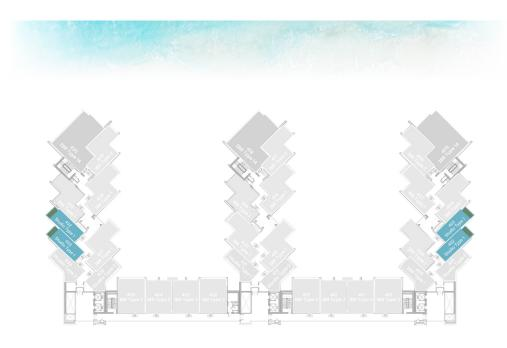
4TH FLOOR





	LEVEL 4 TYPE 1	
SUITE AREA	327.55 SQ.FT.	30.43 SQ.M.
BALCONY AREA	88.80 SQ.FT.	8.25 SQ.M.
TOTAL AREA	416.35 SQ.FT.	38.68 SQ.M.

UNIT 02, 03, 32, 33





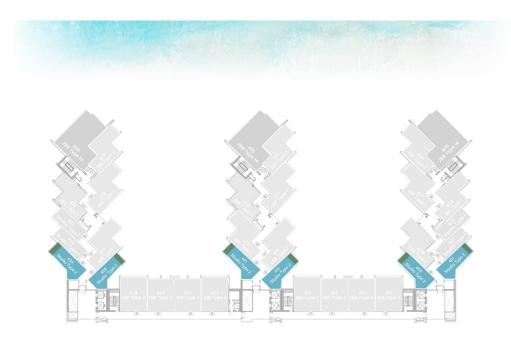






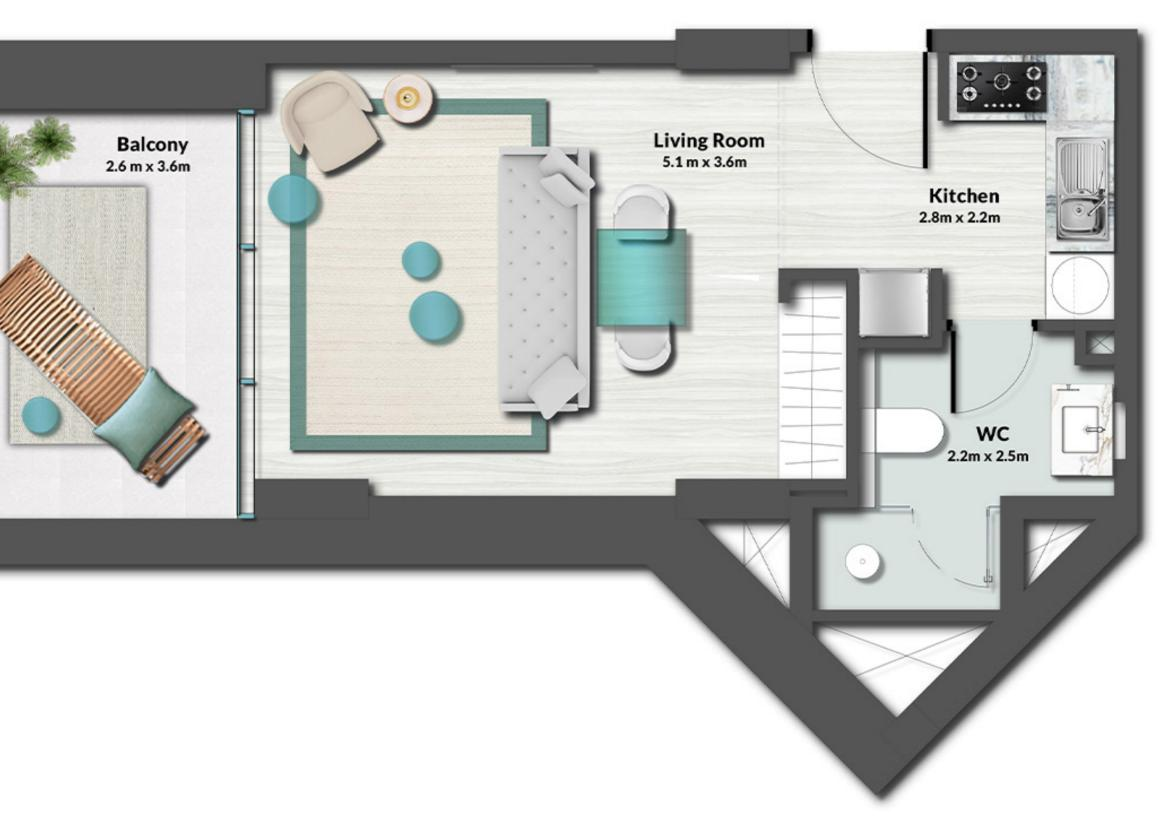
	LEVEL 4 TY	PE 2
SUITE AREA	349.07 SQ.FT	. 32.43 SQ.M.
BALCONY AREA	103.87 SQ.FT.	9.65 SQ.M.
TOTAL AREA	452.95 SQ.FT	. 42.08 SQ.M.

UNIT 01, 09, 14, 21, 26, 34







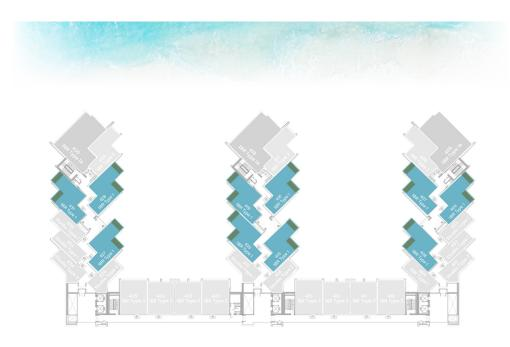


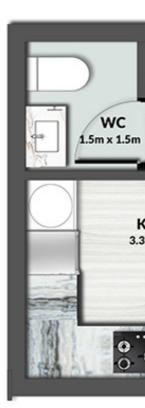




	LEVEL 4 TYPE 1	
SUITE AREA	654.77 SQ.FT.	60.83 SQ.M.
BALCONY AREA	138.53 SQ.FT.	12.87 SQ.M.
TOTAL AREA	793.30 SQ.FT.	73.70 SQ.M.

UNIT 04, 07, 08, 15, 16, 19, 20, 27, 28, 31







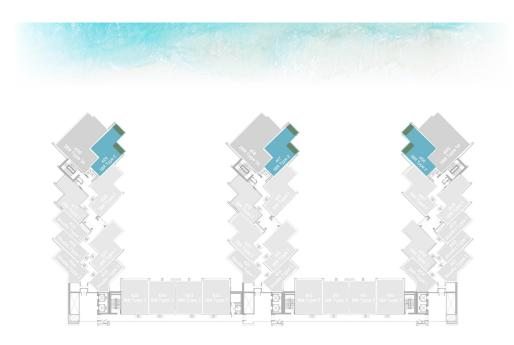






	LEVEL 4 TY	(PE 2
SUITE AREA	682.54 SQ.F	T. 63.41 SQ.M.
BALCONY AREA	166.95 SQ.FT	T. 15.51 SQ.M.
TOTAL AREA	849.49 SQ.F	T. 78.92 SQ.M.

UNIT 06, 17, 29












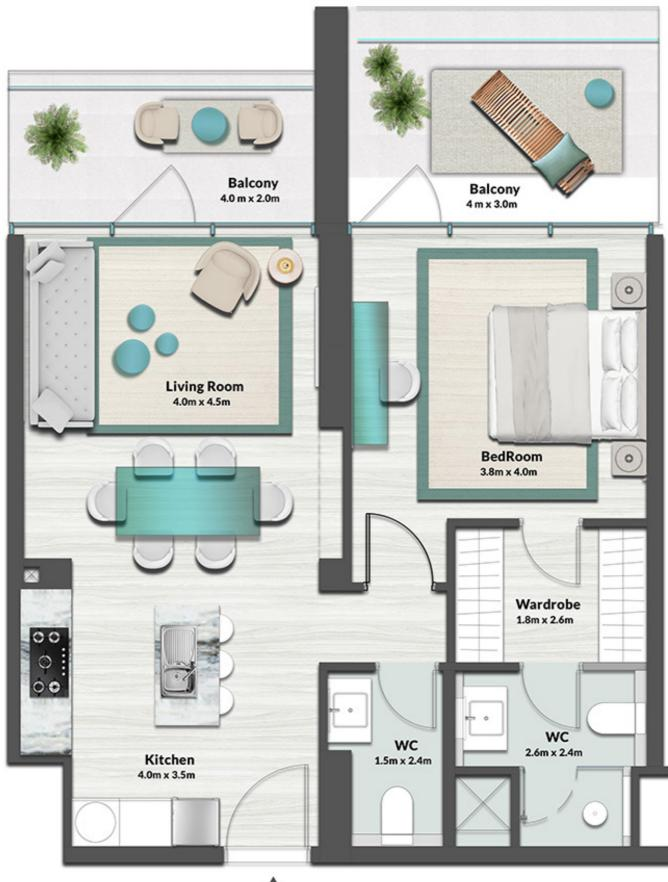


	LEVEL 4	TYPE 3		
SUITE AREA	652.08	SQ.FT.	60.58 SQ.M.	
BALCONY AREA	151.66	SQ.FT.	14.09 SQ.M.	
TOTAL AREA	803.74	SQ.FT.	74.67 SQ.M.	_

UNIT 10, 11, 12, 13, 22, 23, 24, 25





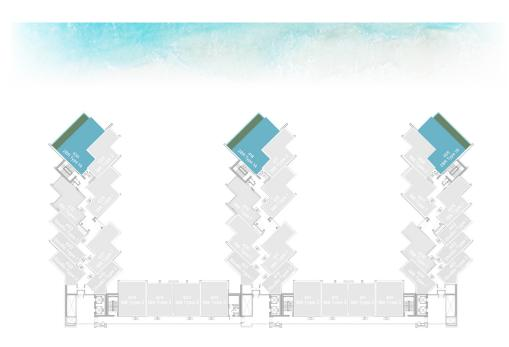






SUITE AREA	1,145.50 SQ.FT.	106.42 SQ.M.
BALCONY AREA	288.26 SQ.FT.	26.78 SQ.M.
TOTAL AREA	1,433.75 SQ.FT.	133.20 SQ.M.

UNIT 05, 18, 30









5TH FLOOR








	LEVEL 5 TYPE 1	
SUITE AREA	328.19 SQ.FT.	30.49 SQ.M.
BALCONY AREA	122.39 SQ.FT.	11.37 SQ.M.
TOTAL AREA	450.58 SQ.FT.	41.86 SQ.M.

UNIT 02, 03, 29, 30





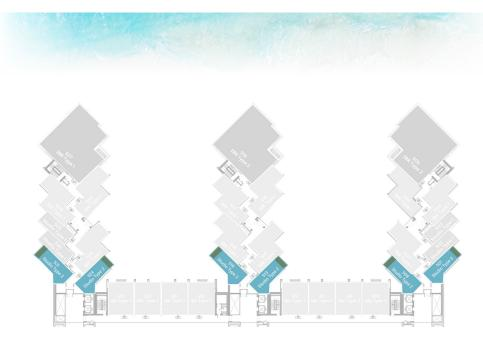


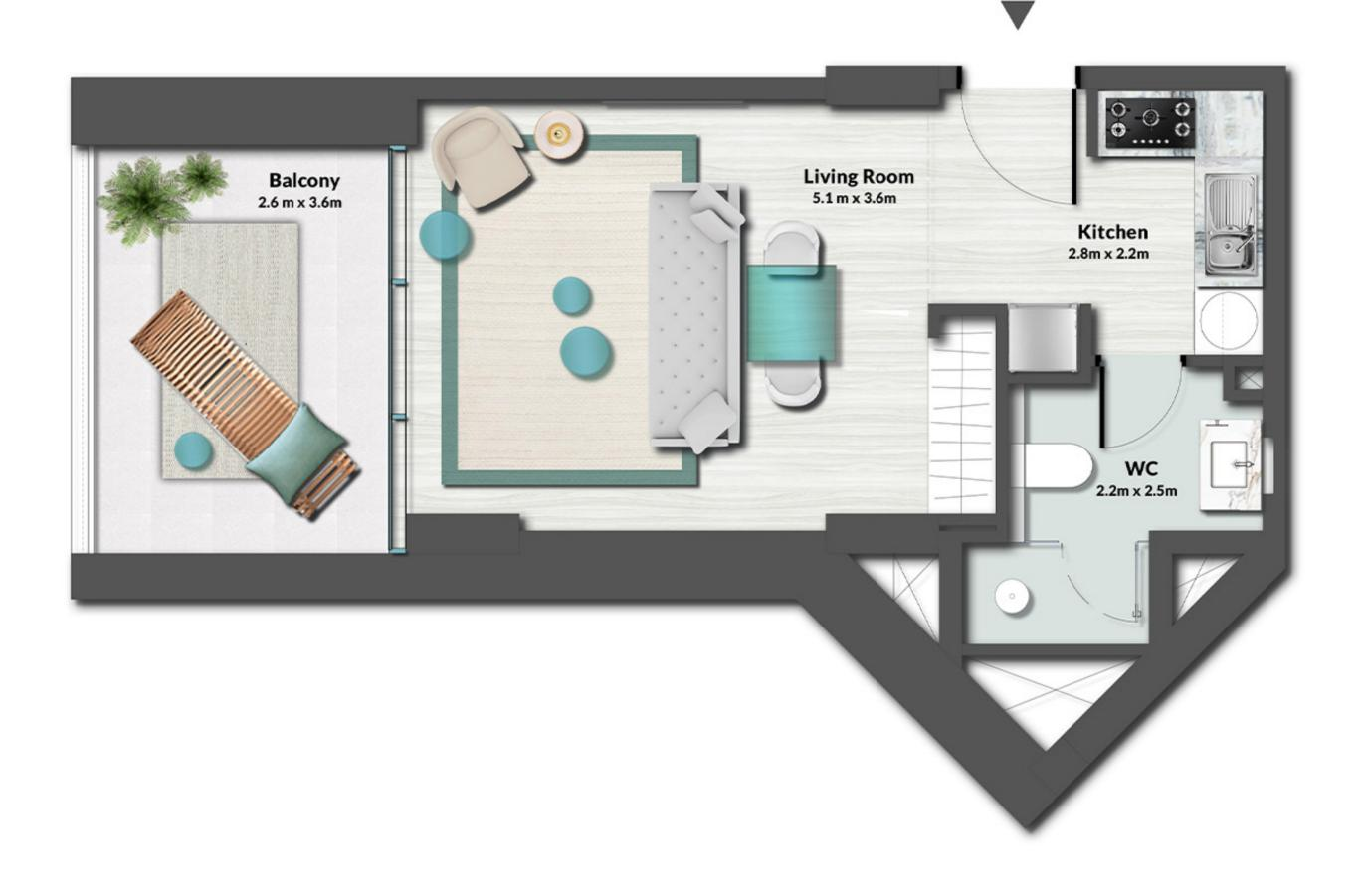




	LEVEL 5 TYPE 2	
SUITE AREA	349.07 SQ.FT.	32.43 SQ.M.
BALCONY AREA	104.19 SQ.FT.	9.68 SQ.M.
TOTAL AREA	453.27 SQ.FT.	42.11 SQ.M.

UNIT 01, 08, 13, 19, 24, 31





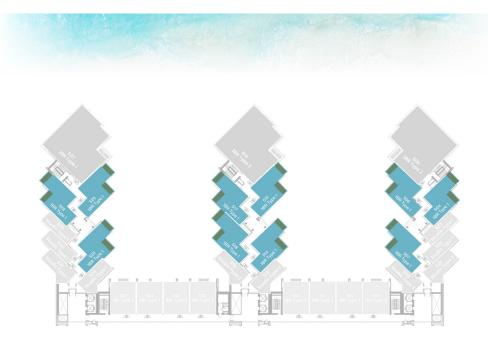






	LEVEL 5 TYPE 1	
SUITE AREA	655.52 SQ.FT.	60.90 SQ.M.
BALCONY AREA	170.93 SQ.FT.	15.88 SQ.M.
TOTAL AREA	826.45 SQ.FT.	76.78 SQ.M.

UNIT 04, 06, 07, 14, 15, 17, 18, 25, 26, 28












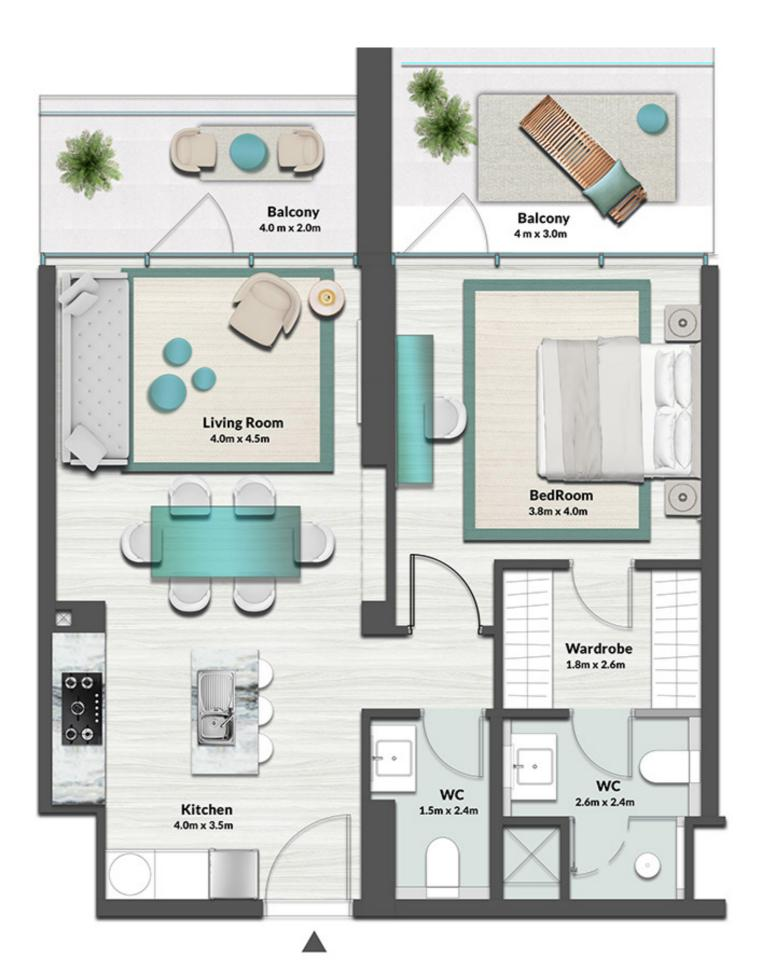


	LEVEL 5 TY	(PE 3
SUITE AREA	652.08 SQ.F	T. 60.58 SQ.M.
BALCONY AREA	151.66 SQ.FT	. 14.09 SQ.M.
TOTAL AREA	803.74 SQ.F	T. 74.67 SQ.M.

UNIT 09, 10, 11, 12, 20, 21, 22, 23











	LEVEL 5	TYPE 2		
SUITE AREA	1,292.32	2 SQ.FT.	120.06 SQ.M.	
BALCONY AREA	1,318.36	SQ.FT.	122.48 SQ.M.	
TOTAL AREA	2,610.6	8 SQ.FT.	242.54 SQ.M.	-

UNIT 05, 16, 27










6TH FLOOR





	LEVEL 6 TYPE 1	
SUITE AREA	327.98 SQ.FT.	30.47 SQ.M.
BALCONY AREA	104.19 SQ.FT.	9.68 SQ.M.
TOTAL AREA	432.17 SQ.FT.	40.15 SQ.M.

UNIT 02, 03, 29, 30





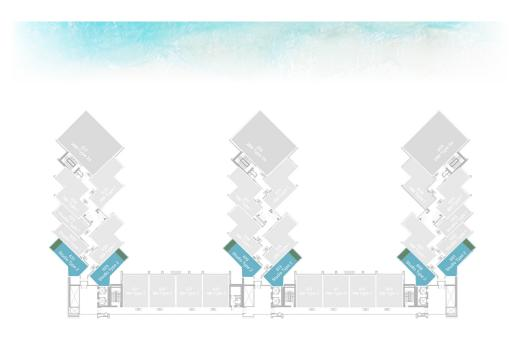




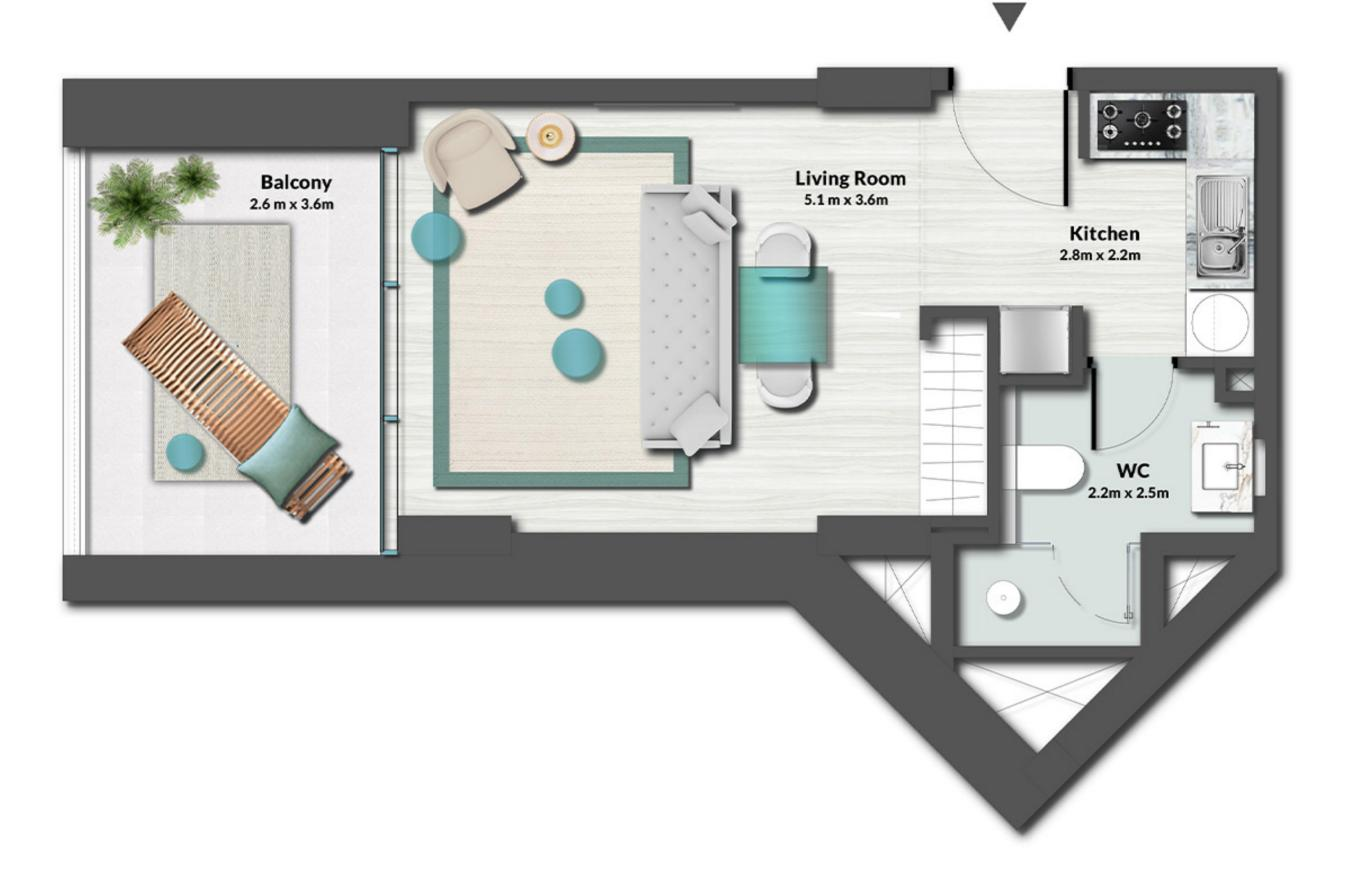


	LEVEL 6 TYPE 2	
SUITE AREA	349.07 SQ.FT.	32.43 SQ.M.
BALCONY AREA	104.19 SQ.FT.	9.68 SQ.M.
TOTAL AREA	453.27 SQ.FT.	42.11 SQ.M.

UNIT 01, 08, 13, 19, 24, 31












	LEVEL 6 TYPE 1	
SUITE AREA	655.52 SQ.FT.	60.90 SQ.M.
BALCONY AREA	171.25 SQ.FT.	15.91 SQ.M.
TOTAL AREA	826.78 SQ.FT.	76.81 SQ.M.

UNIT 04, 06, 07, 14, 15, 17, 18, 25, 26, 28










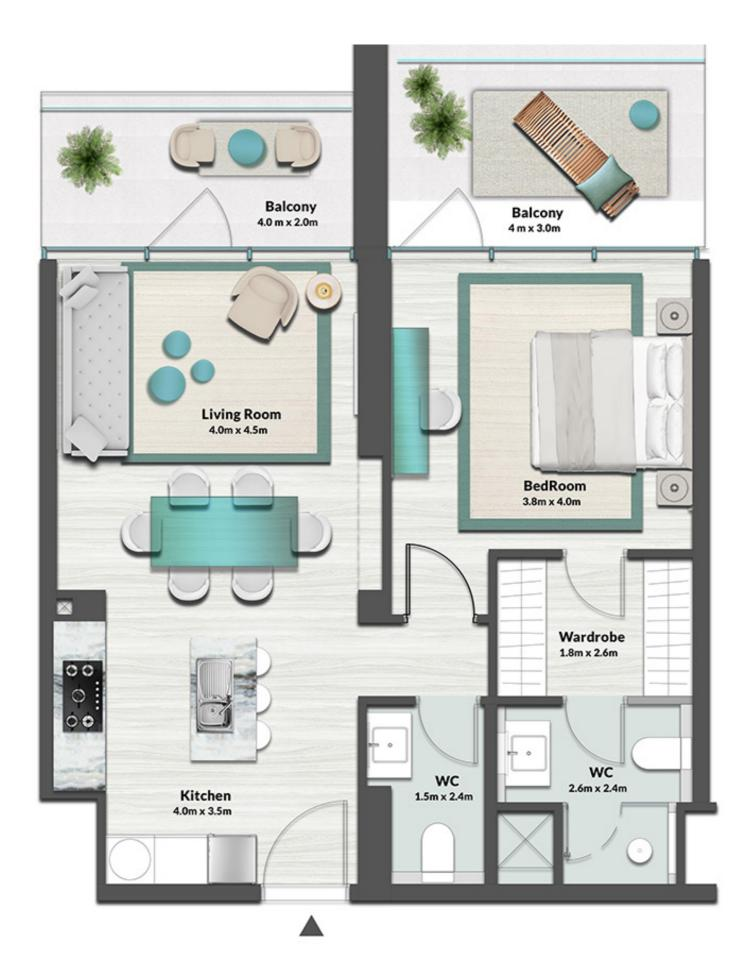


	LEVEL 6	TYPE 3		
SUITE AREA	652.08	SQ.FT.	60.58 SQ.M.	
BALCONY AREA	151.66	SQ.FT.	14.09 SQ.M.	
TOTAL AREA	803.74	SQ.FT.	74.67 SQ.M.	

UNIT 09, 10, 11, 12, 20, 21, 22, 23





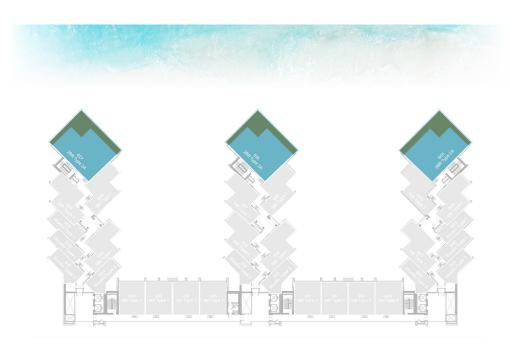






	LEVEL 6	TYPE 2A	
SUITE AREA	1,282.9	5 SQ.FT.	119.19 SQ.M.
BALCONY AREA	704.18	SQ.FT.	65.42 SQ.M.
TOTAL AREA	1,987.13	SQ.FT.	184.61 SQ.M.

UNIT 05, 16, 27










7TH & 8TH FLOOR





	LEVEL 7 & 8 TYPE	1
SUITE AREA	327.98 SQ.FT.	30.47 SQ.M.
BALCONY AREA	88.80 SQ.FT.	8.25 SQ.M.
TOTAL AREA	416.78 SQ.FT.	38.72 SQ.M.

UNIT 02, 03, 29, 30







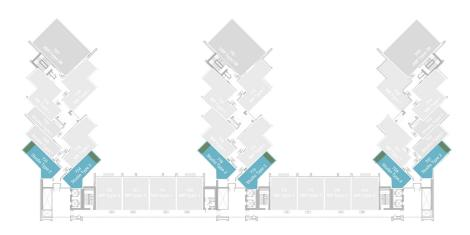




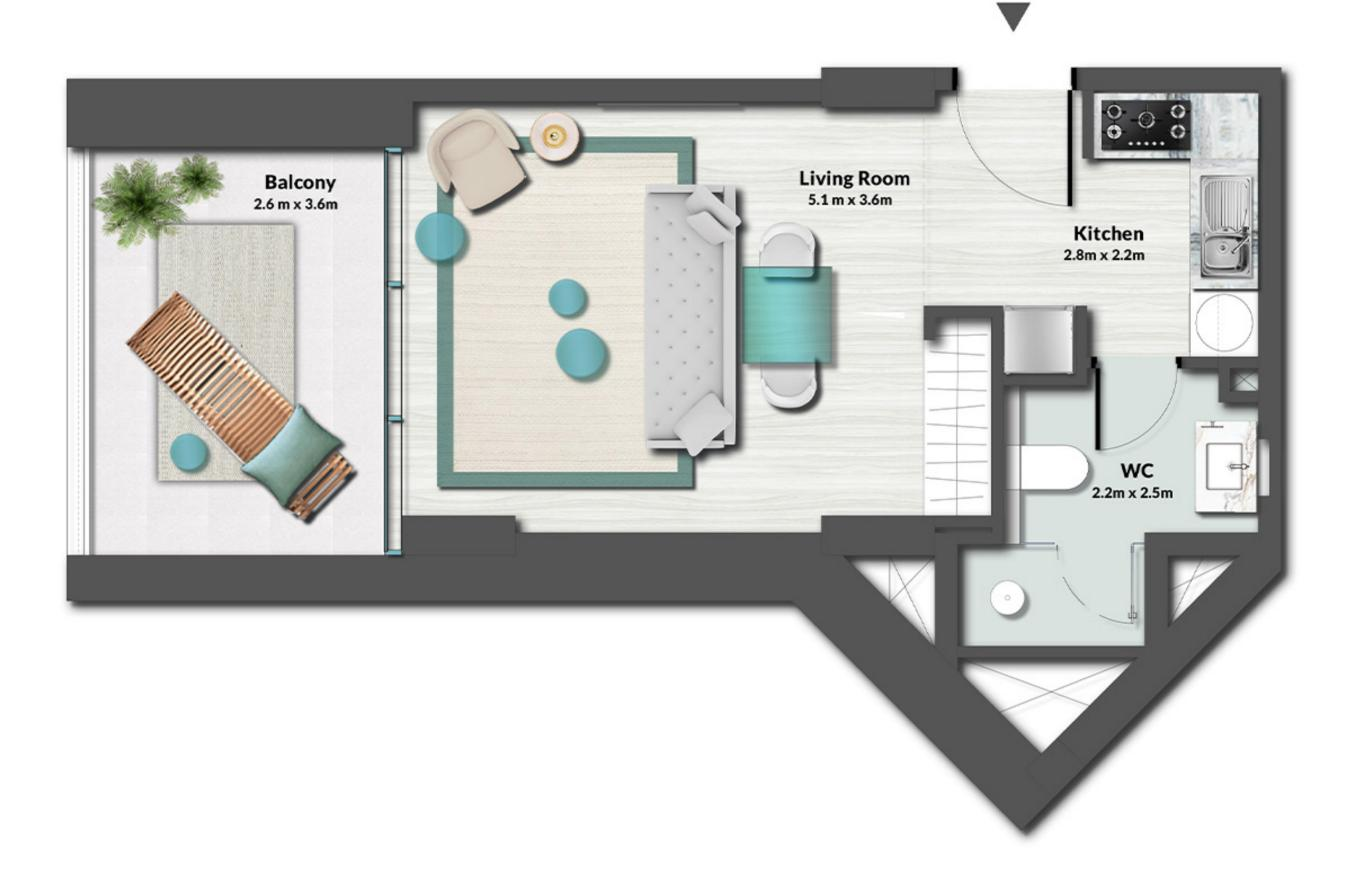
	LEVEL 7 & 8 TY	PE 2
SUITE AREA	349.40 SQ.FT.	32.46 SQ.M.
BALCONY AREA	103.87 SQ.FT.	9.65 SQ.M.
TOTAL AREA	453.27 SQ.FT.	42.11 SQ.M.

UNIT 01, 08, 13, 19, 24, 31














	LEVEL 7 & 8 TYPE 1	
SUITE AREA	655.85 SQ.FT.	60.93 SQ.M.
BALCONY AREA	156.72 SQ.FT.	14.56 SQ.M.
TOTAL AREA	812.57 SQ.FT.	75.49 SQ.M.

UNIT 04, 06, 07, 14, 15, 17, 18, 25, 26, 28












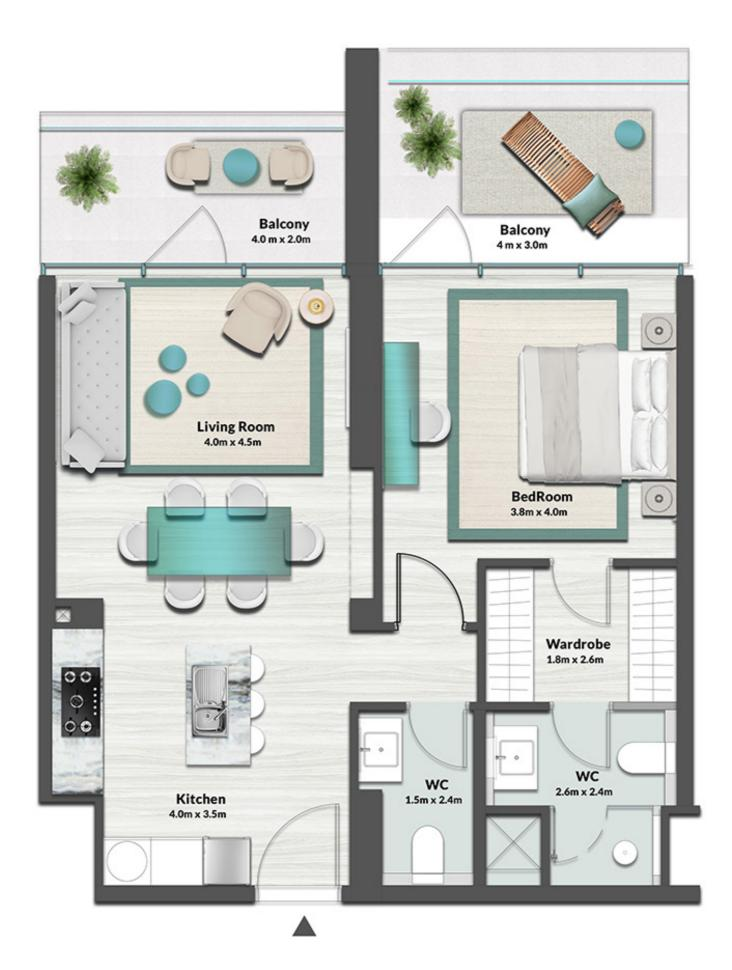


	LEVEL 7 & 8	TYPE 3	
SUITE AREA	652.08 SQ	.FT.	60.58 SQ.M.
BALCONY AREA	151.66 SQ.1	FT.	14.09 SQ.M.
TOTAL AREA	803.74 SQ	.FT.	74.67 SQ.M.

UNIT 09, 10, 11, 12, 20, 21, 22, 23





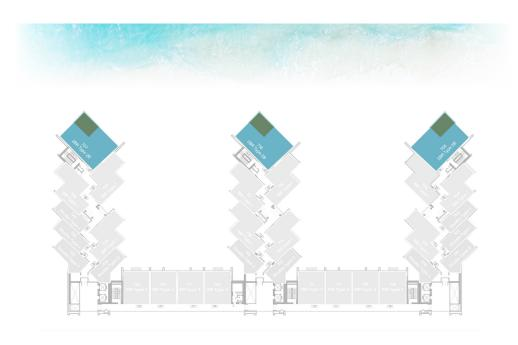






		LEVEL 7 & 8 T	YPE 2B	
	SUITE AREA	1,282.74 SQ.F	FT.	119.17 SQ.M.
	BALCONY AREA	228.73 SQ.FT	.	21.25 SQ.M.
_	TOTAL AREA	1,511.47 SQ.F	T.	140.42 SQ.M.

UNIT 05, 16, 27









9TH FLOCR








	LEVEL 9 TYPE 1	
SUITE AREA	327.76 SQ.FT.	30.45 SQ.M.
BALCONY AREA	103.87 SQ.FT.	9.65 SQ.M.
TOTAL AREA	431.63 SQ.FT.	40.10 SQ.M.

UNIT 02, 03, 06, 15, 26, 29, 30





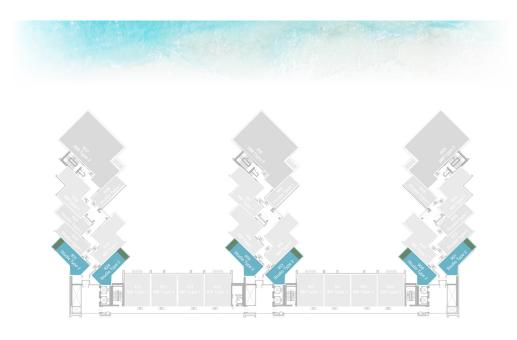




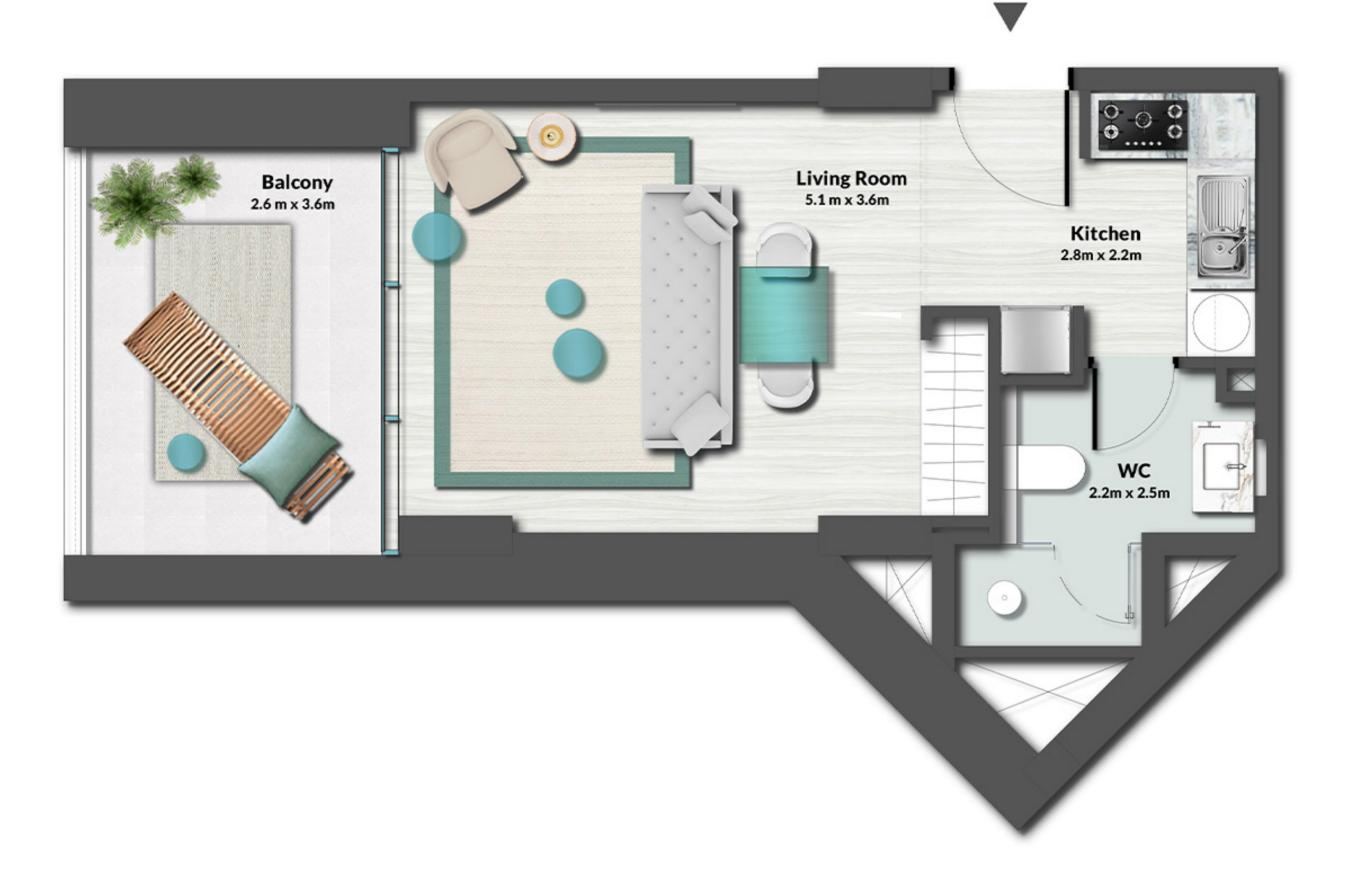


	LEVEL 9	TYPE 2		
SUITE AREA	349.07	SQ.FT.	32.43 SQ.M.	
BALCONY AREA	122.71 \$	SQ.FT.	11.40 SQ.M.	
TOTAL AREA	471.78	SQ.FT.	43.83 SQ.M.	_

UNIT 01, 08, 13, 19, 24, 31





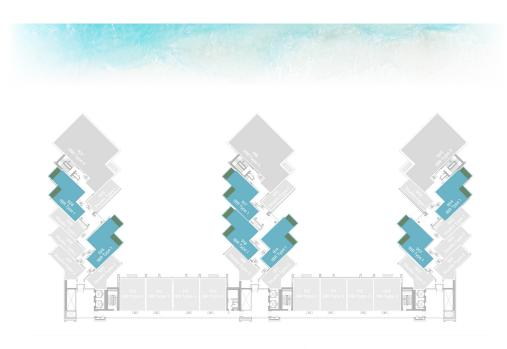






	LEVEL 9 TYPE 1	
SUITE AREA	655.31 SQ.FT.	60.88 SQ.M.
BALCONY AREA	138.32 SQ.FT.	12.85 SQ.M.
TOTAL AREA	793.62 SQ.FT.	73.73 SQ.M.

UNIT 04, 07, 14, 17, 18, 25, 28















	LEVEL 9 TYPE 3	
SUITE AREA	652.08 SQ.FT.	60.58 SQ.M.
BALCONY AREA	151.66 SQ.FT.	14.09 SQ.M.
TOTAL AREA	803.74 SQ.FT.	74.67 SQ.M.

UNIT 09, 10, 11, 12, 20, 21, 22, 23





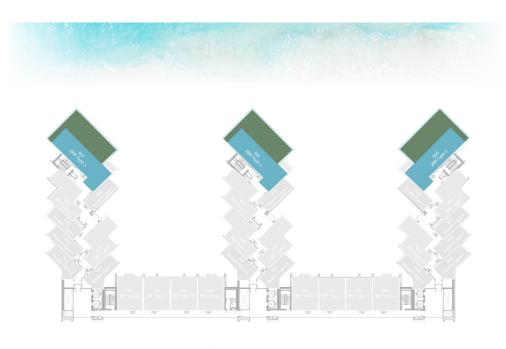






	LEVEL 9	TYPE 3		
SUITE AREA	1,259.59	SQ.FT.	117.02 SQ.M.	
BALCONY AREA	987.48	SQ.FT.	91.74 SQ.M.	
TOTAL AREA	2,247.07	' SQ.FT.	208.76 SQ.M.	_

UNIT 05, 16, 27









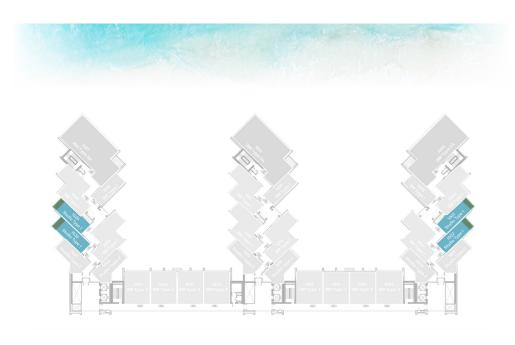
10TH FLOOR





	LEVEL 10	TYPE 1		
SUITE AREA	327.44	SQ.FT.	30.42 SQ.M.	
BALCONY AREA	104.19 S	Q.FT.	9.68 SQ.M.	
TOTAL AREA	431.63 \$	SQ.FT.	40.10 SQ.M.	_

UNIT 02, 03, 06, 15, 26, 29, 30





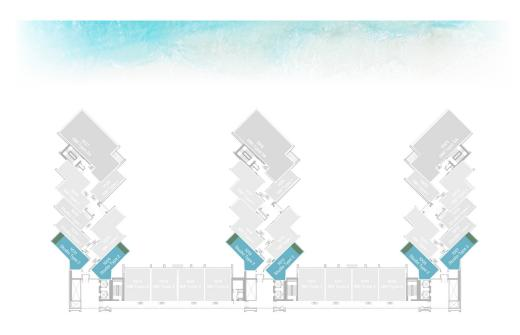




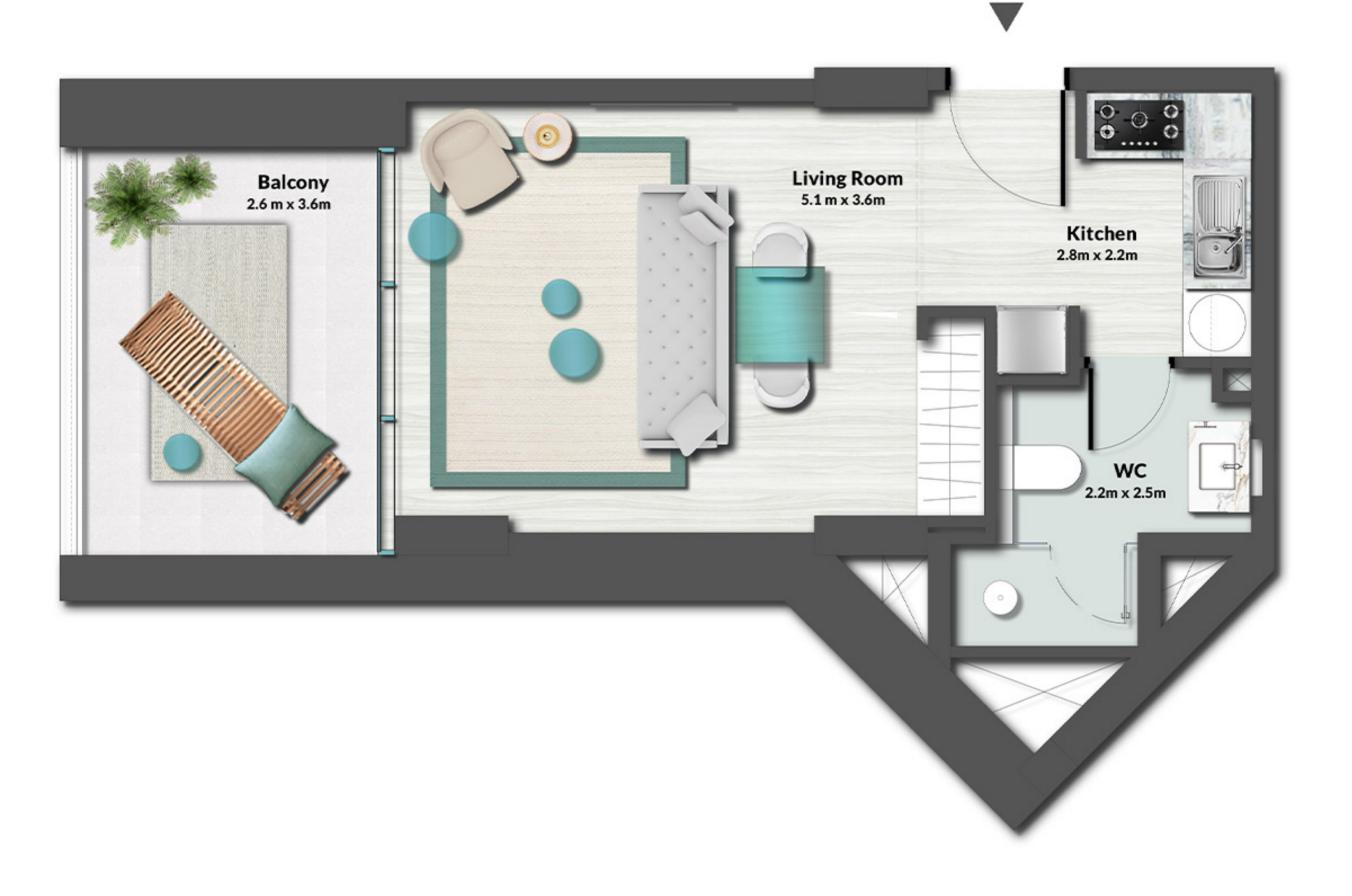


	LEVEL 10 TYPE 2	2
SUITE AREA	349.07 SQ.FT.	32.43 SQ.M.
BALCONY AREA	88.80 SQ.FT.	8.25 SQ.M.
TOTAL AREA	437.88 SQ.FT.	40.68 SQ.M.

UNIT 01, 08, 13, 19, 24, 31












	LEVEL 10 TYPE 1	
SUITE AREA	651.32 SQ.FT.	60.51 SQ.M.
BALCONY AREA	136.38 SQ.FT.	12.67 SQ.M.
TOTAL AREA	787.70 SQ.FT.	73.18 SQ.M.

UNIT 04, 07, 14, 17, 18, 25, 28












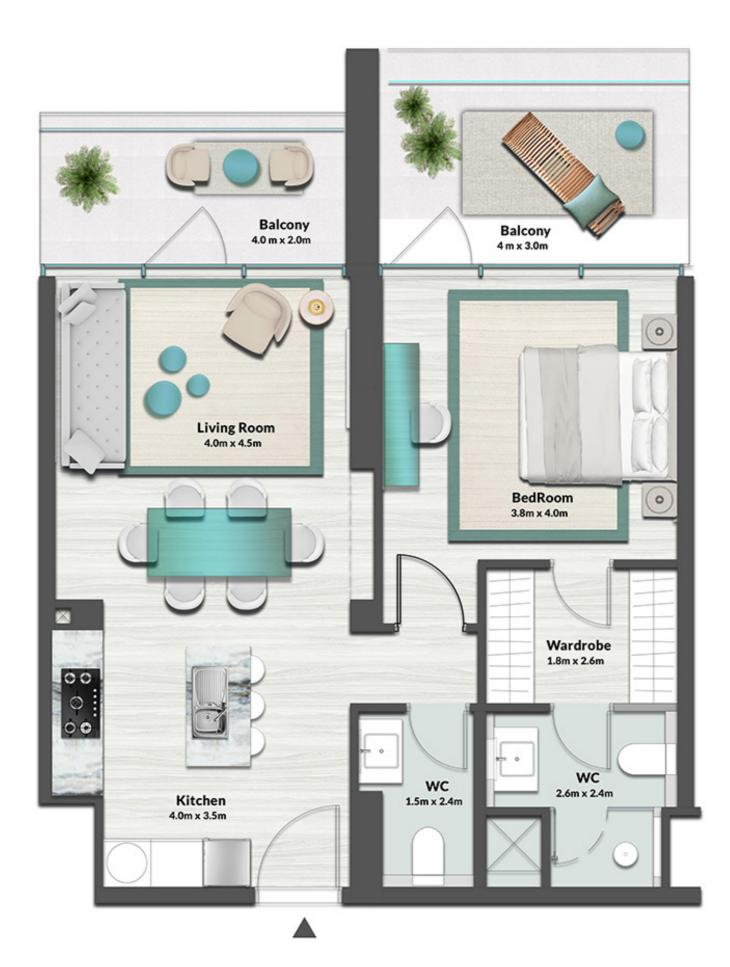


	LEVEL 10	TYPE 3		
SUITE AREA	652.08	SQ.FT.	60.58 SQ.M.	
BALCONY AREA	151.66 S	Q.FT.	14.09 SQ.M.	
TOTAL AREA	803.74	SQ.FT.	74.67 SQ.M.	

UNIT 09, 10, 11, 12, 20, 21, 22, 23





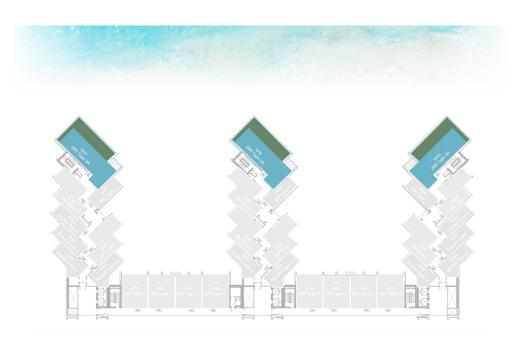






	LEVEL 10 1	TYPE 3A		
SUITE AREA	1,259.59 SC	2.FT.	117.02 SQ.M.	
BALCONY AREA	699.33 SQ.	FT.	64.97 SQ.M.	
TOTAL AREA	1,958.92 SC	۵.FT.	181.99 SQ.M.	•

UNIT 05, 16, 27










11TH & 12TH FLOOR





	LEVEL 11 & 12 TYPE	51
SUITE AREA	327.44 SQ.FT.	30.42 SQ.M.
BALCONY AREA	88.80 SQ.FT.	8.25 SQ.M.
TOTAL AREA	416.24 SQ.FT.	38.67 SQ.M.

UNIT 02, 03, 06, 15, 26, 29, 30





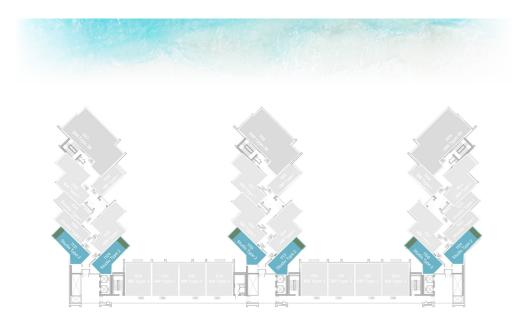


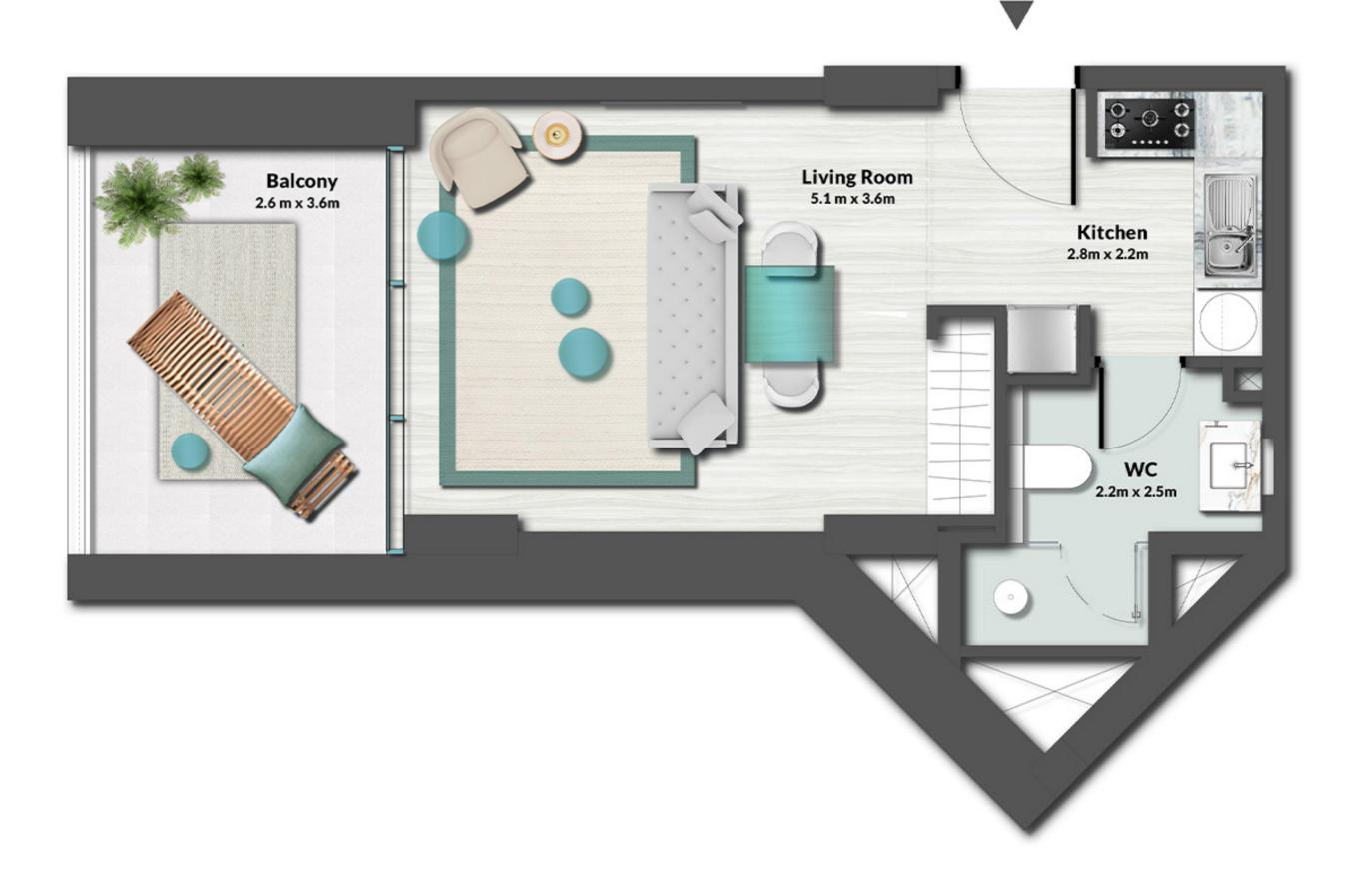




	LEVEL 11 & 12	TYPE 2	
SUITE AREA	349.07 SQ.	FT.	32.43 SQ.M.
BALCONY AREA	122.39 SQ.F	FT.	11.37 SQ.M.
TOTAL AREA	471.46 SQ.F	·T.	43.80 SQ.M.

UNIT 01, 08, 13, 19, 24, 31












	LEVEL 11 & 12 TYPE 1	
SUITE AREA	651.65 SQ.FT.	60.54 SQ.M.
BALCONY AREA	154.79 SQ.FT.	14.38 SQ.M.
TOTAL AREA	806.43 SQ.FT.	74.92 SQ.M.

UNIT 04, 07, 14, 17, 18, 25, 28















	LEVEL 11 & 12	TYPE 3	
SUITE AREA	652.08 SC	۵.FT.	60.58 SQ.M.

BALCONY AREA	151.66 SQ.FT.	14.09 SQ.M.
TOTAL AREA	803.74 SQ.FT.	74.67 SQ.M.

UNIT 09, 10, 11, 12, 20, 21, 22, 23











LEVEL 11 & 12	TYPE 3B	

SUITE AREA	1,259.49 SQ.FT.	117.01 SQ.M.
BALCONY AREA	540.46 SQ.FT.	50.21 SQ.M.
TOTAL AREA	1,799.94 SQ.FT.	167.22 SQ.M.

UNIT 05, 16, 27

