PARKLANE

DUBAI HILLS ESTATE

- INTERIORS BY VIDA -----

FLOOR PLAN - PODIUM

EMAAR





PODIUM

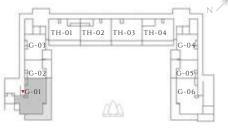
3BHK TYPE 1.2 | PODIUM BUILDING

UNITS G-01

| SUITE AREA | 1390.7 SQFT | 129.2 SQM |
|--------------|--------------|------------|
| BALCONY AREA | 812.78 SQFT | 75.51 SQM |
| TOTAL AREA | 2203.48 SQFT | 204.71 SQM |



KEY PLAN



GROUND FLOOR





PODIUM

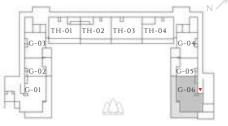
3BHK TYPE 1.2 MIRROR | PODIUM BUILDING

UNITS G-06

| SUITE AREA | 1392.96 SQFT | 129.41 SQM |
|--------------|--------------|------------|
| BALCONY AREA | 749.28 SQFT | 69.61 SQM |
| TOTAL AREA | 2142.23 SQFT | 199.02 SQM |



KEY PLAN



GROUND FLOOR





PODIUM

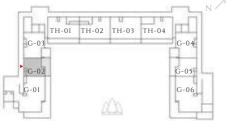
1BHK TYPE 1.3 | PODIUM BUILDING

UNITS G-02

| SUITE AREA | 594.06 SQFT | 55.19 SQM |
|--------------|-------------|-----------|
| BALCONY AREA | 258.01 SQFT | 23.97 SQM |
| TOTAL AREA | 852.07 SQFT | 79.16 SQM |



KEY PLAN



GROUND FLOOR







PODIUM

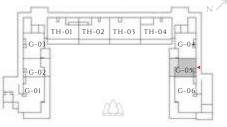
1BHK TYPE 1.3 MIRROR | PODIUM BUILDING

UNITS G-05

| SUITE AREA | 592.12 SQFT | 55.01 SQM |
|--------------|-------------|-----------|
| BALCONY AREA | 259.95 SQFT | 24.15 SQM |
| TOTAL AREA | 852.07 SQFT | 79.16 SQM |



KEY PLAN



GROUND FLOOR







PODIUM

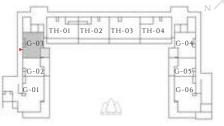
1BHK TYPE 1.4 | PODIUM BUILDING

UNITS G-03

| SUITE AREA | 592.02 SQFT | 55 SQM |
|--------------|-------------|----------|
| BALCONY AREA | 167.92 SQFT | 15.6 SQM |
| TOTAL AREA | 759.93 SQFT | 70.6 SQM |



KEY PLAN



GROUND FLOOR







PODIUM

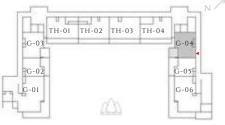
1BHK TYPE 1.4 MIRROR | PODIUM BUILDING

UNITS G-04

| SUITE AREA | 589.86 SQFT | 54.8 SQM |
|--------------|-------------|-----------|
| BALCONY AREA | 168.13 SQFT | 15.62 SQM |
| TOTAL AREA | 757.99 SQFT | 70.42 SQM |



KEY PLAN



GROUND FLOOR







TOWNHOUSE

TOWNHOUSE TYPE 1| PODIUM BUILDING

UNITS TH-01

| SUITE AREA | 2294.97 SQFT | 213.21 SQM |
|--------------|--------------|------------|
| BALCONY AREA | 307.42 SQFT | 28.56 SQM |
| TOTAL AREA | 2602.39 SQFT | 241.77 SQM |
| | UNITS TH-03 | |
| SUITE AREA | 2284 96 SOFT | 212 28 SOM |

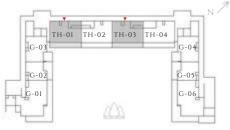
| SOTTE AREA | 2204.70 3011 | 212.20 3QIVI |
|--------------|--------------|--------------|
| BALCONY AREA | 302.57 SQFT | 28.11 SQM |
| TOTAL AREA | 2587.54 SQFT | 240.39 SQM |



GROUND FLOOR

FIRST FLOOR

KEY PLAN



GROUND FLOOR







TOWNHOUSE

TOWNHOUSE TYPE 1 MIRROR | PODIUM BUILDING

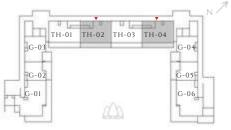
UNITS TH-02

| SUITE AREA 2282.92 SQFT 212.09 SQM BALCONY AREA 305.05 SQFT 28.34 SQM TOTAL AREA 2587.97 SQFT 240.43 SQM UNITS TH-04 UNITS TH-04 212.82 SQM BALCONY AREA 200.78 SQFT 212.82 SQM BALCONY AREA 307.42 SQFT 28.56 SQM TOTAL AREA 2598.19 SQFT 241.38 SQM | | | |
|---|--------------|--------------|------------|
| 305.05 SQF1 28.34 SQM TOTAL AREA 2587.97 SQFT 240.43 SQM UNITS TH-04 UNITS TH-04 2290.78 SQFT 212.82 SQM BALCONY AREA 307.42 SQFT 28.56 SQM | SUITE AREA | 2282.92 SQFT | 212.09 SQM |
| 2587.97 SQF1 240.43 SQM UNITS TH-04 UNITS TH-04 SUITE AREA 2290.78 SQFT 212.82 SQM BALCONY AREA 307.42 SQFT 28.56 SQM | BALCONY AREA | 305.05 SQFT | 28.34 SQM |
| SUITE AREA 2290.78 SQFT 212.82 SQM BALCONY AREA 307.42 SQFT 28.56 SQM | TOTAL AREA | 2587.97 SQFT | 240.43 SQM |
| BALCONY AREA 307.42 SQFT 28.56 SQM | | UNITS TH-04 | |
| | SUITE AREA | 2290.78 SQFT | 212.82 SQM |
| TOTAL AREA 2598.19 SQFT 241.38 SQM | BALCONY AREA | 307.42 SQFT | 28.56 SQM |
| | TOTAL AREA | 2598.19 SQFT | 241.38 SQM |



GROUND FLOOR

KEY PLAN



GROUND FLOOR





PARKLANE

DUBAI HILLS ESTATE

- INTERIORS BY VIDA -----

FLOOR PLAN - BUILDING 1A

EMAAR





---- INTERIORS BY VIDA -----

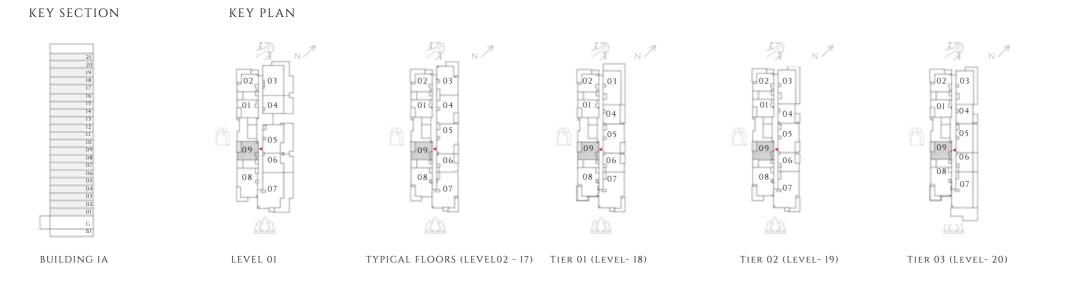
1 BEDROOM

TYPE 1 | BUILDING 1A

UNITS 109, 209, 309, 409, 509, 609, 709, 809, 909, 1009, 1109, 1209, 1309, 1409, 1509, 1609, 1709, 1809, 1909, 2009, 2109

| SUITE AREA | 585.02 SQFT | 54.35 SQM |
|--------------|-------------|-----------|
| BALCONY AREA | 71.8 SQFT | 6.67 SQM |
| TOTAL AREA | 656.81 SQFT | 61.02 SQM |





FLOOR PLAN 1. All dimensions are in imperial and metric, and measured from finish to finish excluding construction tolerances. 2. All materials, dimensions, and drawings are approximate only. 3. Information is subject to change without notice, at developer's absolute discretion. 4. Actual area may vary from the stated area. 5. Drawings not to scale. 6. All images used are for illustrative purposes only and do not represent the actual size, features, specifications, fittings, and furnishings. 7. The developer reserves the right to make revisions / alterations, at it's absolute discretion, without any liability whatsoever.





TIER 04 (LEVEL- 21)





---- INTERIORS BY VIDA -----

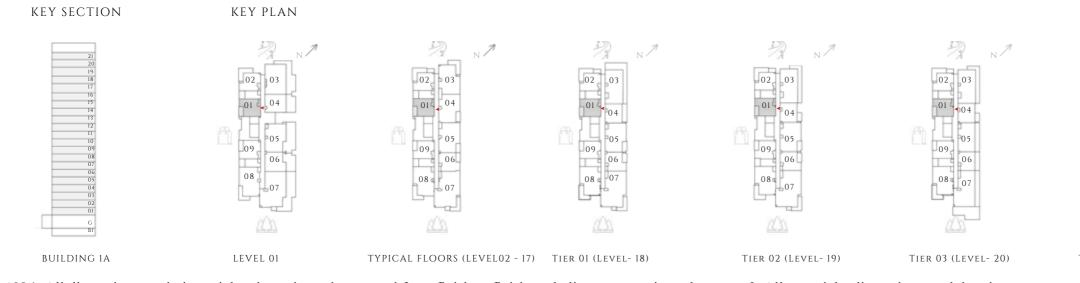
1 BEDROOM

TYPE 1 MIRROR | BUILDING 1A

UNITS 101, 201, 301, 401, 501, 601, 701, 801, 901, 1001, 1101, 1201, 1301, 1401, 1501, 1601, 1701, 1801, 1901, 2001, 2101

| SUITE AREA | 586.96 SQFT | 54.53 SQM |
|--------------|-------------|-----------|
| BALCONY AREA | 71.47 SQFT | 6.64 SQM |
| TOTAL AREA | 658.43 SQFT | 61.17 SQM |





FLOOR PLAN 1. All dimensions are in imperial and metric, and measured from finish to finish excluding construction tolerances. 2. All materials, dimensions, and drawings are approximate only. 3. Information is subject to change without notice, at developer's absolute discretion. 4. Actual area may vary from the stated area. 5. Drawings not to scale. 6. All images used are for illustrative purposes only and do not represent the actual size, features, specifications, fittings, and furnishings. 7. The developer reserves the right to make revisions / alterations, at it's absolute discretion, without any liability whatsoever.



TIER 04 (LEVEL- 21)





1 BEDROOM

TYPE 1 MIRROR | BUILDING 1A

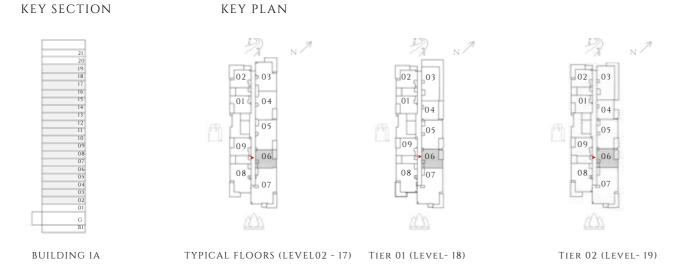
UNITS 1806

| SUITE AREA | 583.4 SQFT | 54.2 SQM |
|--------------|-------------|-----------|
| BALCONY AREA | 67.49 SQFT | 6.27 SQM |
| TOTAL AREA | 650.89 SQFT | 60.47 SQM |

UNITS 206, 306, 406, 506, 606, 706, 806, 906, 1006, 1106, 1206, 1306, 1406, 1506, 1606, 1706, 1906

| SUITE AREA | 583.4 SQFT | 54.2 SQM |
|--------------|-------------|-----------|
| BALCONY AREA | 68.14 SQFT | 6.33 SQM |
| TOTAL AREA | 651.54 SQFT | 60.53 SQM |











---- INTERIORS BY VIDA -----

1 BEDROOM

TYPE 1A | BUILDING 1A

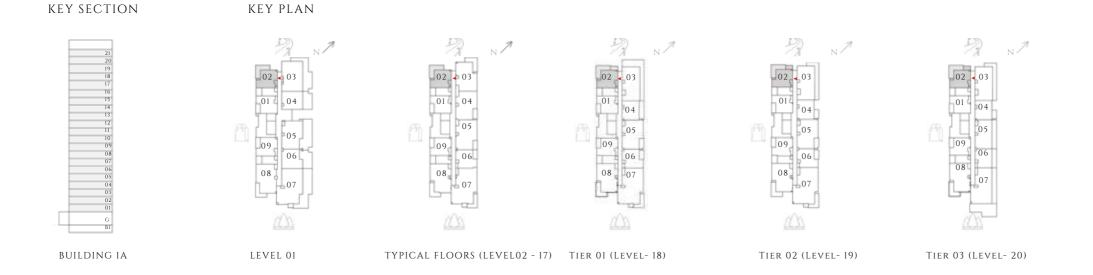
UNITS 202, 302, 402, 502, 602, 702, 802, 902, 1002, 1102, 1202, 1302, 1402, 1502, 1602, 1702, 1802

| SUITE AREA | 582 SQFT | 54.07 SQM |
|--------------|-------------|-----------|
| BALCONY AREA | 176.53 SQFT | 16.4 SQM |
| TOTAL AREA | 758.53 SQFT | 70.47 SQM |

UNITS 102, 1902, 2002, 2102

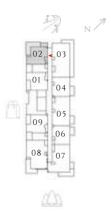
| SUITE AREA | 582.33 SQFT | 54.1 SQM |
|--------------|-------------|-----------|
| BALCONY AREA | 176.85 SQFT | 16.43 SQM |
| TOTAL AREA | 759.18 SQFT | 70.53 SQM |





FLOOR PLAN 1. All dimensions are in imperial and metric, and measured from finish to finish excluding construction tolerances. 2. All materials, dimensions, and drawings are approximate only. 3. Information is subject to change without notice, at developer's absolute discretion. 4. Actual area may vary from the stated area. 5. Drawings not to scale. 6. All images used are for illustrative purposes only and do not represent the actual size, features, specifications, fittings, and furnishings. 7. The developer reserves the right to make revisions / alterations, at it's absolute discretion, without any liability whatsoever.





TIER 04 (LEVEL- 21)





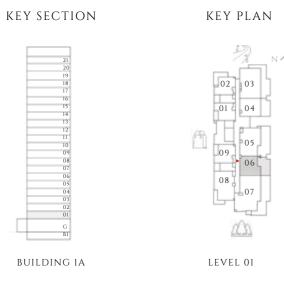
1 BEDROOM

TYPE 1.1 MIRROR| BUILDING 1A

UNITS 106

| SUITE AREA | 583.3 SQFT | 54.19 SQM |
|--------------|-------------|-----------|
| BALCONY AREA | 385.24 SQFT | 35.79 SQM |
| TOTAL AREA | 968.54 SQFT | 89.98 SQM |











---- INTERIORS BY VIDA -----

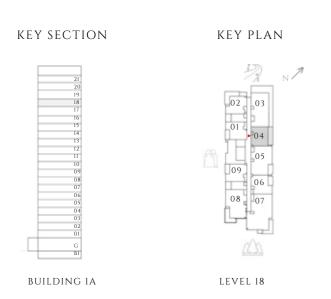
1 BEDROOM

TYPE 02 | BUILDING 1A

UNITS 1804

| SUITE AREA | 592.66 SQFT | 55.06 SQM |
|--------------|-------------|-----------|
| BALCONY AREA | 137.46 SQFT | 12.77 SQM |
| TOTAL AREA | 730.12 SQFT | 67.83 SQM |











---- INTERIORS BY VIDA -----

1 BEDROOM

TYPE 2.1 | BUILDING 1A

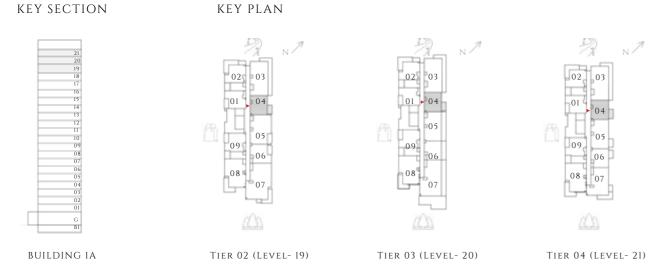
UNITS 1904

| SUITE AREA | 592.55 SQFT | 55.05 SQM |
|--------------|-------------|-----------|
| BALCONY AREA | 65.12 SQFT | 6.05 SQM |
| TOTAL AREA | 657.67 SQFT | 61.1 SQM |

UNITS 2004, 2104

| SUITE AREA | 592.98 SQFT | 55.09 SQM |
|--------------|-------------|-----------|
| BALCONY AREA | 56.83 SQFT | 5.28 SQM |
| TOTAL AREA | 649.82 SQFT | 60.37 SQM |











---- INTERIORS BY VIDA -----

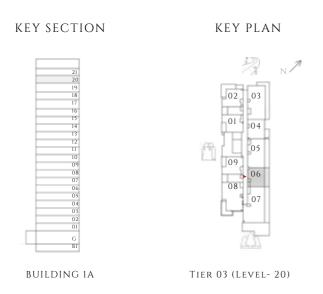
1 BEDROOM

TYPE 03 | BUILDING 1A

UNITS 2006

| SUITE AREA | 550.14 SQFT | 51.11 SQM |
|--------------|-------------|-----------|
| BALCONY AREA | 135.95 SQFT | 12.63 SQM |
| TOTAL AREA | 686.09 SQFT | 63.74 SQM |









— INTERIORS BY VIDA —

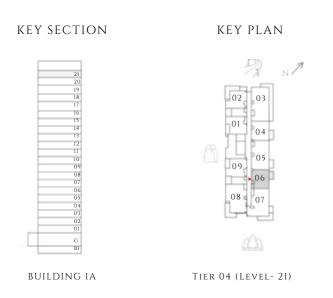
1 BEDROOM

TYPE 3.1 | BUILDING 1A

UNITS 2106

| SUITE AREA | 550.25 SQFT | 51.12 SQM |
|--------------|-------------|-----------|
| BALCONY AREA | 56.73 SQFT | 5.27 SQM |
| TOTAL AREA | 606.98 SQFT | 56.39 SQM |









---- INTERIORS BY VIDA -----

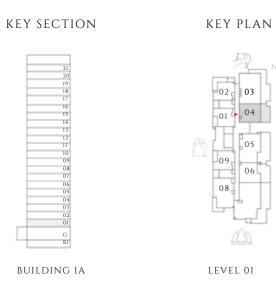
1 BEDROOM

TYPE 04 | BUILDING 1A

UNITS 104

| SUITE AREA | 558.54 SQFT | 51.89 SQM |
|--------------|-------------|-----------|
| BALCONY AREA | 377.38 SQFT | 35.06 SQM |
| TOTAL AREA | 935.92 SQFT | 86.95 SQM |











---- INTERIORS BY VIDA -----

2 BEDROOM

TYPE 1 | BUILDING 1A

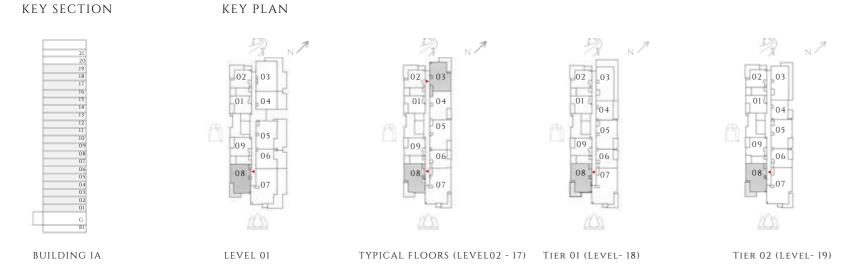
UNITS 108, 208, 308, 408, 508, 608, 708, 808, 908, 1008, 1108, 1208, 1308, 1408, 1508, 1608, 1708, 1808, 1908

| SUITE AREA | 960.79 SQFT | 89.26 SQM |
|--------------|--------------|------------|
| BALCONY AREA | 160.27 SQFT | 14.89 SQM |
| TOTAL AREA | 1121.06 SQFT | 104.15 SQM |

UNITS 203, 303, 403, 503, 603, 703, 803, 903, 1003, 1103, 1203, 1303, 1403, 1503, 1603, 1703

| SUITE AREA | 958.31 SQFT | 89.03 SQM |
|--------------|--------------|------------|
| BALCONY AREA | 171.47 SQFT | 15.93 SQM |
| TOTAL AREA | 1129.78 SQFT | 104.96 SQM |









— INTERIORS BY VIDA —

2 BEDROOM

TYPE 1 | BUILDING 1A

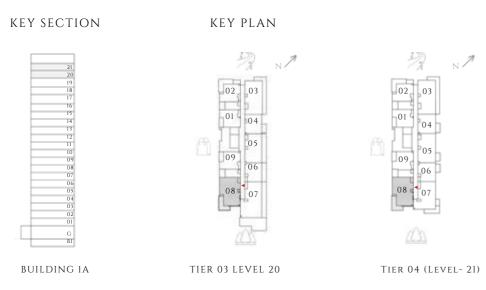
UNITS 2008

| SUITE AREA | 961.65 SQFT | 89.34 SQM |
|--------------|-------------|------------|
| BALCONY AREA | 161.35 SQFT | 14.99 SQM |
| TOTAL AREA | 1123 SQFT | 104.33 SQM |

UNITS 2108

| SUITE AREA | 961.76 SQFT | 89.35 SQM |
|--------------|--------------|------------|
| BALCONY AREA | 160.49 SQFT | 14.91 SQM |
| TOTAL AREA | 1122.25 SQFT | 104.26 SQM |









---- INTERIORS BY VIDA -----

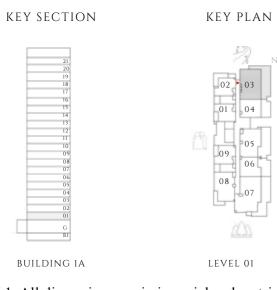
2 BEDROOM

TYPE 1.1 | BUILDING 1A

UNIT 103

| SUITE AREA | 960.14 SQFT | 89.2 SQM |
|--------------|--------------|------------|
| BALCONY AREA | 732.27 SQFT | 68.03 SQM |
| TOTAL AREA | 1692.41 SQFT | 157.23 SQM |









---- INTERIORS BY VIDA -----

2 BEDROOM

TYPE 1 A | BUILDING 1A

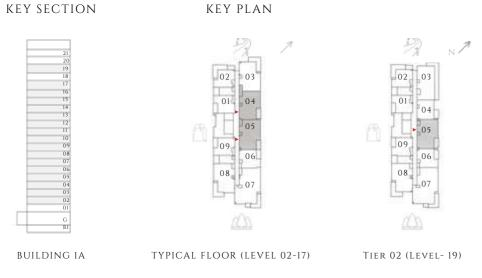
UNITS 204, 304, 404, 504, 604, 704, 804, 904, 1004, 1104, 1204, 1304, 1404, 1504, 1604, 1704

| SUITE AREA | 963.15 SQFT | 89.48 SQM |
|--------------|--------------|-----------|
| BALCONY AREA | 73.41 SQFT | 6.82 SQM |
| TOTAL AREA | 1036.56 SQFT | 96.3 SQM |

UNITS 205, 305, 405, 505, 605, 705, 805, 905, 1005, 1105, 1205, 1305, 1405, 1505, 1605, 1705, 1905

| SUITE AREA | 963.91 SQFT | 89.55 SQM |
|--------------|--------------|-----------|
| BALCONY AREA | 76.32 SQFT | 7.09 SQM |
| TOTAL AREA | 1040.22 SQFT | 96.64 SQM |









---- INTERIORS BY VIDA -----

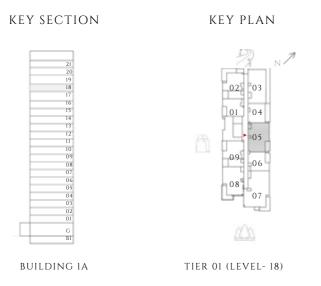
2 BEDROOM

TYPE 1 A | BUILDING 1A

UNITS 1805

| SUITE AREA | 963.59 SQFT | 89.52 SQM |
|--------------|--------------|-----------|
| BALCONY AREA | 78.15 SQFT | 7.26 SQM |
| TOTAL AREA | 1041.73 SQFT | 96.78 SQM |









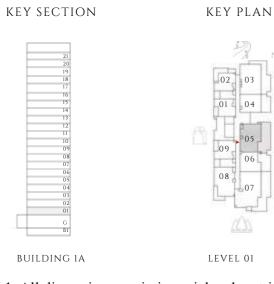
2 BEDROOM

TYPE 1A.1 | BUILDING 1A

UNITS 105

| SUITE AREA | 962.94 SQFT | 89.46 SQM |
|--------------|--------------|-----------|
| BALCONY AREA | 611.82 SQFT | 56.84 SQM |
| TOTAL AREA | 1574.76 SQFT | 146.3 SQM |









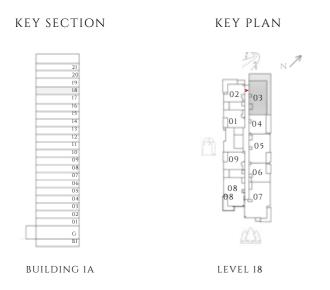
2 BEDROOM

TYPE 2 | BUILDING 1A

UNIT 1803

| SUITE AREA | 977.04 SQFT | 90.77 SQM |
|--------------|--------------|------------|
| BALCONY AREA | 527.65 SQFT | 49.02 SQM |
| TOTAL AREA | 1504.69 SQFT | 139.79 SQM |









— INTERIORS BY VIDA —

2 BEDROOM

TYPE 2.1 | BUILDING 1A

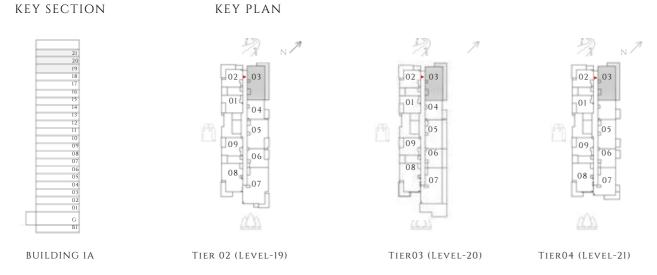
UNITS 1903

| SUITE AREA | 978.12 SQFT | 90.87 SQM |
|--------------|--------------|------------|
| BALCONY AREA | 330.02 SQFT | 30.66 SQM |
| TOTAL AREA | 1308.14 SQFT | 121.53 SQM |

UNITS 2003, 2103

| SUITE AREA | 977.47 SQFT | 90.81 SQM |
|--------------|-------------|------------|
| BALCONY AREA | 330.13 SQFT | 30.67 SQM |
| TOTAL AREA | 1307.6 SQFT | 121.48 SQM |









---- INTERIORS BY VIDA -----

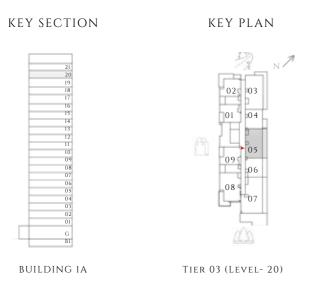
2 BEDROOM

TYPE 3 | BUILDING 1A

UNITS 2005

| SUITE AREA | 866.06 SQFT | 80.46 SQM |
|--------------|--------------|------------|
| BALCONY AREA | 223.46 SQFT | 20.76 SQM |
| TOTAL AREA | 1089.52 SQFT | 101.22 SQM |









---- INTERIORS BY VIDA -----

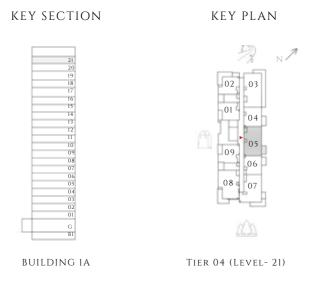
2 BEDROOM

TYPE 3.1 | BUILDING 1A

UNIT 2105

| SUITE AREA | 866.17 SQFT | 80.47 SQM |
|--------------|-------------|-----------|
| BALCONY AREA | 56.83 SQFT | 5.28 SQM |
| TOTAL AREA | 923.01 SQFT | 85.75 SQM |









---- INTERIORS BY VIDA -----

2 BEDROOM

TYPE 4 | BUILDING 1A

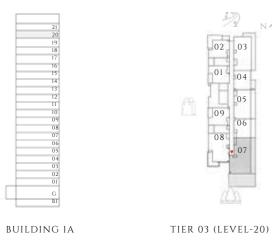
UNITS 2007

| SUITE AREA | 923.33 SQFT | 85.78 SQM |
|--------------|-------------|------------|
| BALCONY AREA | 794.27 SQFT | 73.79 SQM |
| TOTAL AREA | 1717.6 SQFT | 159.57 SQM |





KEY PLAN







2 BEDROOM

TYPE 4.1 | BUILDING 1A

UNIT 2107

| SUITE AREA | 922.36 SQFT | 85.69 SQM |
|--------------|--------------|-----------|
| BALCONY AREA | 134.33 SQFT | 12.48 SQM |
| TOTAL AREA | 1056.69 SQFT | 98.17 SQM |



KEY SECTION KEY PLAN 02 01 04 BUILDING IA TIER 04 (LEVEL- 21)







---- INTERIORS BY VIDA -----

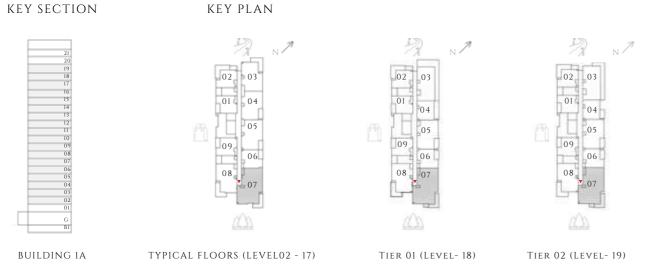
3 BEDROOM

TYPE 1 | BUILDING 1A

UNITS 207, 307, 407, 507, 607, 707, 807, 907, 1007, 1107, 1207, 1307, 1407, 1507, 1607, 1707, 1807, 1907

| SUITE AREA | 1368.74 SQFT | 127.16 SQM |
|--------------|--------------|------------|
| BALCONY AREA | 154.68 SQFT | 14.37 SQM |
| TOTAL AREA | 1523.42 SQFT | 141.53 SQM |









---- INTERIORS BY VIDA -----

3 BEDROOM

TYPE 1.1 | BUILDING 1A

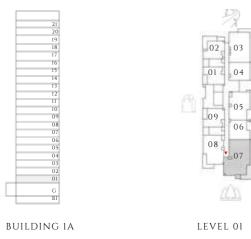
UNIT 107

| SUITE AREA | 1368.74 SQFT | 127.16 SQM |
|--------------|--------------|-------------|
| BALCONY AREA | 760.79 SQFT | 70.68 SQM |
| TOTAL AREA | 2129.53 SQFT | 197.84 SQFT |





KEY PLAN





PARKLANE

DUBAI HILLS ESTATE

- INTERIORS BY VIDA -----

FLOOR PLAN - BUILDING 2A

EMAAR





— INTERIORS BY VIDA ——

1 BEDROOM

TYPE 1 | BUILDING 02A

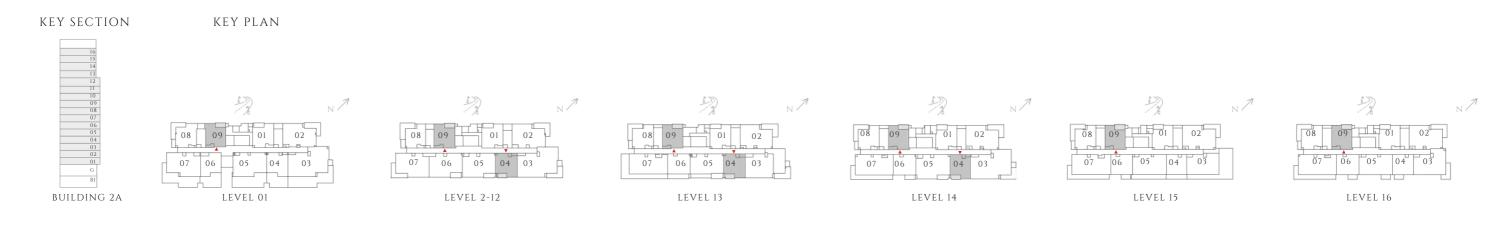
UNITS 109, 209, 309, 409, 509, 609, 709, 809, 909, 1009, 1109, 1209, 1309, 1409, 1509, 1609

| SUITE AREA | 587.06 SQFT | 54.54 SQM |
|--------------|-------------|-----------|
| BALCONY AREA | 71.47 SQFT | 6.64 SQM |
| TOTAL AREA | 658.54 SQFT | 61.18 SQM |

UNITS 204, 304, 404, 504, 604, 704, 804, 904, 1004, 1104, 1204, 1304, 1404

| SUITE AREA | 583.51 SQFT | 54.21 SQM |
|--------------|-------------|-----------|
| BALCONY AREA | 67.49 SQFT | 6.27 SQM |
| TOTAL AREA | 651 SQFT | 60.48 SQM |





FLOOR PLAN 1. All dimensions are in imperial and metric, and measured from finish to finish excluding construction tolerances. 2. All materials, dimensions, and drawings are approximate only. 3. Information is subject to change without notice, at developer's absolute discretion. 4. Actual area may vary from the stated area. 5. Drawings not to scale. 6. All images used are for illustrative purposes only and do not represent the actual size, features, specifications, fittings, and furnishings. 7. The developer reserves the right to make revisions / alterations, at it's absolute discretion, without any liability whatsoever.







— INTERIORS BY VIDA ——

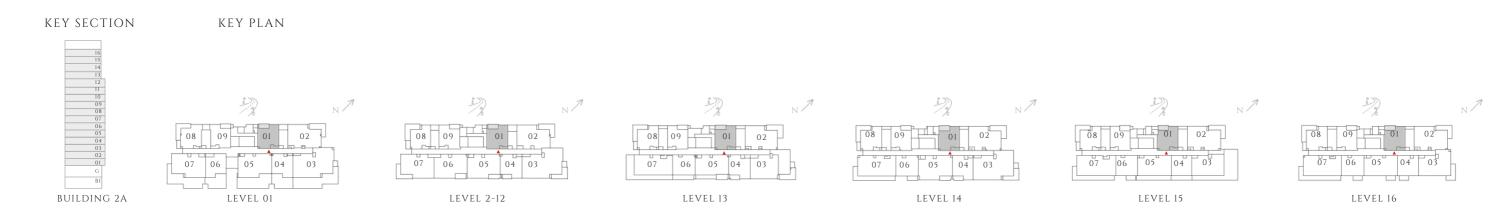
1 BEDROOM

TYPE 1 MIRROR | BUILDING 02A

UNITS 101, 201, 301, 401, 501, 601, 701, 801, 901, 1001, 1101, 1201, 1301, 1401, 1501, 1601

| SUITE AREA | 585.13 SQFT | 54.36 SQM |
|--------------|-------------|-----------|
| BALCONY AREA | 71.58 SQFT | 6.65 SQM |
| TOTAL AREA | 656.71 SQFT | 61.01 SQM |





FLOOR PLAN 1. All dimensions are in imperial and metric, and measured from finish to finish excluding construction tolerances. 2. All materials, dimensions, and drawings are approximate only. 3. Information is subject to change without notice, at developer's absolute discretion. 4. Actual area may vary from the stated area. 5. Drawings not to scale. 6. All images used are for illustrative purposes only and do not represent the actual size, features, specifications, fittings, and furnishings. 7. The developer reserves the right to make revisions / alterations, at it's absolute discretion, without any liability whatsoever.





------ INTERIORS BY VIDA ------

1 BEDROOM

TYPE 1.1 | BUILDING 02A

UNITS 104

| SUITE AREA | 583.51 SQFT | 54.21 SQM |
|--------------|-------------|-----------|
| BALCONY AREA | 366.94 SQFT | 34.09 SQM |
| TOTAL AREA | 950.45 SQFT | 88.3 SQM |



KEYSECTION









— INTERIORS BY VIDA ——

1 BEDROOM

TYPE 1A MIRROR | BUILDING 02A

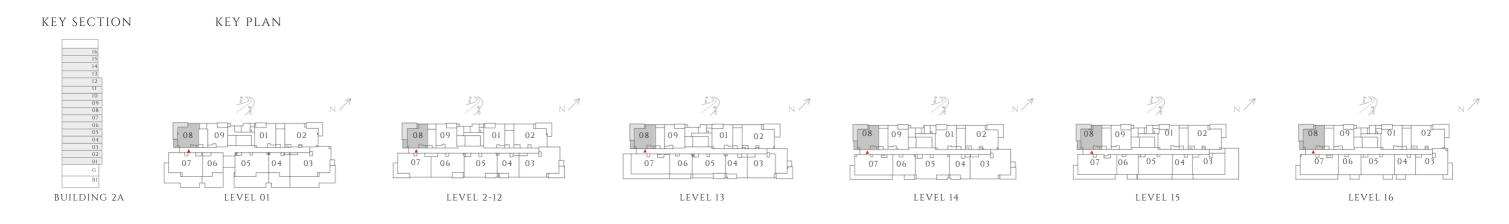
UNITS 108, 1408, 1508, 1608

| SUITE AREA | 582.33 SQFT | 54.1 SQM |
|--------------|-------------|-----------|
| BALCONY AREA | 176.74 SQFT | 16.42 SQM |
| TOTAL AREA | 759.07 SQFT | 70.52 SQM |

UNITS 208, 308, 408, 508, 608, 708, 808, 908, 1008, 1108, 1208, 1308

| SUITE AREA | 582.11 SQFT | 54.08 SQM |
|--------------|-------------|-----------|
| BALCONY AREA | 176.64 SQFT | 16.41 SQM |
| TOTAL AREA | 758.75 SQFT | 70.49 SQM |





FLOOR PLAN 1. All dimensions are in imperial and metric, and measured from finish to finish excluding construction tolerances. 2. All materials, dimensions, and drawings are approximate only. 3. Information is subject to change without notice, at developer's absolute discretion. 4. Actual area may vary from the stated area. 5. Drawings not to scale. 6. All images used are for illustrative purposes only and do not represent the actual size, features, specifications, fittings, and furnishings. 7. The developer reserves the right to make revisions / alterations, at it's absolute discretion, without any liability whatsoever.







INTERIORS BY VIDA

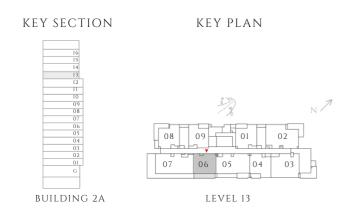
1 BEDROOM

TYPE 02 MIRROR | BUILDING 02A

UNITS 1306

| SUITE AREA | 592.66 SQFT | 55.06 SQM |
|--------------|-------------|-----------|
| BALCONY AREA | 137.46 SQFT | 12.77 SQM |
| TOTAL AREA | 730.12 SQFT | 67.83 SQM |











INTERIORS BY VIDA

1 BEDROOM

TYPE 2.1 MIRROR | BUILDING 02A

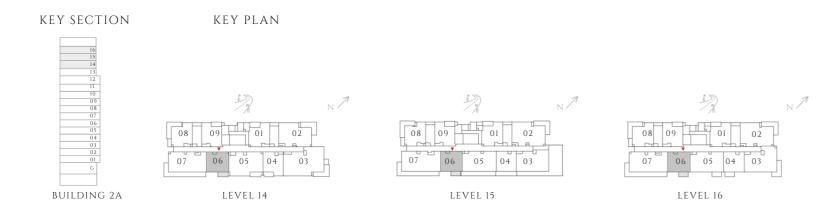
UNITS 1406

| SUITE AREA | 592.55 SQFT | 55.05 SQM |
|--------------|-------------|-----------|
| BALCONY AREA | 65.12 SQFT | 6.05 SQM |
| TOTAL AREA | 657.67 SQFT | 61.1 SQM |

UNITS 1506, 1606

| SUITE AREA | 592.98 SQFT | 55.09 SQM |
|--------------|-------------|-----------|
| BALCONY AREA | 56.83 SQFT | 5.28 SQM |
| TOTAL AREA | 649.82 SQFT | 60.37 SQM |









------ INTERIORS BY VIDA -------

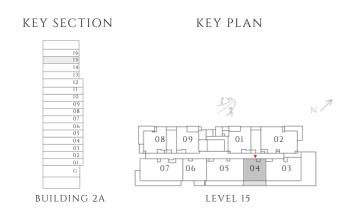
1 BEDROOM

TYPE 03 MIRROR | BUILDING 02A

UNITS 1504

| SUITE AREA | 550.14 SQFT | 51.11 SQM |
|--------------|-------------|-----------|
| BALCONY AREA | 135.95 SQFT | 12.63 SQM |
| TOTAL AREA | 686.09 SQFT | 63.74 SQM |











------ INTERIORS BY VIDA ------

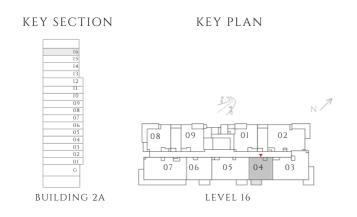
1 BEDROOM

TYPE 3.1 MIRROR | BUILDING 02A

UNITS 1604

| SUITE AREA | 550.25 SQFT | 51.12 SQM |
|--------------|-------------|-----------|
| BALCONY AREA | 56.73 SQFT | 5.27 SQM |
| TOTAL AREA | 606.98 SQFT | 56.39 SQM |











------ INTERIORS BY VIDA ------

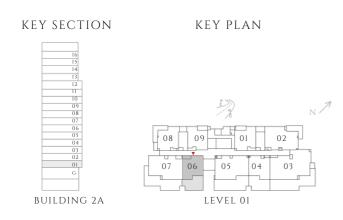
1 BEDROOM

TYPE 04 MIRROR | BUILDING 02A

UNITS 106

| SUITE AREA | 559.08 SQFT | 51.94 SQM |
|--------------|-------------|-----------|
| BALCONY AREA | 356.61 SQFT | 33.13 SQM |
| TOTAL AREA | 915.69 SQFT | 85.07 SQM |









2 BEDROOM

TYPE 1 MIRROR | BUILDING 02A

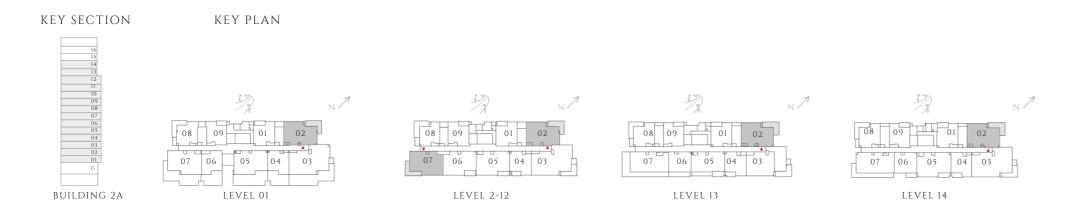
UNITS 102, 202, 302, 402. 502, 602, 702, 802, 902, 1002, 1102, 1202, 1302, 1402

| SUITE AREA | 960.79 SQFT | 89.26 SQM |
|--------------|--------------|------------|
| BALCONY AREA | 160.27 SQFT | 14.89 SQM |
| TOTAL AREA | 1121.06 SQFT | 104.15 SQM |

UNITS 207, 307, 407, 507, 607, 707, 807, 907, 1007, 1107, 1207

| | SUITE AREA | 958.42 SQFT | 89.04 SQM |
|---|--------------|-------------|------------|
| - | BALCONY AREA | 171.58 SQFT | 15.94 SQM |
| - | TOTAL AREA | 1130 SQFT | 104.98 SQM |





FLOOR PLAN 1. All dimensions are in imperial and metric, and measured from finish to finish excluding construction tolerances. 2. All materials, dimensions, and drawings are approximate only. 3. Information is subject to change without notice, at developer's absolute discretion. 4. Actual area may vary from the stated area. 5. Drawings not to scale. 6. All images used are for illustrative purposes only and do not represent the actual size, features, specifications, fittings, and furnishings. 7. The developer reserves the right to make revisions / alterations, at it's absolute discretion, without any liability whatsoever.





INTERIORS BY VIDA ------

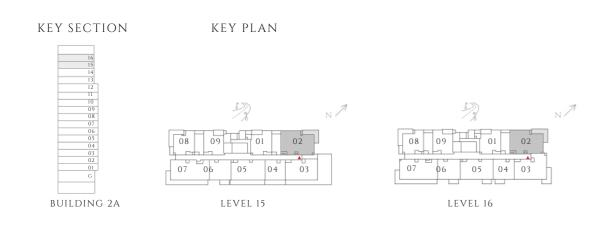
2 BEDROOM

TYPE 1 MIRROR | BUILDING 02A

UNITS 1502, 1602

| SUITE AREA | 961.76 SQFT | 89.35 SQM |
|--------------|--------------|------------|
| BALCONY AREA | 161.35 SQFT | 14.99 SQM |
| TOTAL AREA | 1123.11 SQFT | 104.34 SQM |









------ INTERIORS BY VIDA -------

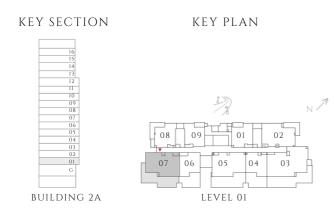
2 BEDROOM

2BHK TYPE 1.1 MIRROR | BUILDING 02A

UNIT 107

| SUITE AREA | 957.67 SQFT | 88.97 SQM |
|--------------|-------------|------------|
| BALCONY AREA | 709.23 SQFT | 65.89 SQM |
| TOTAL AREA | 1666.9 SQFT | 154.86 SQM |









----- INTERIORS BY VIDA ------

2 BEDROOM

TYPE 1 A MIRROR | BUILDING 02A

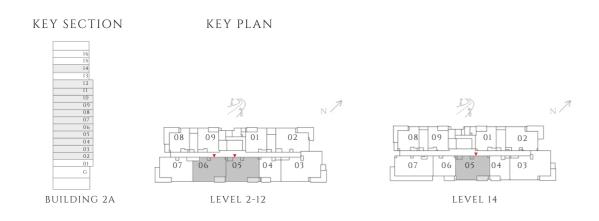
UNITS 205, 305, 405, 505, 605, 705, 805, 905, 1005, 1105, 1205, 1405

| SUITE AREA | 963.59 SQFT | 89.52 SQM |
|--------------|--------------|-----------|
| BALCONY AREA | 76.85 SQFT | 7.14 SQM |
| TOTAL AREA | 1040.44 SQFT | 96.66 SQM |

UNITS 206,306, 406, 506, 606, 706, 806, 906, 1006, 1106, 1206

| | SUITE AREA | 963.26 SQFT | 89.49 SQM |
|---|--------------|--------------|-----------|
| - | BALCONY AREA | 73.41 SQFT | 6.82 SQM |
| - | TOTAL AREA | 1036.67 SQFT | 96.31 SQM |









------ INTERIORS BY VIDA -------

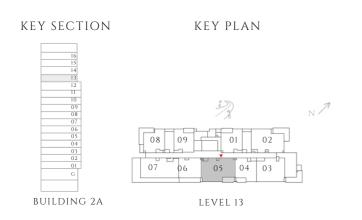
2 BEDROOM

TYPE 1 A MIRROR | BUILDING 02A

UNITS 1305

| SUITE AREA | 963.37 SQFT | 89.5 SQM |
|--------------|--------------|-----------|
| BALCONY AREA | 78.15 SQFT | 7.26 SQM |
| TOTAL AREA | 1041.52 SQFT | 96.76 SQM |









INTERIORS BY VIDA ------

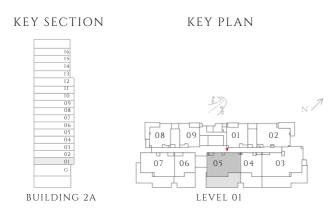
2 BEDROOM

TYPE 1 A.1 MIRROR | BUILDING 02A

UNITS 105

| SUITE AREA | 963.26 SQFT | 89.49 SOM |
|--------------|--------------|------------|
| BALCONY AREA | 583.3 SQFT | 54.19 SQM |
| TOTAL AREA | 1546.56 SQFT | 143.68 SQM |









----- INTERIORS BY VIDA ------

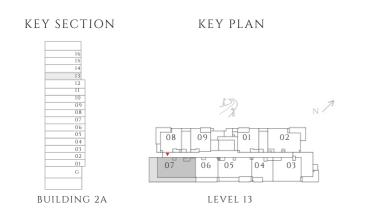
2 BEDROOM

TYPE 2 MIRROR | BUILDING 02A

UNIT 1307

| SUITE AREA | 977.26 SQFT | 90.79 SQM |
|--------------|-------------|------------|
| BALCONY AREA | 527.65 SQFT | 49.02 SQM |
| TOTAL AREA | 1504.9 SQFT | 139.81 SQM |









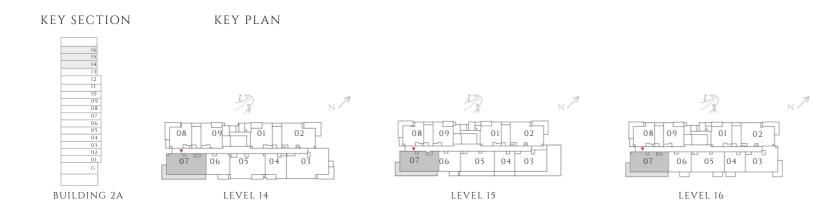
2 BEDROOM

TYPE 2.1 MIRROR | BUILDING 02A

UNITS 1407, 1507, 1607

| SUITE AREA | 977.58 SQFT | 90.82 SQM |
|--------------|-------------|------------|
| BALCONY AREA | 330.02 SQFT | 30.66 SQM |
| TOTAL AREA | 1307.6 SQFT | 121.48 SQM |





FLOOR PLAN 1. All dimensions are in imperial and metric, and measured from finish to finish excluding construction tolerances. 2. All materials, dimensions, and drawings are approximate only. 3. Information is subject to change without notice, at developer's absolute discretion. 4. Actual area may vary from the stated area. 5. Drawings not to scale. 6. All images used are for illustrative purposes only and do not represent the actual size, features, specifications, fittings, and furnishings. 7. The developer reserves the right to make revisions / alterations, at it's absolute discretion, without any liability whatsoever.





------ INTERIORS BY VIDA ------

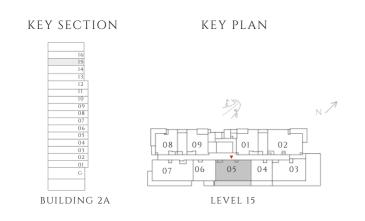
2 BEDROOM

TYPE 3 MIRROR | BUILDING 02A

UNITS 1505

| SUITE AREA | 866.06 SQFT | 80.46 SQM |
|--------------|--------------|------------|
| BALCONY AREA | 223.46 SQFT | 20.76 SQM |
| TOTAL AREA | 1089.52 SQFT | 101.22 SQM |





| | **** |
|------------------------|------|
| BEDROOM 3.55MX3.02M | |
| 7 | |
| BATH MX2.35 M | |
| \geq | |





INTERIORS BY VIDA

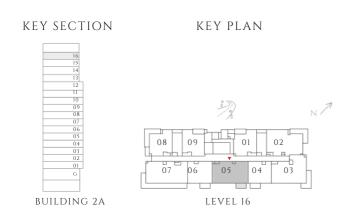
2 BEDROOM

TYPE 3.1 MIRROR | BUILDING 02A

UNIT 1605

| SUITE AREA | 866.17 SQFT | 80.47 SQM |
|--------------|-------------|-----------|
| BALCONY AREA | 56.83 SQFT | 5.28 SQM |
| TOTAL AREA | 923.01 SQFT | 85.75 SQM |









INTERIORS BY VIDA -----

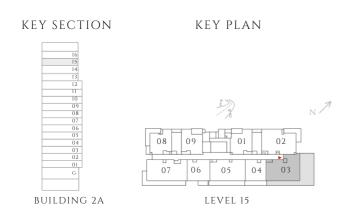
2 BEDROOM

TYPE 4 MIRROR | BUILDING 02A

UNITS 1503

| SUITE AREA | 923.33 SQFT | 85.78 SQM |
|--------------|-------------|------------|
| BALCONY AREA | 794.27 SQFT | 73.79 SQM |
| TOTAL AREA | 1717.6 SQFT | 159.57 SQM |









INTERIORS BY VIDA ------

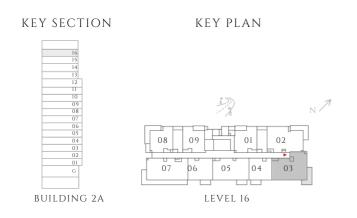
2 BEDROOM

TYPE 4.1 MIRROR | BUILDING 02A

UNIT 1603

| SUITE AREA | 922.36 SQFT | 85.69 SQM |
|--------------|--------------|-----------|
| BALCONY AREA | 134.33 SQFT | 12.48 SQM |
| TOTAL AREA | 1056.69 SQFT | 98.17 SQM |









— INTERIORS BY VIDA ——

3 BEDROOM

TYPE 1 MIRROR | BUILDING 02A

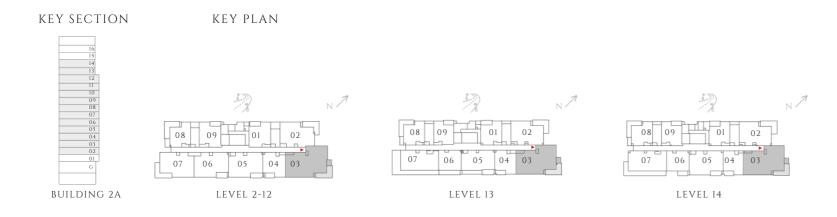
UNIT 203, 303, 403, 503, 603, 703, 803, 903, 1003, 1103, 1403

| SUITE AREA | 1368.74 SQFT | 127.16 SQM |
|--------------|--------------|------------|
| BALCONY AREA | 154.79 SQFT | 14.38 SQM |
| TOTAL AREA | 1523.52 SQFT | 141.54 SQM |

UNITS 1203, 1303

| SUITE AREA | 1368.85 SQFT | 127.17 SQM |
|--------------|--------------|------------|
| BALCONY AREA | 155.22 SQFT | 14.42 SQM |
| TOTAL AREA | 1524.06 SQFT | 141.59 SQM |





FLOOR PLAN 1. All dimensions are in imperial and metric, and measured from finish to finish excluding construction tolerances. 2. All materials, dimensions, and drawings are approximate only. 3. Information is subject to change without notice, at developer's absolute discretion. 4. Actual area may vary from the stated area. 5. Drawings not to scale. 6. All images used are for illustrative purposes only and do not represent the actual size, features, specifications, fittings, and furnishings. 7. The developer reserves the right to make revisions / alterations, at it's absolute discretion, without any liability whatsoever.





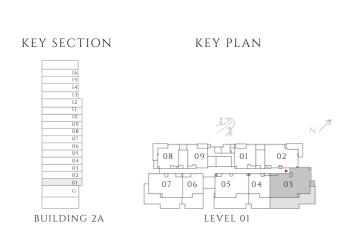
3 BEDROOM

TYPE 1.1 MIRROR | BUILDING 02A

UNIT 103

| SUITE AREA | 1368.74 SQFT | 127.16 SQM |
|--------------|--------------|------------|
| BALCONY AREA | 712.25 SQFT | 66.17 SQM |
| TOTAL AREA | 2080.99 SQFT | 193.33 SQM |





FLOOR PLAN 1. All dimensions are in imperial and metric, and measured from finish to finish excluding construction tolerances. 2. All materials, dimensions, and drawings are approximate only. 3. Information is subject to change without notice, at developer's absolute discretion. 4. Actual area may vary from the stated area. 5. Drawings not to scale. 6. All images used are for illustrative purposes only and do not represent the actual size, features, specifications, fittings, and furnishings. 7. The developer reserves the right to make revisions / alterations, at it's absolute discretion, without any liability whatsoever.



PARKLANE

DUBAI HILLS ESTATE

----- INTERIORS BY VIDA ------

BUILDING 2A

PARKLANE

DUBAI HILLS ESTATE

- INTERIORS BY VIDA -----

FLOOR PLAN - BUILDING 1B

EMAAR





— INTERIORS BY VIDA ——

1 BEDROOM

TYPE 1 | BUILDING 1B

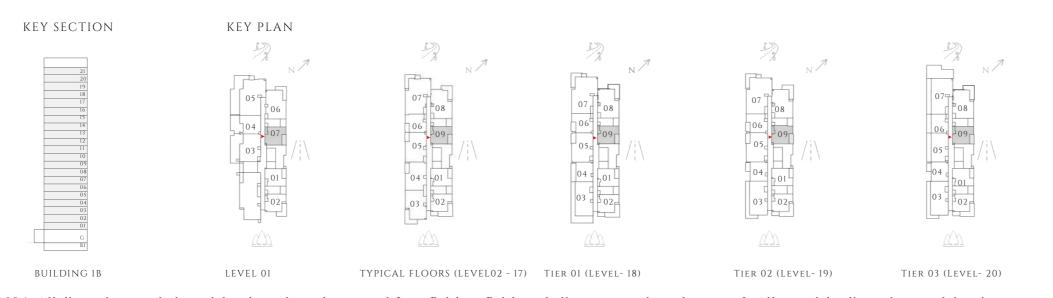
UNITS 209, 309, 409, 509, 609, 709, 809, 909, 1009, 1109, 1209, 1309, 1409, 1509, 1609, 1709, 1809, 1909, 2009, 2109

| SUITE AREA | 585.02 SQFT | 54.35 SQM |
|--------------|-------------|-----------|
| BALCONY AREA | 71.8 SQFT | 6.67 SQM |
| TOTAL AREA | 656.81 SQFT | 61.02 SQM |

UNITS 107


| SUITE AREA | 585.56 SQFT | 54.4 SQM |
|--------------|-------------|-----------|
| BALCONY AREA | 71.9 SQFT | 6.68 SQM |
| TOTAL AREA | 657.46 SQFT | 61.08 SQM |





FLOOR PLAN 1. All dimensions are in imperial and metric, and measured from finish to finish excluding construction tolerances. 2. All materials, dimensions, and drawings are approximate only. 3. Information is subject to change without notice, at developer's absolute discretion. 4. Actual area may vary from the stated area. 5. Drawings not to scale. 6. All images used are for illustrative purposes only and do not represent the actual size, features, specifications, fittings, and furnishings. 7. The developer reserves the right to make revisions / alterations, at it's absolute discretion, without any liability whatsoever.





TIER 04 (LEVEL- 21)





— INTERIORS BY VIDA ——

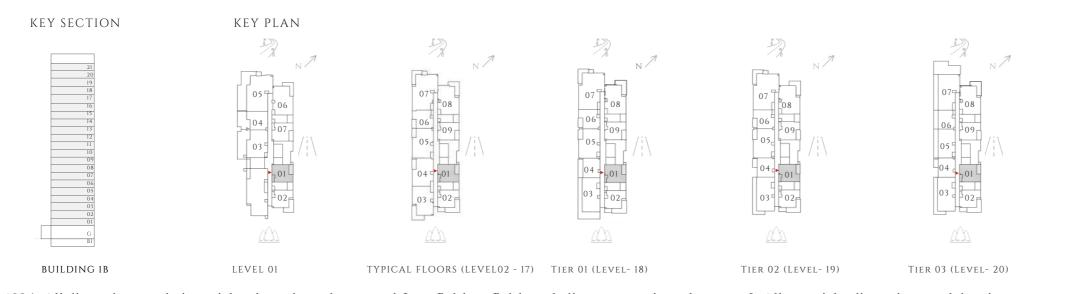
1 BEDROOM

TYPE 1 MIRROR | BUILDING 1B

UNITS 101, 201, 301, 401, 501, 601, 701, 801, 901, 1001, 1101, 1201, 1301, 1401, 1501, 1601, 1701, 1801, 1901,2001, 2101

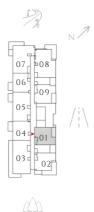
| SUITE AREA | 586.96 SQFT | 54.53 SQM |
|--------------|-------------|-----------|
| BALCONY AREA | 71.47 SQFT | 6.64 SQM |
| TOTAL AREA | 658.43 SQFT | 61.17 SQM |





FLOOR PLAN 1. All dimensions are in imperial and metric, and measured from finish to finish excluding construction tolerances. 2. All materials, dimensions, and drawings are approximate only. 3. Information is subject to change without notice, at developer's absolute discretion. 4. Actual area may vary from the stated area. 5. Drawings not to scale. 6. All images used are for illustrative purposes only and do not represent the actual size, features, specifications, fittings, and furnishings. 7. The developer reserves the right to make revisions / alterations, at it's absolute discretion, without any liability whatsoever.





TIER 04 (LEVEL- 21)





------ INTERIORS BY VIDA -------

1 BEDROOM

TYPE 1 MIRROR | BUILDING 1B

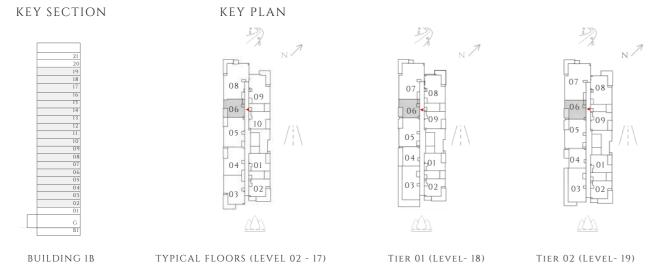
UNITS 1806

| SUITE AREA | 583.4 SQFT | 54.2 SQM |
|--------------|-------------|-----------|
| BALCONY AREA | 67.49 SQFT | 6.27 SQM |
| TOTAL AREA | 650.89 SQFT | 60.47 SQM |

UNITS 206, 306, 406, 506, 606, 706, 806, 906, 1006, 1106, 1206, 1306, 1406, 1506, 1606, 1706, 1906

| SUITE AREA | 583.4 SQFT | 54.2 SQM |
|--------------|-------------|-----------|
| BALCONY AREA | 68.14 SQFT | 6.33 SQM |
| TOTAL AREA | 651.54 SQFT | 60.53 SQM |











INTERIORS BY VIDA

1 BEDROOM

TYPE 1A | BUILDING 1B

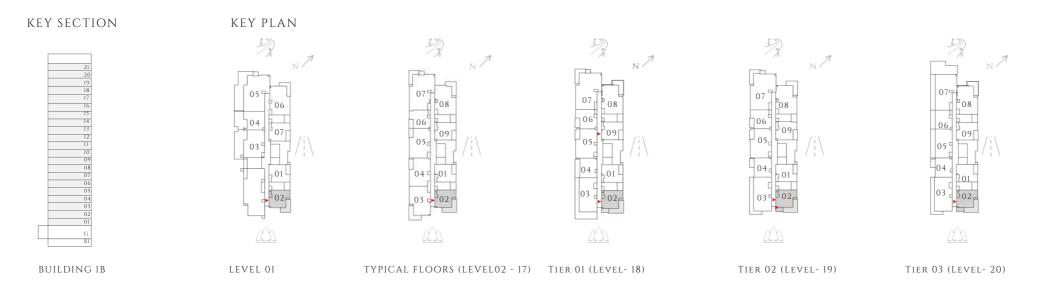
UNITS 202, 302, 402, 502, 602, 702, 802, 902, 1002, 1102, 1202, 1302, 1402, 1502, 1602, 1802

| SUITE AREA | 582 SQFT | 54.07 SQM |
|--------------|-------------|-----------|
| BALCONY AREA | 176.53 SQFT | 16.4 SQM |
| TOTAL AREA | 758.53 SQFT | 70.47 SQM |

UNITS 102, 1702, 1902, 2002, 2102

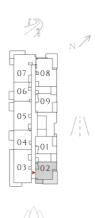
| SUITE AREA | 582.44 SQFT | 54.11 SQM |
|--------------|-------------|-----------|
| BALCONY AREA | 176.64 SQFT | 16.41 SQM |
| TOTAL AREA | 759.07 SQFT | 70.52 SQM |





FLOOR PLAN 1. All dimensions are in imperial and metric, and measured from finish to finish excluding construction tolerances. 2. All materials, dimensions, and drawings are approximate only. 3. Information is subject to change without notice, at developer's absolute discretion. 4. Actual area may vary from the stated area. 5. Drawings not to scale. 6. All images used are for illustrative purposes only and do not represent the actual size, features, specifications, fittings, and furnishings. 7. The developer reserves the right to make revisions / alterations, at it's absolute discretion, without any liability whatsoever.





TIER 04 (LEVEL- 21)





----- INTERIORS BY VIDA ------

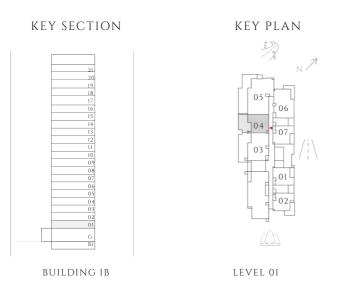
1 BEDROOM

TYPE 1.1 MIRROR| BUILDING 1B

UNITS 104

| SUITE AREA | 583.3 SQFT | 54.19 SQM |
|--------------|-------------|-----------|
| BALCONY AREA | 382.01 SQFT | 35.49 SQM |
| TOTAL AREA | 965.31 SQFT | 89.68 SQM |









------ INTERIORS BY VIDA ------

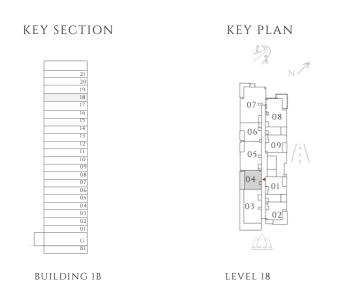
1 BEDROOM

TYPE 02 | BUILDING 1B

UNITS 1804

| SUITE AREA | 592.66 SQFT | 55.06 SQM |
|--------------|-------------|-----------|
| BALCONY AREA | 137.46 SQFT | 12.77 SQM |
| TOTAL AREA | 730.12 SQFT | 67.83 SQM |











----- INTERIORS BY VIDA ------

1 BEDROOM

TYPE 2.1 | BUILDING 1B

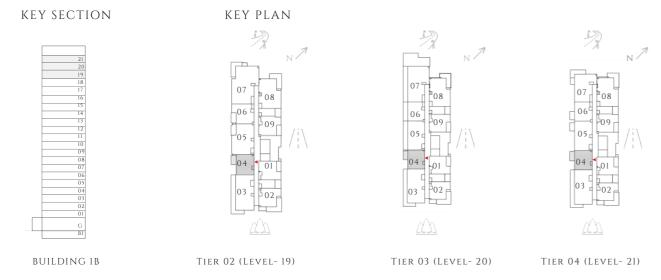
UNITS 1904

| SUITE AREA | 592.55 SQFT | 55.05 SQM |
|--------------|-------------|-----------|
| BALCONY AREA | 65.12 SQFT | 6.05 SQM |
| TOTAL AREA | 657.67 SQFT | 61.1 SQM |

UNITS 2004, 2104

| SUITE AREA | 593.09 SQFT | 55.1 SQM |
|--------------|-------------|-----------|
| BALCONY AREA | 56.83 SQFT | 5.28 SQM |
| TOTAL AREA | 649.92 SQFT | 60.38 SQM |











DOBAI IIIEES ESTATE

------ INTERIORS BY VIDA -------

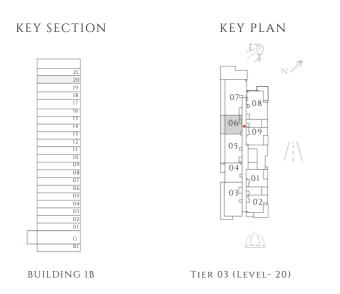
1 BEDROOM

TYPE 03 | BUILDING 1A

units 2006

| SUITE AREA | 550.14 SQFT | 51.11 SQM |
|--------------|-------------|-----------|
| BALCONY AREA | 135.95 SQFT | 12.63 SQM |
| TOTAL AREA | 686.09 SQFT | 63.74 SQM |









INTERIORS BY VIDA

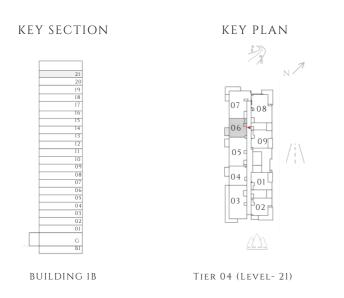
1 BEDROOM

TYPE 3.1 | BUILDING 1B

UNITS 2106

| SUITE AREA | 550.25 SQFT | 51.12 SQM |
|--------------|-------------|-----------|
| BALCONY AREA | 56.73 SQFT | 5.27 SQM |
| TOTAL AREA | 606.98 SQFT | 56.39 SQM |









2 BEDROOM

TYPE 1 | BUILDING 1B

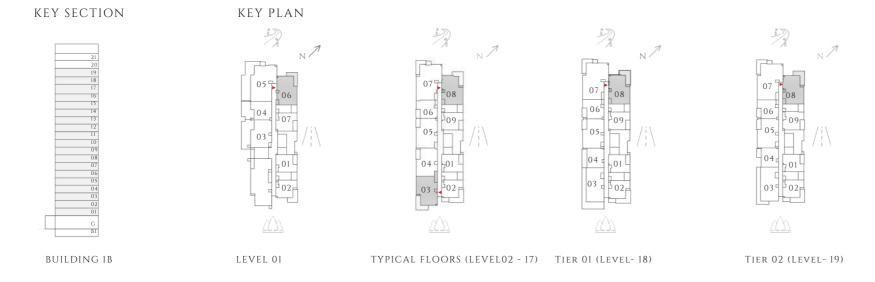
UNITS 106, 208, 308, 408, 508, 608, 708, 808, 908, 1008, 1108, 1208, 1308, 1408, 1508, 1608, 1708, 1808, 1908

| SUITE AREA | 960.79 SQFT | 89.26 SQM |
|--------------|--------------|------------|
| BALCONY AREA | 160.27 SQFT | 14.89 SQM |
| TOTAL AREA | 1121.06 SQFT | 104.15 SQM |

UNITS 203, 303, 403, 503, 603, 703, 803, 903, 1003, 1103, 1203, 1303, 1403, 1503, 1603, 1703

| SUITE AREA | 958.74 SQFT | 89.07 SQM |
|--------------|--------------|------------|
| BALCONY AREA | 171.15 SQFT | 15.9 SQM |
| TOTAL AREA | 1129.89 SQFT | 104.97 SQM |





FLOOR PLAN 1. All dimensions are in imperial and metric, and measured from finish to finish excluding construction tolerances. 2. All materials, dimensions, and drawings are approximate only. 3. Information is subject to change without notice, at developer's absolute discretion. 4. Actual area may vary from the stated area. 5. Drawings not to scale. 6. All images used are for illustrative purposes only and do not represent the actual size, features, specifications, fittings, and furnishings. 7. The developer reserves the right to make revisions / alterations, at it's absolute discretion, without any liability whatsoever.





INTERIORS BY VIDA -----

2 BEDROOM

TYPE 1 | BUILDING 1B

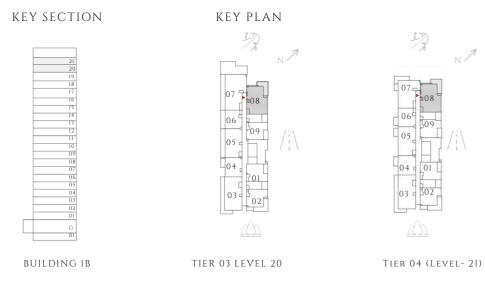
UNITS 2008

| SUITE AREA | 961.76 SQFT | 89.35 SQM |
|--------------|--------------|------------|
| BALCONY AREA | 161.35 SQFT | 14.99 SQM |
| TOTAL AREA | 1123.11 SQFT | 104.34 SQM |

UNITS 2108

| SUITE AREA | 961.76 SQFT | 89.35 SQM |
|--------------|--------------|------------|
| BALCONY AREA | 160.49 SQFT | 14.91 SQM |
| TOTAL AREA | 1122.25 SQFT | 104.26 SQM |









------ INTERIORS BY VIDA -------

2 BEDROOM

TYPE 1 A | BUILDING 1B

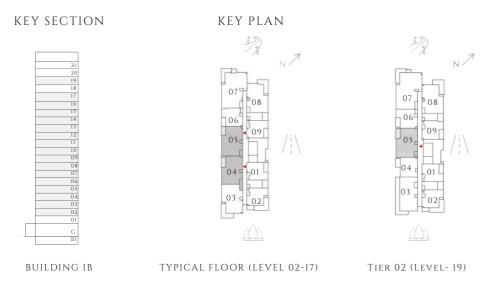
UNITS 204, 304, 404, 504, 604, 704, 804, 904, 1004, 1104, 1204, 1304, 1404, 1504, 1604, 1704

| SUITE AREA | 963.15 SQFT | 89.48 SQM |
|--------------|--------------|-----------|
| BALCONY AREA | 73.41 SQFT | 6.82 SQM |
| TOTAL AREA | 1036.56 SQFT | 96.3 SQFT |

UNITS 205, 305, 405, 505, 605, 705, 805, 905, 1005, 1105, 1205, 1305, 1405, 1505, 1605, 1705, 1905

| | SUITE AREA | 962.94 SQFT | 89.46 SQM |
|---|--------------|--------------|-----------|
| - | BALCONY AREA | 77.5 SQFT | 7.2 SQM |
| - | TOTAL AREA | 1040.44 SQFT | 96.66 SQM |





| BALCONY 2MX 1.50M | * |
|----------------------|---|
| /ING X 3.30M | |
| / DINING 2.67M | |
| 1 | |





------ INTERIORS BY VIDA ------

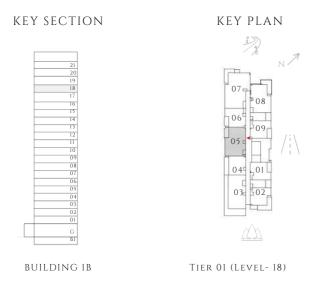
2 BEDROOM

TYPE 1 A | BUILDING 1B

UNITS 1805

| SUITE AREA | 963.59 SQFT | 89.52 SQM |
|--------------|--------------|------------|
| BALCONY AREA | 78.15 SQFT | 7.26 SQM |
| TOTAL AREA | 1041.73 SQFT | 96.78 SQFT |





| BALCONY 2MX 1.50M | |
|----------------------|--|
| /ING X3.30M | |
| VDINING (2.67M | |
| | |





----- INTERIORS BY VIDA ------

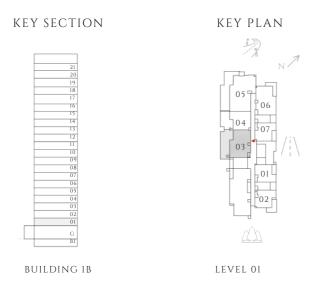
2 BEDROOM

TYPE 1A.1 | BUILDING 1B

UNITS 103

| SUITE AREA | 962.94 SQFT | 89.46 SQM |
|--------------|--------------|------------|
| BALCONY AREA | 603.53 SQFT | 56.07 SQM |
| TOTAL AREA | 1566.47 SQFT | 145.53 SQM |









----- INTERIORS BY VIDA ------

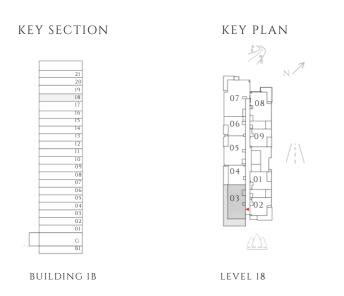
2 BEDROOM

TYPE 2 | BUILDING 1B

UNIT 1803

| SUITE AREA | 977.04 SQFT | 90.77 SQM |
|--------------|--------------|------------|
| BALCONY AREA | 527.65 SQFT | 49.02 SQM |
| TOTAL AREA | 1504.69 SQFT | 139.79 SQM |









----- INTERIORS BY VIDA ------

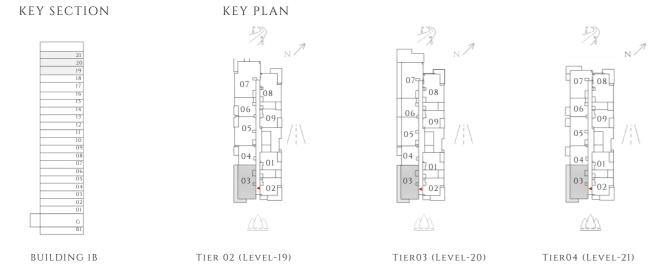
2 BEDROOM

TYPE 2.1 | BUILDING 1

UNITS 1903, 2003, 2103

| SUITE AREA | 977.47 SQFT | 90.81 SQM |
|--------------|-------------|------------|
| BALCONY AREA | 330.13 SQFT | 30.67 SQM |
| TOTAL AREA | 1307.6 SQFT | 121.48 SQM |









------ INTERIORS BY VIDA ------

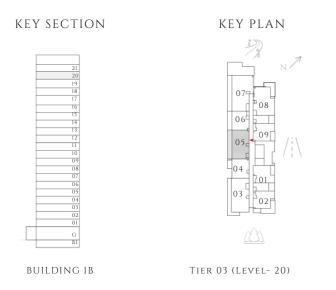
2 BEDROOM

TYPE 3 | BUILDING 1B

UNITS 2005

| SUITE AREA | 866.06 SQFT | 80.46 SQM |
|--------------|--------------|------------|
| BALCONY AREA | 223.46 SQFT | 20.76 SQM |
| TOTAL AREA | 1089.52 SQFT | 101.22 SQM |





| BALCONY .34m x 1.50m | * |
|---------------------------|---|
| LIVING M X 3.70M | |
| ING/KITCHEN 6M X 2.32M | |





------ INTERIORS BY VIDA ------

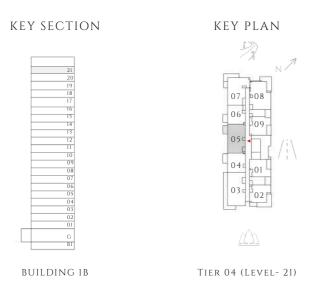
2 BEDROOM

TYPE 3.1 | BUILDING 1B

UNIT 2105

| SUITE AREA | 866.06 SQFT | 80.46 SQM |
|--------------|-------------|-----------|
| BALCONY AREA | 56.83 SQFT | 5.28 SQM |
| TOTAL AREA | 922.9 SQFT | 85.74 SQM |









------ INTERIORS BY VIDA ------

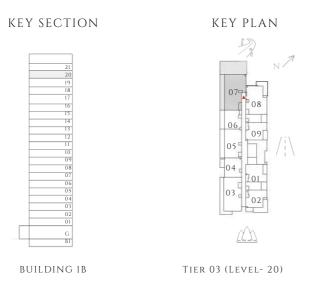
2 BEDROOM

TYPE 4 | BUILDING 1B

UNIT 2007

| SUITE AREA | 923.54 SQFT | 85.8 SQM |
|--------------|--------------|------------|
| BALCONY AREA | 794.27 SQFT | 73.79 SQM |
| TOTAL AREA | 1717.81 SQFT | 159.59 SQM |









------ INTERIORS BY VIDA -------

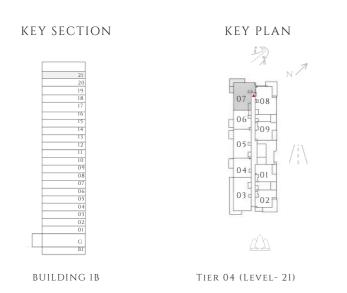
2 BEDROOM

TYPE 4.1 | BUILDING 1B

UNIT 2107

| SUITE AREA | 922.79 SQFT | 85.73 SQM |
|--------------|--------------|-----------|
| BALCONY AREA | 133.9 SQFT | 12.44 SQM |
| TOTAL AREA | 1056.69 SQFT | 98.17 SQM |











INTERIORS BY VIDA -----

3 BEDROOM

TYPE 1 | BUILDING 1B

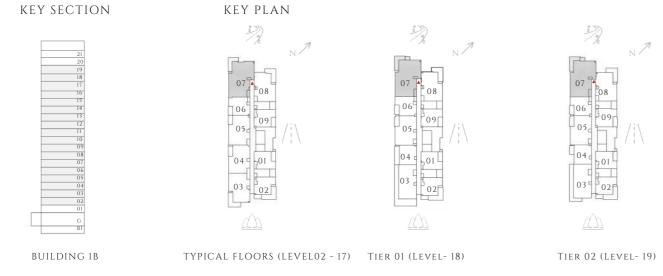
UNIT 1707

| SUITE AREA | 1369.38 SQFT | 127.22 SQM |
|--------------|--------------|------------|
| BALCONY AREA | 154.68 SQFT | 14.37 SQM |
| TOTAL AREA | 1524.06 SQFT | 141.59 SQM |

UNITS 207, 307, 407, 507, 607, 707, 807, 907, 1007, 1107, 1207, 1307, 1407, 1507, 1607, 1807, 1907

| SUITE AREA | 1368.74 SQFT | 127.16 SQM |
|--------------|--------------|------------|
| BALCONY AREA | 154.68 SQFT | 14.37 SQM |
| TOTAL AREA | 1523.42 SQFT | 141.53 SQM |









INTERIORS BY VIDA -----

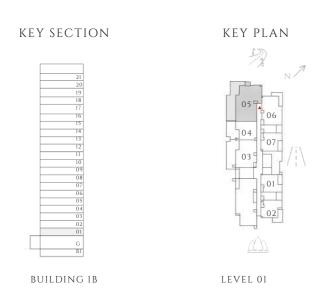
3 BEDROOM

TYPE 1.1 | BUILDING 1B

UNIT 105

| SUITE AREA | 1367.55 SQFT | 127.05 SQM |
|--------------|--------------|-------------|
| BALCONY AREA | 749.92 SQFT | 69.67 SQM |
| TOTAL AREA | 2117.48 SQFT | 196.72 SQFT |







PARKLANE

DUBAI HILLS ESTATE

- INTERIORS BY VIDA -----

FLOOR PLAN - BUILDING 2B

EMAAR





— INTERIORS BY VIDA ——

1 BEDROOM

TYPE 1 | BUILDING 02B

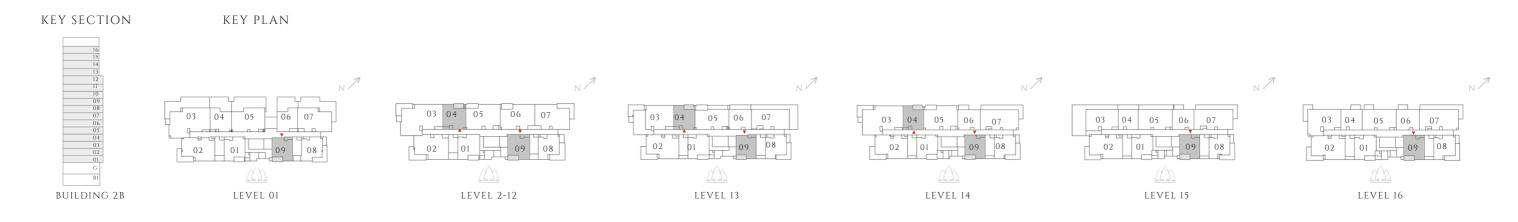
UNITS 109, 209, 309, 409, 509, 609, 709, 809, 909, 1009, 1109, 1209, 1309, 1409, 1509, 1609

| SUITE AREA | 587.06 SQFT | 54.54 SQM |
|--------------|-------------|-----------|
| BALCONY AREA | 71.47 SQFT | 6.64 SQM |
| TOTAL AREA | 658.54 SQFT | 61.18 SQM |

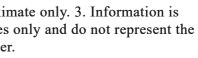
UNITS 204, 304, 404, 504, 604, 704, 804, 904, 1004, 1104, 1204, 1304, 1404

| SUITE AREA | 583.51 SQFT | 54.21 SQM |
|--------------|-------------|-----------|
| BALCONY AREA | 68.24 SQFT | 6.34 SQM |
| TOTAL AREA | 651.75 SQFT | 60.55 SQM |













— INTERIORS BY VIDA ——

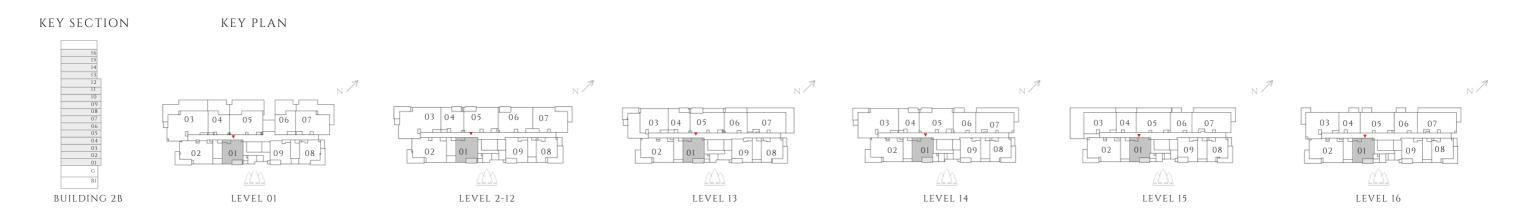
1 BEDROOM

TYPE 1 MIRROR | BUILDING 02B

UNITS 101, 201, 301, 401, 501, 601, 701, 801, 901, 1001, 1101, 1201, 1301, 1401, 1501, 1601

| SUITE AREA | 585.02 SQFT | 54.35 SQM |
|--------------|-------------|-----------|
| BALCONY AREA | 71.8 SQFT | 6.67 SQM |
| TOTAL AREA | 656.81 SQFT | 61.02 SQM |





FLOOR PLAN 1. All dimensions are in imperial and metric, and measured from finish to finish excluding construction tolerances. 2. All materials, dimensions, and drawings are approximate only. 3. Information is subject to change without notice, at developer's absolute discretion. 4. Actual area may vary from the stated area. 5. Drawings not to scale. 6. All images used are for illustrative purposes only and do not represent the actual size, features, specifications, fittings, and furnishings. 7. The developer reserves the right to make revisions / alterations, at it's absolute discretion, without any liability whatsoever.





----- INTERIORS BY VIDA ------

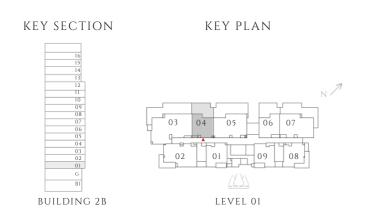
1 BEDROOM

TYPE 1.1 | BUILDING 02B

UNITS 104

| SUITE AREA | 583.51 SQFT | 54.21 SQM |
|--------------|-------------|-----------|
| BALCONY AREA | 365.97 SQFT | 34 SQM |
| TOTAL AREA | 949.48 SQFT | 88.21 SQM |











— INTERIORS BY VIDA ——

1 BEDROOM

TYPE 1A MIRROR | BUILDING 02B

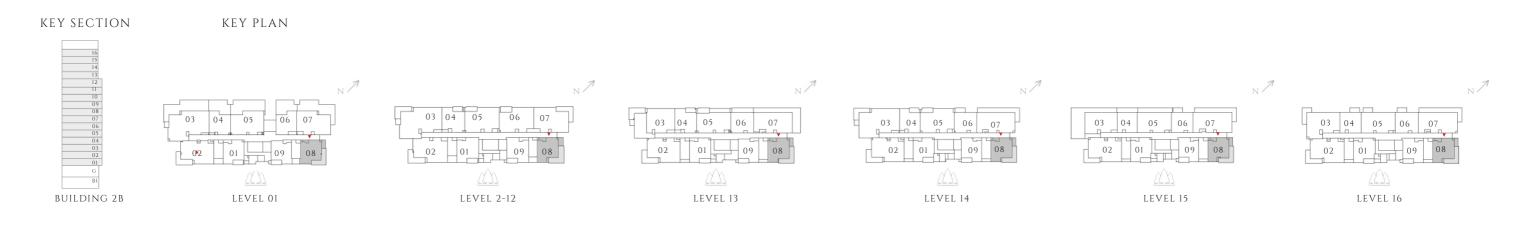
UNITS 1408, 1508, 1608

| SUITE AREA | 582.33 SQFT | 54.1 SQM |
|--------------|-------------|-----------|
| BALCONY AREA | 176.85 SQFT | 16.43 SQM |
| TOTAL AREA | 759.18 SQFT | 70.53 SQM |

UNITS 108, 208, 308, 408, 508, 608, 708, 808, 908, 1008, 1108, 1208, 1308

| SUITE AREA | 581.9 SQFT | 54.06 SQM |
|--------------|-------------|-----------|
| BALCONY AREA | 176.64 SQFT | 16.41 SQM |
| TOTAL AREA | 758.53 SQFT | 70.47 SQM |





FLOOR PLAN 1. All dimensions are in imperial and metric, and measured from finish to finish excluding construction tolerances. 2. All materials, dimensions, and drawings are approximate only. 3. Information is subject to change without notice, at developer's absolute discretion. 4. Actual area may vary from the stated area. 5. Drawings not to scale. 6. All images used are for illustrative purposes only and do not represent the actual size, features, specifications, fittings, and furnishings. 7. The developer reserves the right to make revisions / alterations, at it's absolute discretion, without any liability whatsoever.







INTERIORS BY VIDA

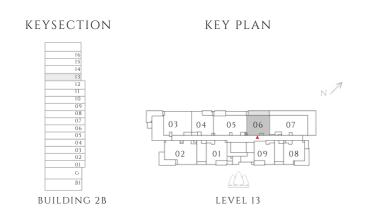
1 BEDROOM

TYPE 02 MIRROR | BUILDING 02B

UNITS 1306

| SUITE AREA | 592.66 SQFT | 55.06 SQM |
|--------------|-------------|-----------|
| BALCONY AREA | 137.46 SQFT | 12.77 SQM |
| TOTAL AREA | 730.12 SQFT | 67.83 SQM |











INTERIORS BY VIDA

1 BEDROOM

TYPE 2.1 MIRROR | BUILDING 02B

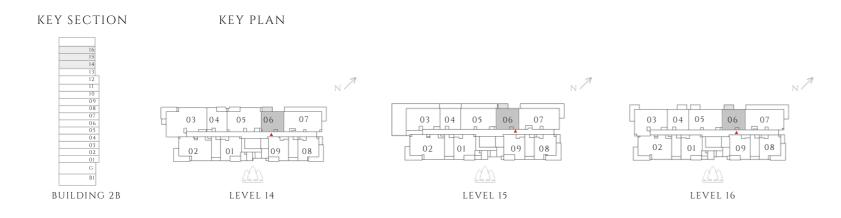
UNITS 1406

| SUITE AREA | 592.66 SQFT | 55.06 SQM |
|--------------|-------------|-----------|
| BALCONY AREA | 65.12 SQFT | 6.05 SQM |
| TOTAL AREA | 657.78 SQFT | 61.11 SQM |

UNITS 1506, 1606

| SUITE AREA | 592.98 SQFT | 55.09 SQM |
|--------------|-------------|-----------|
| BALCONY AREA | 56.83 SQFT | 5.28 SQM |
| TOTAL AREA | 649.82 SQFT | 60.37 SQM |











INTERIORS BY VIDA ------

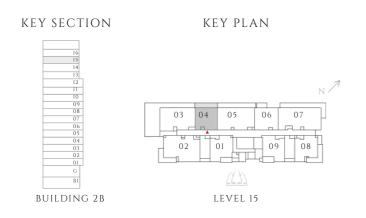
1 BEDROOM

TYPE 03 MIRROR | BUILDING 02B

UNITS 1504

| SUITE AREA | 550.14 SQFT | 51.11 SQM |
|--------------|-------------|-----------|
| BALCONY AREA | 135.95 SQFT | 12.63 SQM |
| TOTAL AREA | 686.09 SQFT | 63.74 SQM |











------ INTERIORS BY VIDA ------

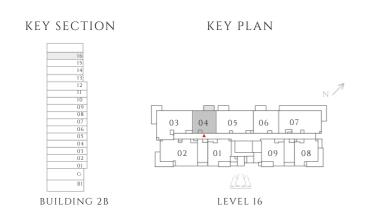
1 BEDROOM

TYPE 3.1 MIRROR | BUILDING 02B

UNITS 1604

| SUITE AREA | 550.36 SQFT | 51.13 SQM |
|--------------|-------------|-----------|
| BALCONY AREA | 56.73 SQFT | 5.27 SQM |
| TOTAL AREA | 607.08 SQFT | 56.4 SQM |











INTERIORS BY VIDA

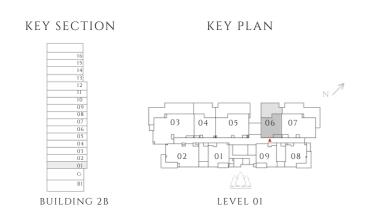
1 BEDROOM

TYPE 04 MIRROR | BUILDING 02B

UNITS 106

| SUITE AREA | 559.08 SQFT | 51.94 SQM |
|--------------|-------------|-----------|
| BALCONY AREA | 351.98 SQFT | 32.7 SQM |
| TOTAL AREA | 911.06 SQFT | 84.64 SQM |









— INTERIORS BY VIDA ——

2 BEDROOM

TYPE 1 MIRROR | BUILDING 02B

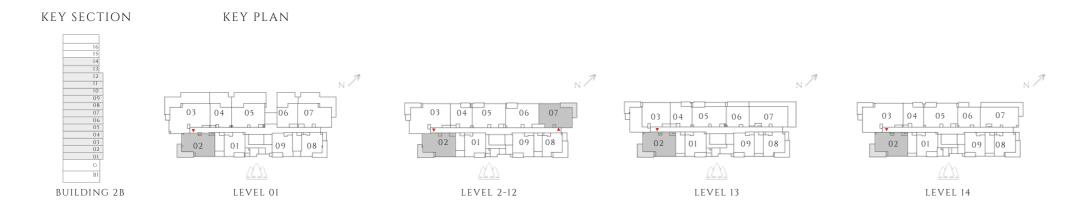
UNITS 102, 202, 302, 402. 502, 602, 702, 802, 902, 1002, 1102, 1202, 1302, 1402

| SUITE AREA | 961.11 SQFT | 89.29 SQM |
|--------------|--------------|------------|
| BALCONY AREA | 160.17 SQFT | 14.88 SQM |
| TOTAL AREA | 1121.28 SQFT | 104.17 SQM |

UNITS 207, 307, 407, 507, 607, 707, 807, 907, 1007, 1107

| SUITE AREA | 958.42 SQFT | 89.04 SQM |
|--------------|-------------|------------|
| BALCONY AREA | 171.58 SQFT | 15.94 SQM |
| TOTAL AREA | 1130 SQFT | 104.98 SQM |





FLOOR PLAN 1. All dimensions are in imperial and metric, and measured from finish to finish excluding construction tolerances. 2. All materials, dimensions, and drawings are approximate only. 3. Information is subject to change without notice, at developer's absolute discretion. 4. Actual area may vary from the stated area. 5. Drawings not to scale. 6. All images used are for illustrative purposes only and do not represent the actual size, features, specifications, fittings, and furnishings. 7. The developer reserves the right to make revisions / alterations, at it's absolute discretion, without any liability whatsoever.





INTERIORS BY VIDA ------

2 BEDROOM

TYPE 1 MIRROR | BUILDING 02B

UNITS 1502

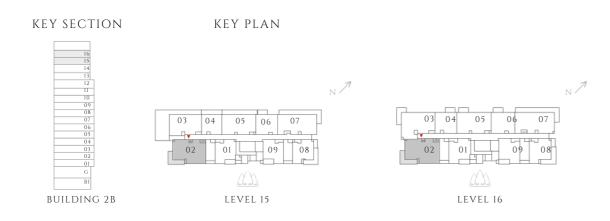
| SUITE AREA | 961.76 SQFT | 89.35 SQM |
|--------------|--------------|------------|
| BALCONY AREA | 161.35 SQFT | 14.99 SQM |
| TOTAL AREA | 1123.11 SQFT | 104.34 SQM |
| | UNITS 1602 | |
| SUITE AREA | 961.76 SQFT | 89.35 SQM |
| BALCONY AREA | 160.38 SQFT | 14.9 SQM |

1122.14 SQFT

104.25 SQM

TOTAL AREA









------ INTERIORS BY VIDA -------

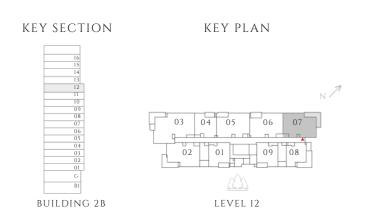
2 BEDROOM

TYPE 1 MIRROR | BUILDING 02B

UNITS 1207

| SUITE AREA | 958.31 SQFT | 89.03 SQM |
|--------------|--------------|------------|
| BALCONY AREA | 171.58 SQFT | 15.94 SQM |
| TOTAL AREA | 1129.89 SQFT | 104.97 SQM |









------ INTERIORS BY VIDA -------

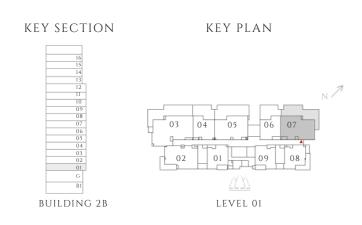
2 BEDROOM

2BHK TYPE 1.1 MIRROR | BUILDING 02B

UNIT 107

| SUITE AREA | 957.77 SQFT | 88.98 SQM |
|--------------|--------------|------------|
| BALCONY AREA | 560.05 SQFT | 52.03 SQM |
| TOTAL AREA | 1517.82 SQFT | 141.01 SQM |









----- INTERIORS BY VIDA -------

2 BEDROOM

TYPE 1 A MIRROR | BUILDING 02B

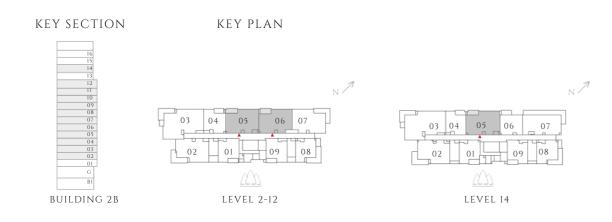
UNITS 205, 305, 405, 505, 605, 705, 805, 905, 1005, 1105, 1205, 1405

| SUITE AREA | 963.59 SQFT | 89.52 SQM |
|--------------|--------------|-----------|
| BALCONY AREA | 76.85 SQFT | 7.14 SQM |
| TOTAL AREA | 1040.44 SQFT | 96.66 SQM |

UNITS 206,306, 406, 506, 606, 706, 806, 906, 1006, 1106, 1206

| | SUITE AREA | 963.26 SQFT | 89.49 SQM |
|---|--------------|--------------|-----------|
| - | BALCONY AREA | 73.41 SQFT | 6.82 SQM |
| - | TOTAL AREA | 1036.67 SQFT | 96.31 SQM |









------ INTERIORS BY VIDA -------

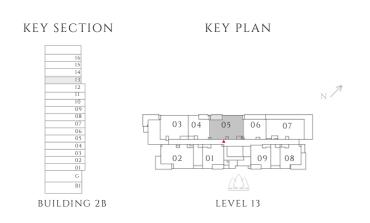
2 BEDROOM

TYPE 1 A MIRROR | BUILDING 02B

UNITS 1305

| SUITE AREA | 963.37 SQFT | 89.5 SQM |
|--------------|--------------|-----------|
| BALCONY AREA | 78.15 SQFT | 7.26 SQM |
| TOTAL AREA | 1041.52 SQFT | 96.76 SQM |









INTERIORS BY VIDA ------

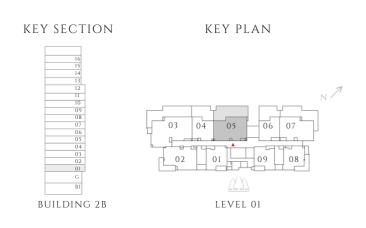
2 BEDROOM

TYPE 1A.1 MIRROR | BUILDING 02B

UNITS 105

| SUITE AREA | 963.26 SQFT | 89.49 SQM |
|--------------|--------------|------------|
| BALCONY AREA | 565 SQFT | 52.49 SQM |
| TOTAL AREA | 1528.26 SQFT | 141.98 SQM |









INTERIORS BY VIDA ------

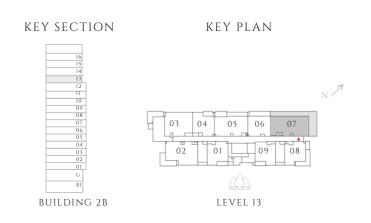
2 BEDROOM

TYPE 2 MIRROR | BUILDING 02B

UNIT 1307

| SUITE AREA | 977.26 SQFT | 90.79 SQM |
|--------------|-------------|------------|
| BALCONY AREA | 527.65 SQFT | 49.02 SQM |
| TOTAL AREA | 1504.9 SQFT | 139.81 SQM |









INTERIORS BY VIDA

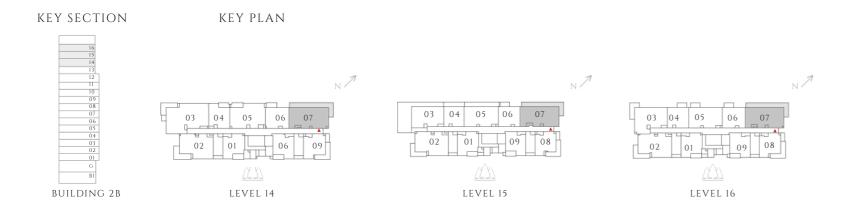
2 BEDROOM

TYPE 2.1 MIRROR | BUILDING 02B

UNITS 1407, 1507, 1607

| SUITE AREA | 977.58 SQFT | 90.82 SQM |
|--------------|-------------|------------|
| BALCONY AREA | 330.02 SQFT | 30.66 SQM |
| TOTAL AREA | 1307.6 SQFT | 121.48 SQM |









------ INTERIORS BY VIDA ------

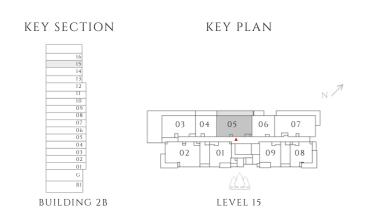
2 BEDROOM

TYPE 3 MIRROR | BUILDING 02B

UNITS 1505

| SUITE AREA | 866.06 SQFT | 80.46 SQM |
|--------------|--------------|------------|
| BALCONY AREA | 223.46 SQFT | 20.76 SQM |
| TOTAL AREA | 1089.52 SQFT | 101.22 SQM |





| | *** |
|-----------------------|-----|
| BEDROOM 3.55MX3.02 | A M |
| BATH 3.55MX2.35M | |
| | |





INTERIORS BY VIDA

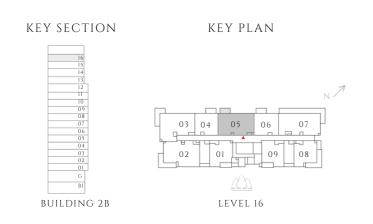
2 BEDROOM

TYPE 3.1 MIRROR | BUILDING 02B

UNIT 1605

| SUITE AREA | 866.17 SQFT | 80.47 SQM |
|--------------|-------------|-----------|
| BALCONY AREA | 56.83 SQFT | 5.28 SQM |
| TOTAL AREA | 923.01 SQFT | 85.75 SQM |









INTERIORS BY VIDA -----

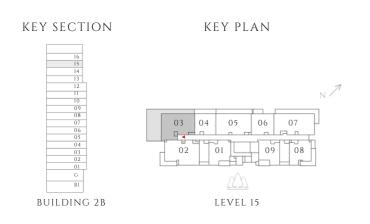
2 BEDROOM

TYPE 4 MIRROR | BUILDING 02B

UNITS 1503

| SUITE AREA | 923.11 SQFT | 85.76 SQM |
|--------------|-------------|------------|
| BALCONY AREA | 794.48 SQFT | 73.81 SQM |
| TOTAL AREA | 1717.6 SQFT | 159.57 SQM |









INTERIORS BY VIDA ------

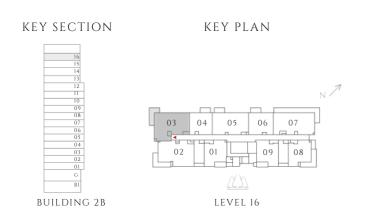
2 BEDROOM

TYPE 4.1 MIRROR | BUILDING 02B

UNIT 1603

| SUITE AREA | 922.36 SQFT | 85.69 SQM |
|--------------|--------------|-----------|
| BALCONY AREA | 134.33 SQFT | 12.48 SQM |
| TOTAL AREA | 1056.69 SQFT | 98.17 SQM |









— INTERIORS BY VIDA ——

3 BEDROOM

TYPE 1 MIRROR | BUILDING 02B

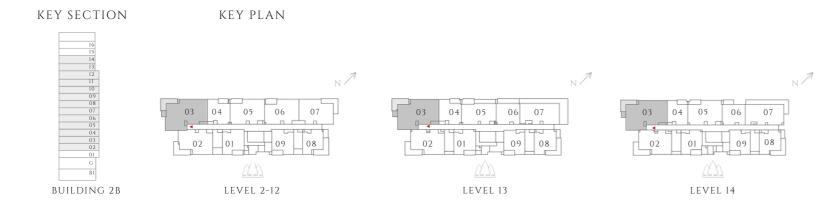
UNIT 203, 303, 403, 503, 603, 703, 803, 903, 1003, 1103, 1403

| SUITE AREA | 1368.85 SQFT | 127.17 SQM |
|--------------|--------------|------------|
| BALCONY AREA | 154.79 SQFT | 14.38 SQM |
| TOTAL AREA | 1523.63 SQFT | 141.55 SQM |

UNITS 1203, 1303

| SUITE AREA | 1368.85 SQFT | 127.17 SQM |
|--------------|--------------|------------|
| BALCONY AREA | 155.22 SQFT | 14.42 SQM |
| TOTAL AREA | 1524.06 SQFT | 141.59 SQM |





FLOOR PLAN 1. All dimensions are in imperial and metric, and measured from finish to finish excluding construction tolerances. 2. All materials, dimensions, and drawings are approximate only. 3. Information is subject to change without notice, at developer's absolute discretion. 4. Actual area may vary from the stated area. 5. Drawings not to scale. 6. All images used are for illustrative purposes only and do not represent the actual size, features, specifications, fittings, and furnishings. 7. The developer reserves the right to make revisions / alterations, at it's absolute discretion, without any liability whatsoever.





- INTERIORS BY VIDA ------

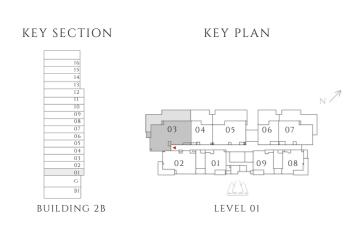
3 BEDROOM

TYPE 1.1 MIRROR | BUILDING 02B

UNIT 103

| SUITE AREA | 1368.74 SQFT | 127.16 SQM |
|--------------|--------------|------------|
| BALCONY AREA | 625.81 SQFT | 58.14 SQM |
| TOTAL AREA | 1994.55 SQFT | 185.3 SQM |





FLOOR PLAN 1. All dimensions are in imperial and metric, and measured from finish to finish excluding construction tolerances. 2. All materials, dimensions, and drawings are approximate only. 3. Information is subject to change without notice, at developer's absolute discretion. 4. Actual area may vary from the stated area. 5. Drawings not to scale. 6. All images used are for illustrative purposes only and do not represent the actual size, features, specifications, fittings, and furnishings. 7. The developer reserves the right to make revisions / alterations, at it's absolute discretion, without any liability whatsoever.

