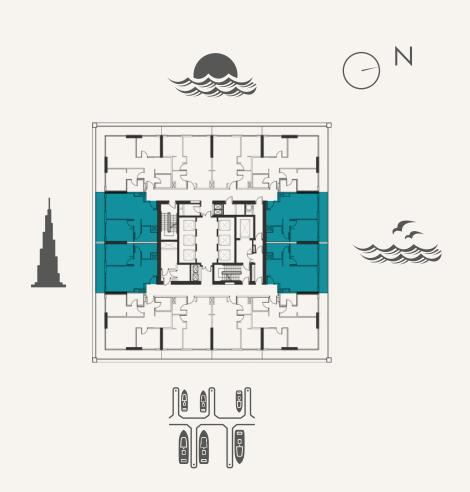




TYPE A1

LEVEL 2-9 UNIT 01, 06, 07, 12



#### **UNIT AREA**

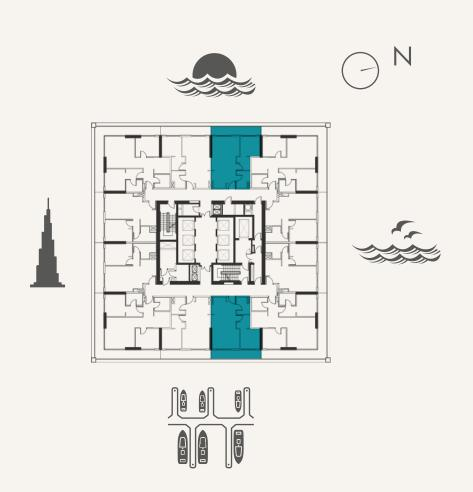
TOTAL AREA	76 SQ	2.M.	828	SQ.FT
EXTERNAL AREA	13 SQ	≀.M.	142	SQ.FT
INTERNAL AREA	63 SQ	≀.M.	686	SQ.FT





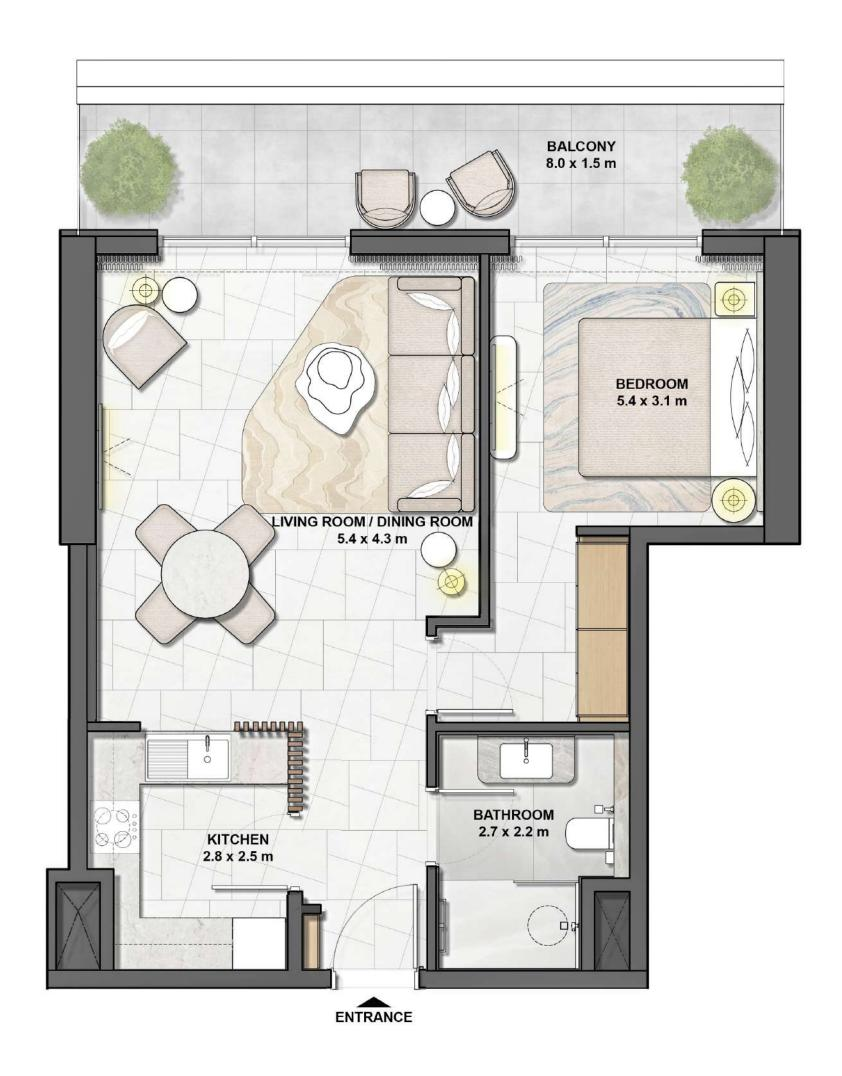
TYPE B1-A

LEVEL 2-9 UNIT 04, 09



#### **UNIT AREA**

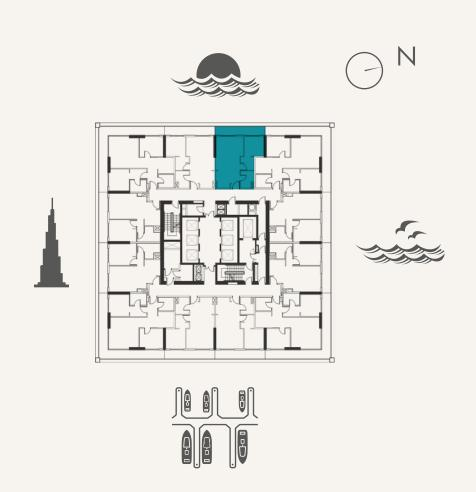
TOTAL AREA	69	SQ.M.	758	SQ.FT
EXTERNAL AREA	12	SQ.M.	135	SQ.FT
INTERNAL AREA	57	SQ.M.	623	SQ.FT





TYPE B1-A

LEVEL 10-19 & 21-36 UNIT 04



#### **UNIT AREA**

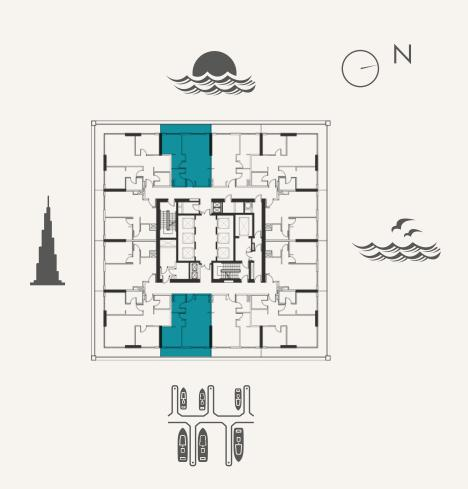
TOTAL AREA	70	SQ.M.	758	SQ.FT
EXTERNAL AREA	12	SQ.M.	135	SQ.FT
INTERNAL AREA	57	SQ.M.	623	SQ.FT





TYPE B1-B

LEVEL 2-9 UNIT 03, 10



#### UNIT AREA

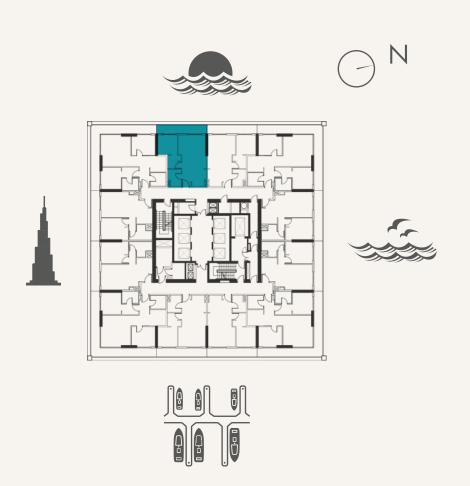
TOTAL AREA	70	SQ.M.	758	SQ.FT.
EXTERNAL AREA	12	SQ.M.	135	SQ.FT.
INTERNAL AREA	57	SQ.M.	623	SQ.FT.





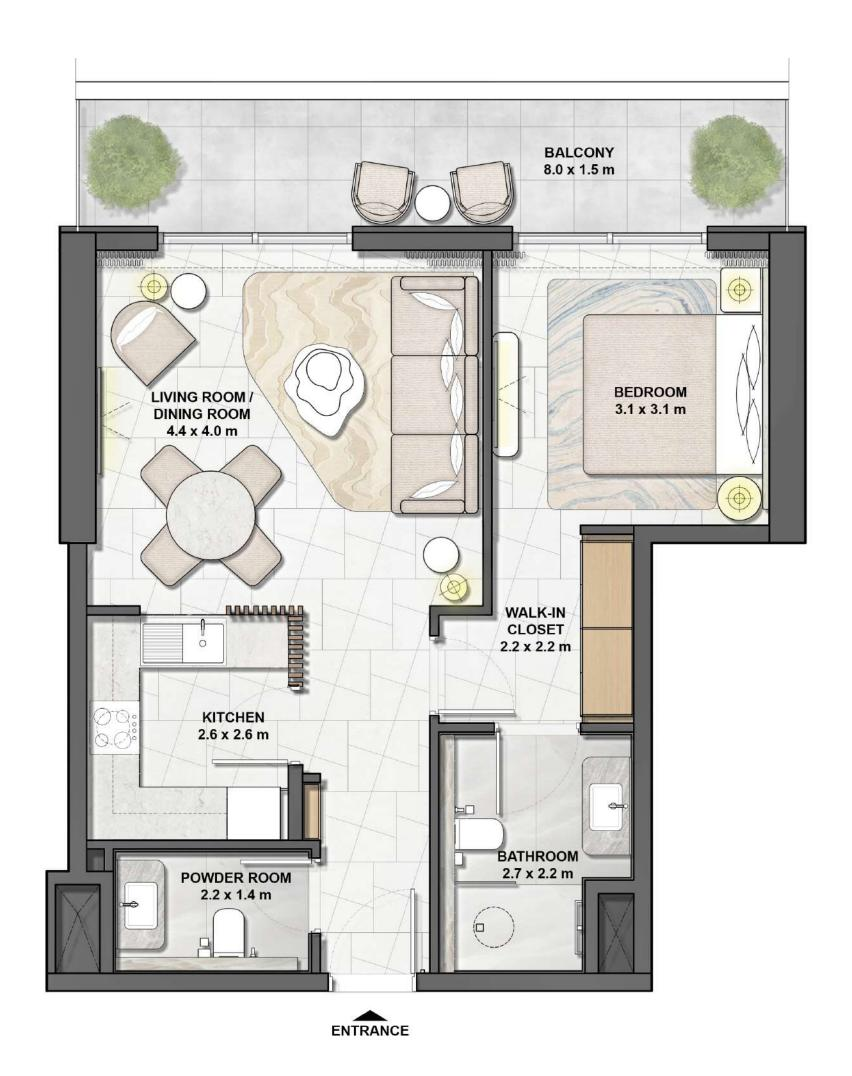
TYPE B1-B

LEVEL 10-19, 21-36 UNIT 03



#### **UNIT AREA**

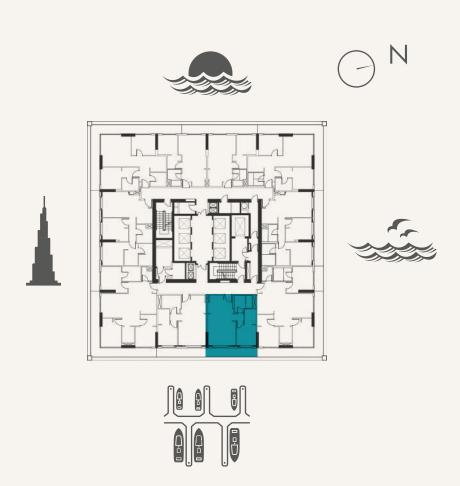
TOTAL AREA	70	SQ.M.	758	SQ.F1
EXTERNAL AREA	12	SQ.M.	135	SQ.FT
INTERNAL AREA	57	SQ.M.	623	SQ.FT





TYPE C1-A

LEVEL 12-19, 21-34 UNIT 08



#### UNIT AREA

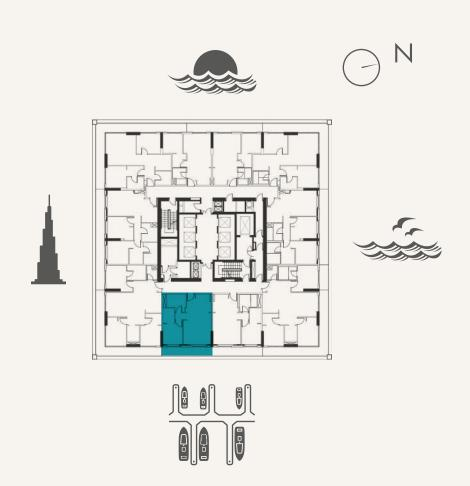
TOTAL AREA	77	SQ.M.	838	SQ.F
EXTERNAL AREA	13	SQ.M.	142	SQ.F1
INTERNAL AREA	64	SQ.M.	696	SQ.F1





TYPE C1-B

LEVEL 12-19, 21-34 UNIT 09



#### **UNIT AREA**

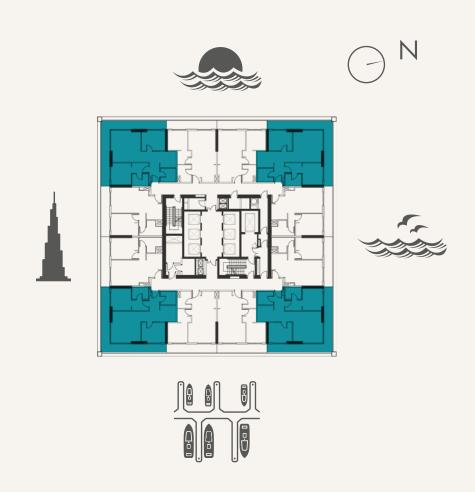
TOTAL AREA	77 SQ.M.	838 SQ.FT.
external area	13 SQ.M.	142 SQ.FT.
INTERNAL AREA	64 SQ.M.	696 SQ.FT.





TYPE 2A-1

LEVEL 2-9 UNIT 02, 05, 08, 11



#### **UNIT AREA**

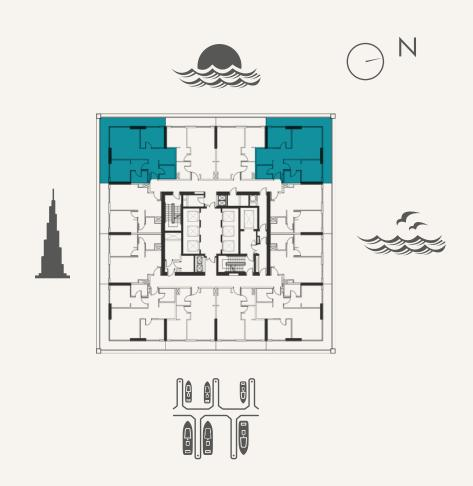
TOTAL AREA	117 SQ.M.	1.262 SQ.F1
external area	30 SQ.M.	331 SQ.FT
INTERNAL AREA	86 SQ.M.	931 SQ.FT





TYPE 2A-1

LEVEL 10-19, 21-36 UNIT 02, 05



#### **UNIT AREA**

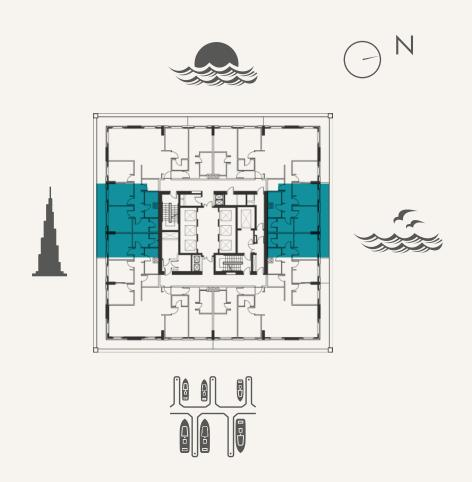
TOTAL AREA	117 SQ.M.	1,262 SQ.F
EXTERNAL AREA	30 SQ.M.	331 SQ.F1
INTERNAL AREA	86 SQ.M.	931 SQ.F1





**TYPE 2B-1** 

LEVEL 10-19, 21-36 UNIT 01, 06



#### UNIT AREA

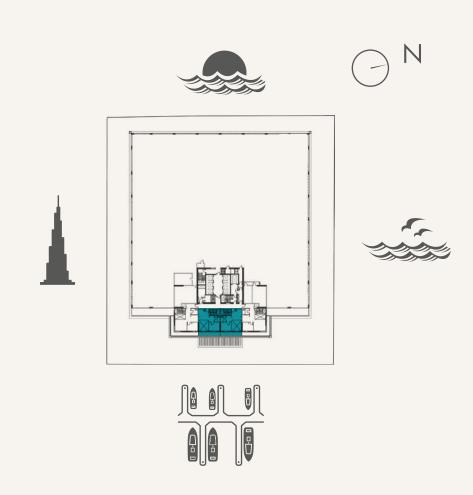
TOTAL AREA	116	SQ.M.	1,2 <i>57</i> \$Q.F1
EXTERNAL AREA	18	SQ.M.	202 SQ.FT
INTERNAL AREA	98	SQ.M.	1,055 SQ.FT





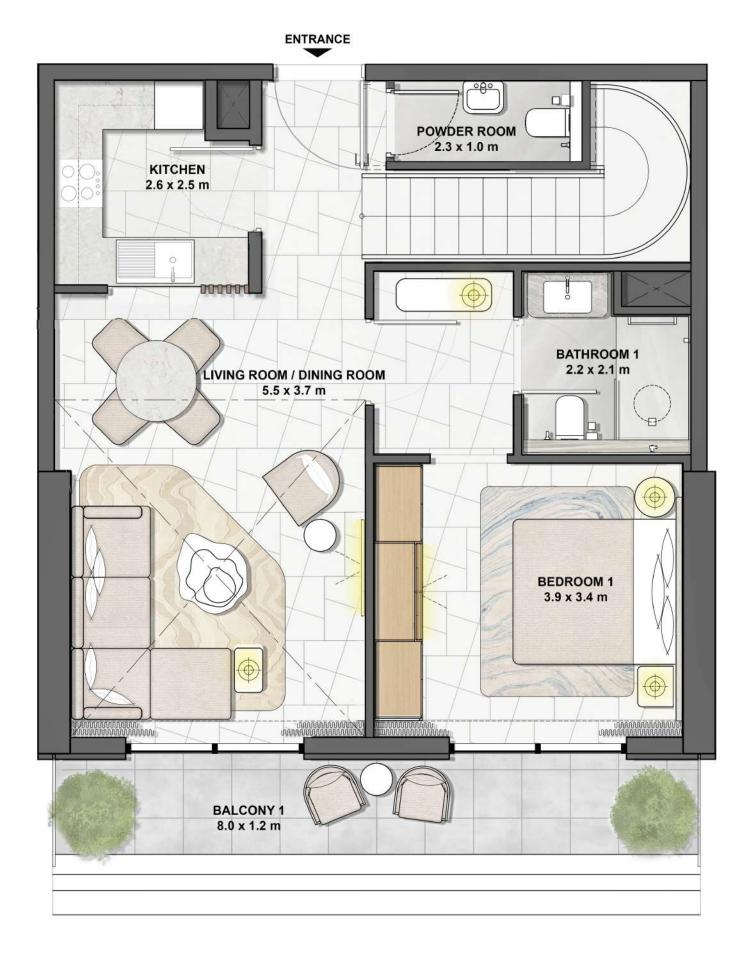
TYPE 2C

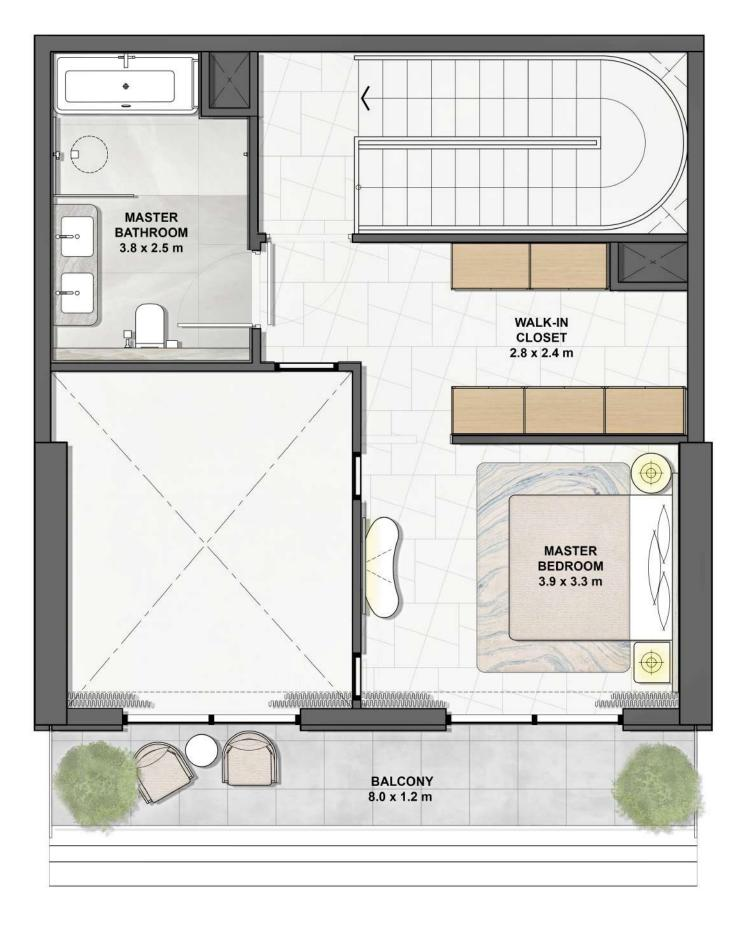
LEVEL P1, P3 UNIT 02, 03



#### **UNIT AREA**

TOTAL AREA	129	SQ.M.	1.399 SQ.FT
EXTERNAL AREA	11	SQ.M.	125 SQ.FT
INTERNAL AREA	118	SQ.M.	1,274 SQ.FT



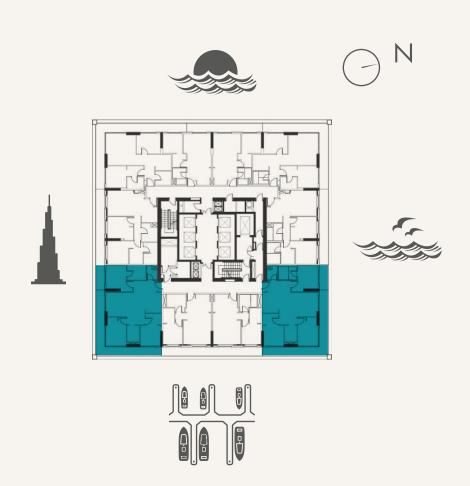


LOWER LEVEL UPPER LEVEL



TYPE 3A

LEVEL 10, 11, 35, 36 UNIT 07, 09



#### **UNIT AREA**

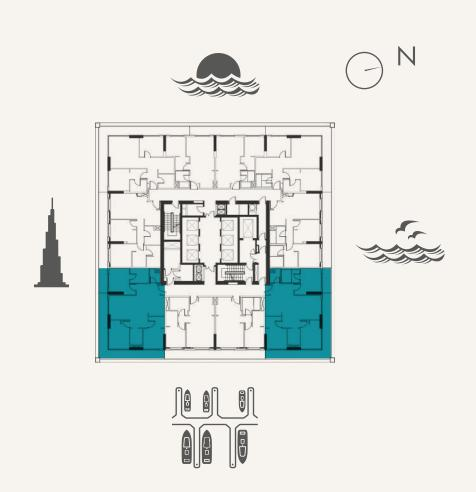
TOTAL AREA	151 SQ.M.	1,632 SQ.F1
EXTERNAL AREA	36 SQ.M.	398 SQ.FT
INTERNAL AREA	114 SQ.M.	1,234 SQ.FT





TYPE 3A

LEVEL 12-19, 21-34 UNIT 07, 10



#### **UNIT AREA**

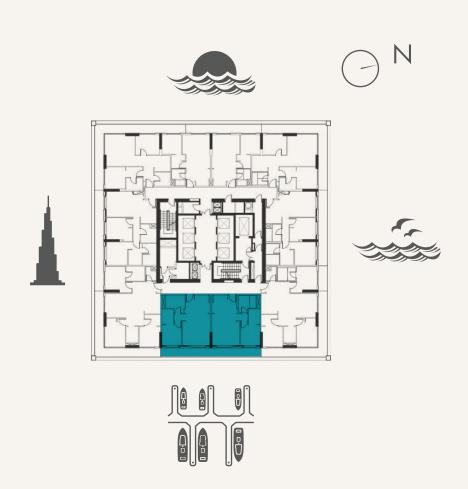
TOTAL AREA	151 SQ.M.	1,632 SQ.F1
EXTERNAL AREA	36 SQ.M.	398 SQ.FT
INTERNAL AREA	114 SQ.M.	1,234 SQ.FT





TYPE 3B

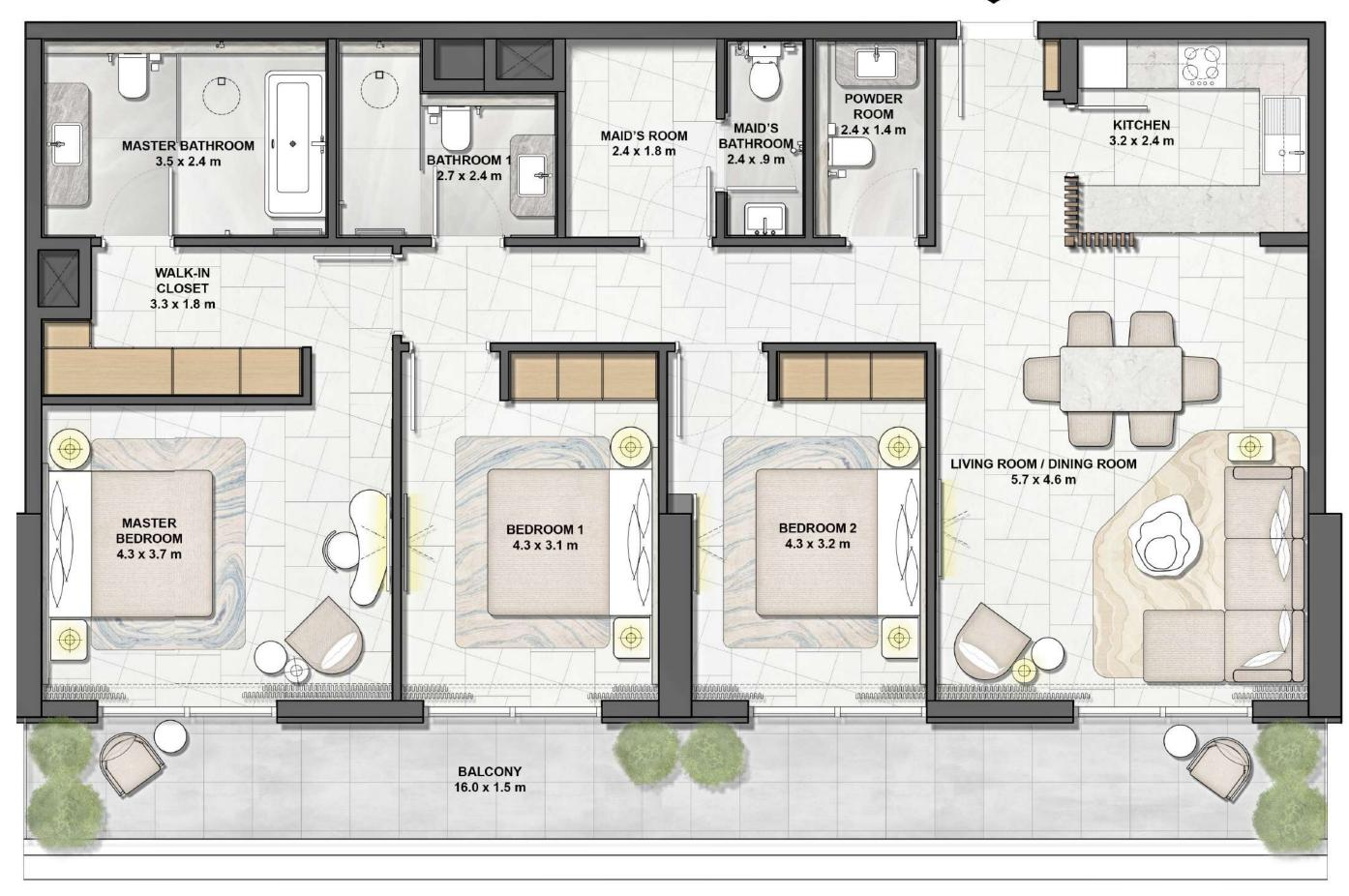
LEVEL 10, 11, 35, 36
UNIT 08



#### **UNIT AREA**

TOTAL AREA	156 SQ.M.	1,685 SQ.F
EXTERNAL AREA	25 SQ.M.	270 SQ.F
INTERNAL AREA	131 SQ.M.	1,415 SQ.F

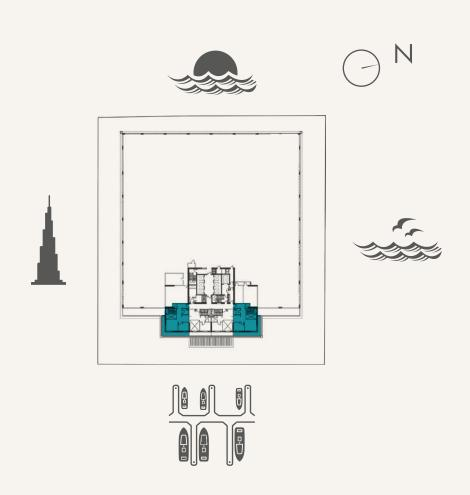






TYPE 3C

LEVEL P1, P3 UNIT 01, 04



#### UNIT AREA

TOTAL AREA	180	SQ.M.	1,945 SG	Q.F1
EXTERNAL AREA	25	SQ.M.	277 SG	Q.F1
INTERNAL AREA	154	SQ.M.	1,668 S0	٦.F1



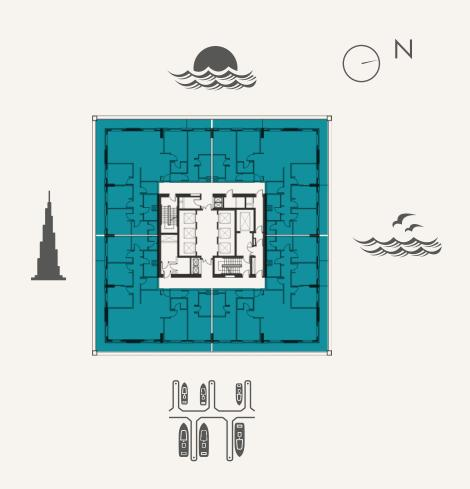


LOWER LEVEL UPPER LEVEL



TYPE 4A

LEVEL 37 UNIT 01, 02, 03, 04



#### **UNIT AREA**

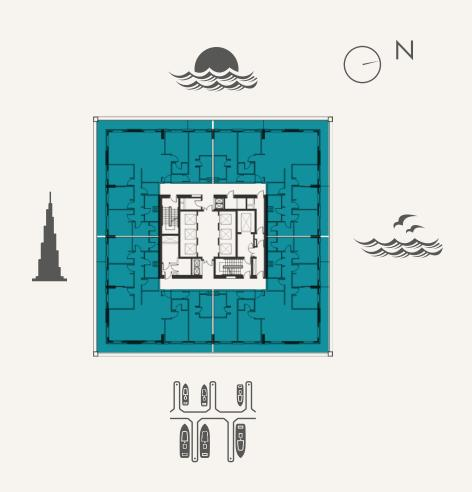
TOTAL AREA	272	SQ.M.	2.935	SQ.FT
EXTERNAL AREA	59	SQ.M.	637	SQ.FT
INTERNAL AREA	213	SQ.M.	2,298	SQ.FT





TYPE 4B

LEVEL 38 UNIT 01, 02, 03, 04



#### **UNIT AREA**

TOTAL AREA	428 SQ.M.	4,612 SQ.F
EXTERNAL AREA	203 SQ.M.	2,194 SQ.F1
Internal area	224 SQ.M.	2,418 SQ.F1

