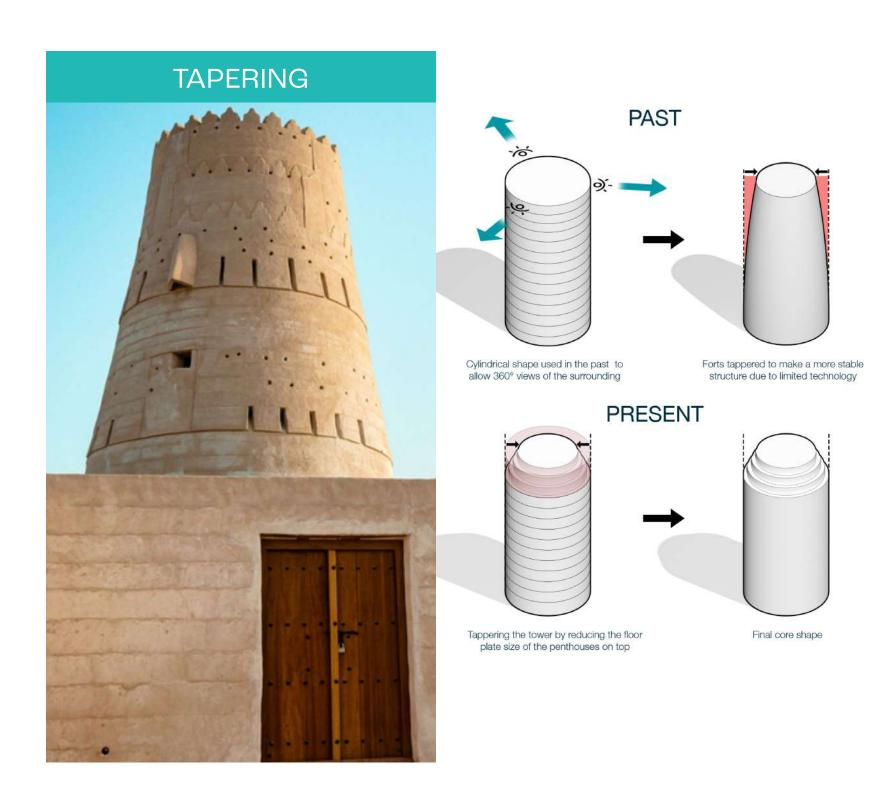

La Marie By Elie SAAB


Technical Brochure

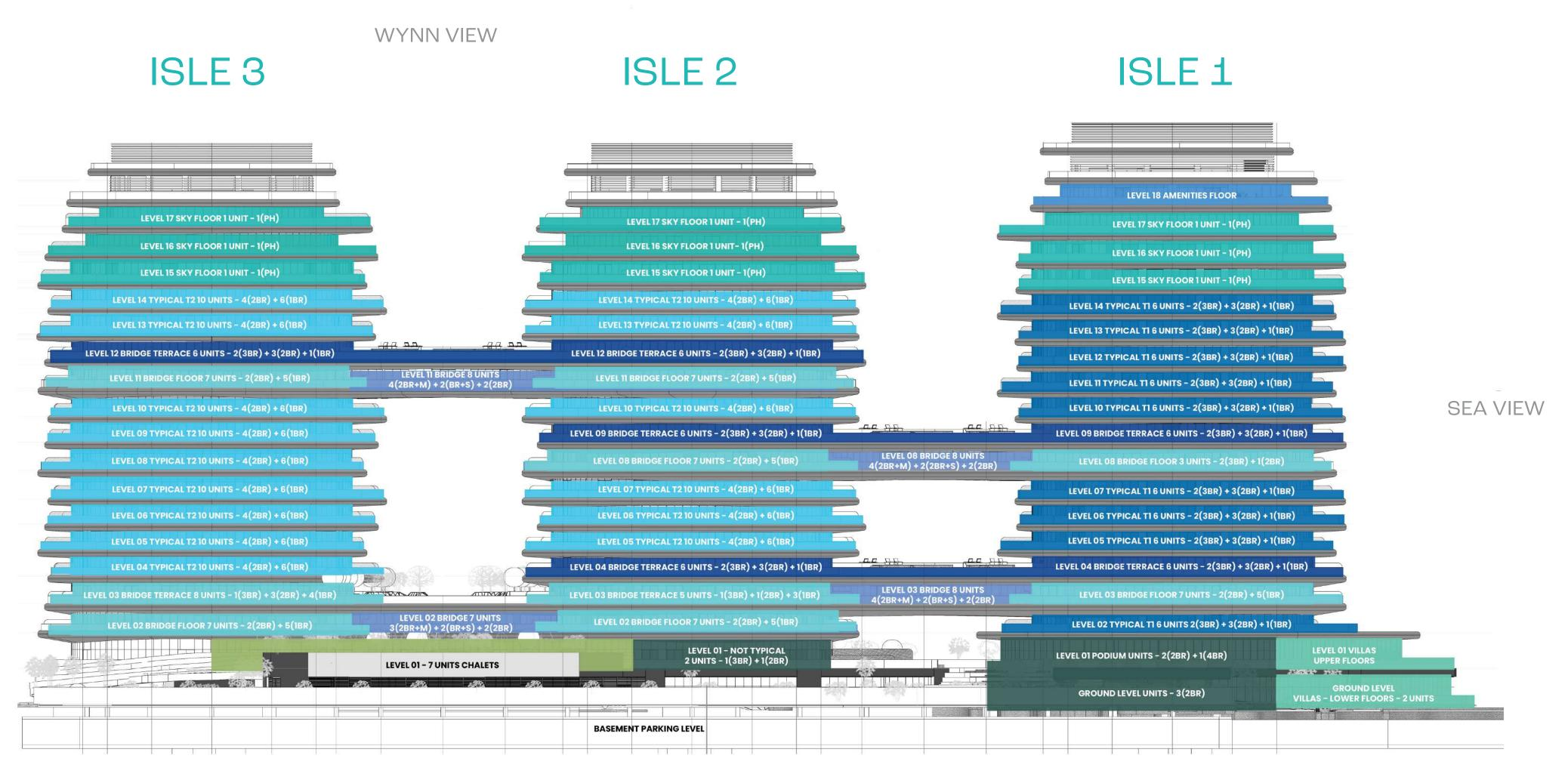
Architectural Inspiration











PARK VIEW

Unit Mix

Unit	Count	Total area (sq.ft)		0/
Unit	Count	min	max	%
Chalet	7	1,019	2,400	2.0
1BR	3	874	1,103	0.8
1BR+S	139	958	1,334	39.2
2BR	123	1,549	3,108	34.6
2BR+M	16	2,010	2,638	4.5
2BR+M+S	5	2,225	2,562	1.4
3BR	50	1,886	6,318	14.1
4BR	1	3,337	3,337	0.3
Penthouse	9	10,452	14,484	2.5
Villa	2	4,749	8,363	0.6
Total	355			
Retail	4	1,033	1,538	
Light F&B	2	1,956	2,765	
Total	6			



Ground Level Amenities

- 1 Grand Pool
- 2 Kids' Indoor Pool
- 3 Kids' Club
- 4 Kids' Outdoor Play Area
- 5 Spa
- 6 Gym





Level 1 Amenities

- 1 Grand Pool
- 2 Kids' Indoor Pool
- 3 Kids' Club
- 4 Kids' Outdoor Play Area
- 5 Spa
- 6 Gym
- 7 Chauffeurs' Lounge

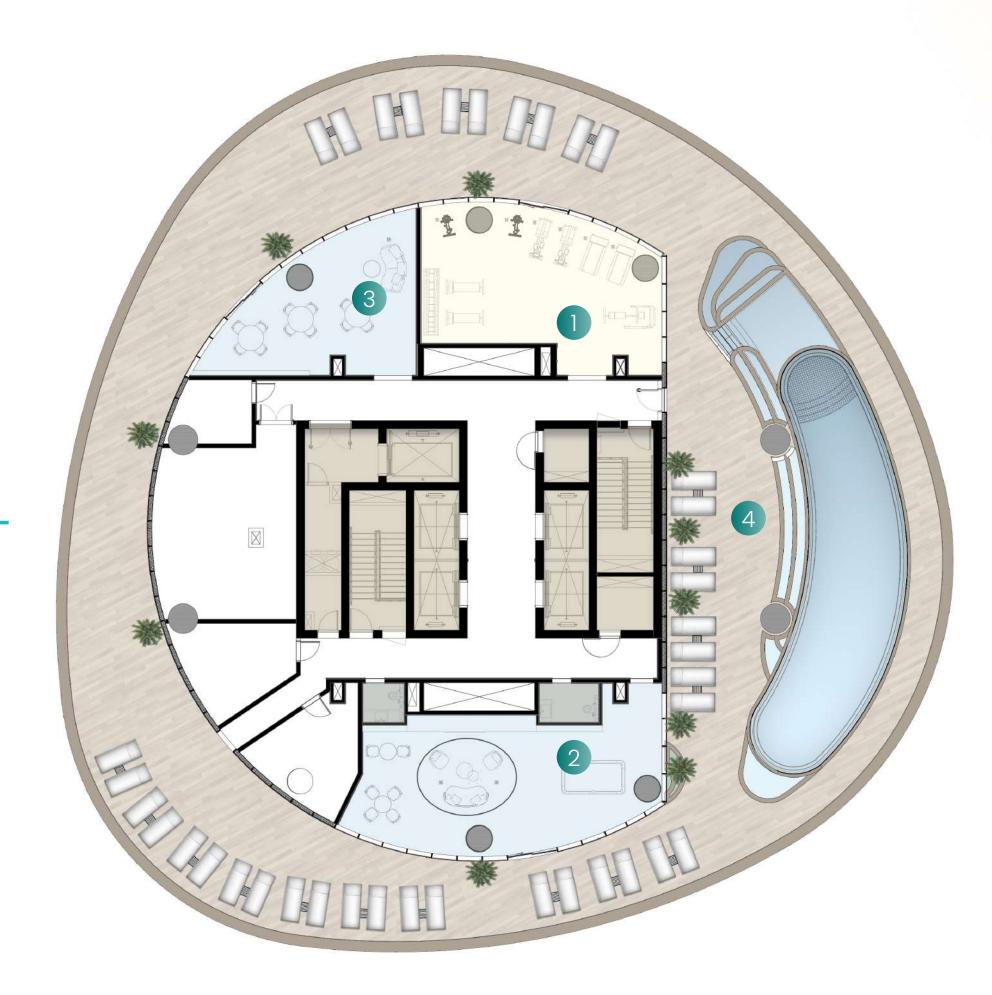




Level 18 Amenities

- 1 Sky Gym
- 2 Sky Co-working Space
- 3 Sky Lounge
- 4 Sky Pool & Deck


Isle 1





Typical Floor Plans

- 1 Bedroom + Study
 - 2 Bedroom
- 2 Bedroom + Maid
- 3 Bedroom + Maid



ISLE 3

Sea View WYNN View

ISLE 2

Park View

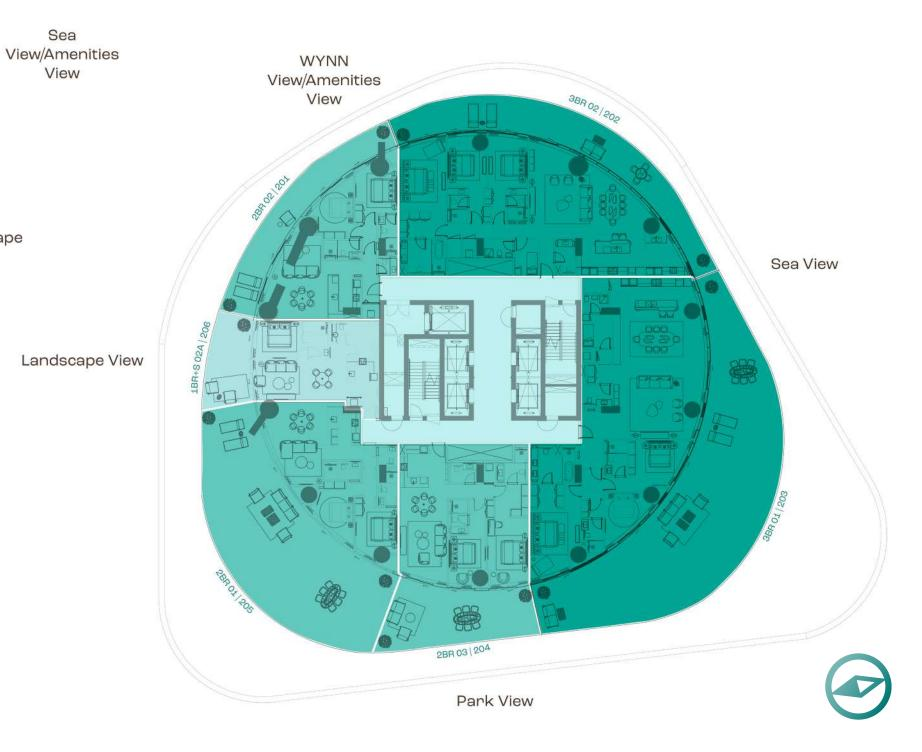
Sea View

View


View/Landscape

WYNN View

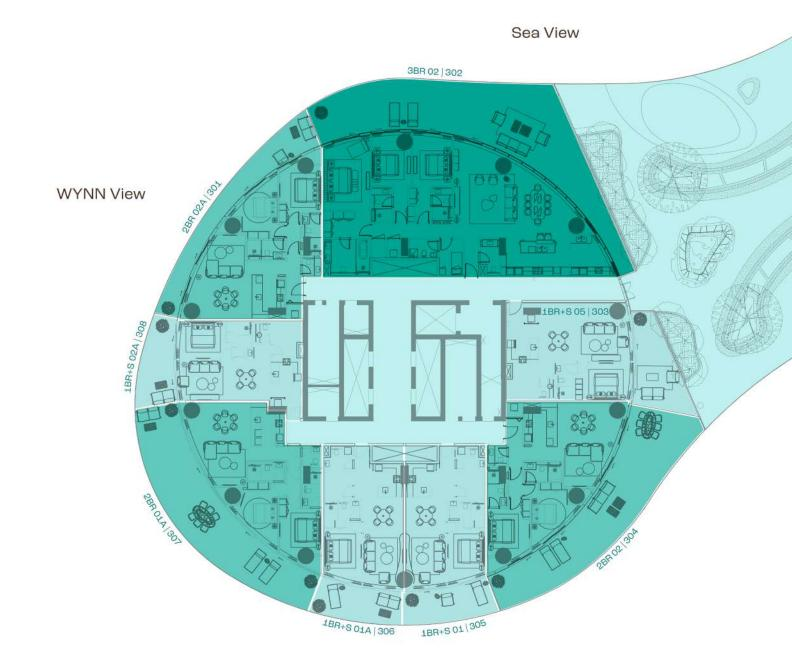
ISLE 1



- 1 Bedroom + Study
 - 2 Bedroom
- 2 Bedroom + Maid
- 3 Bedroom + Maid



ISLE 3



WYNN View Sea View ISLE 1 WYNN View/Amenities View Sea View Park View ISLE 2


Park View



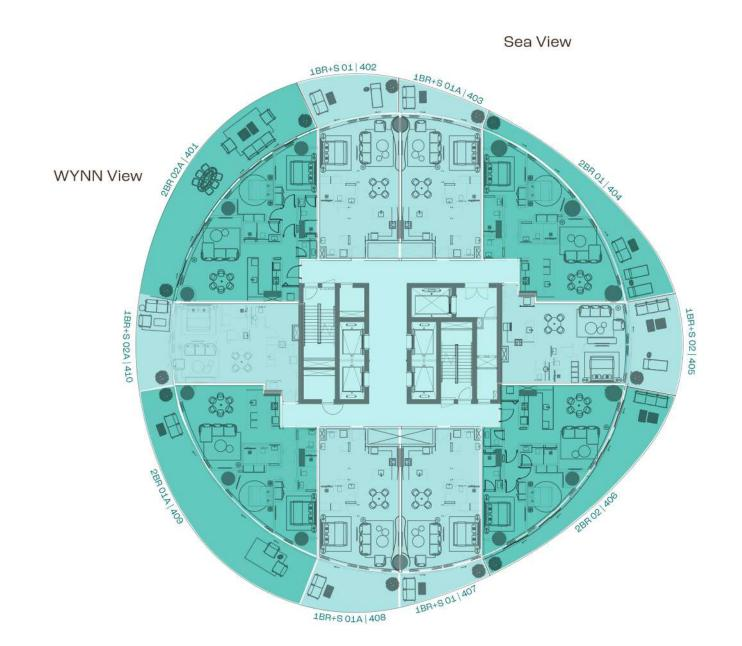
1 Bedroom + Study

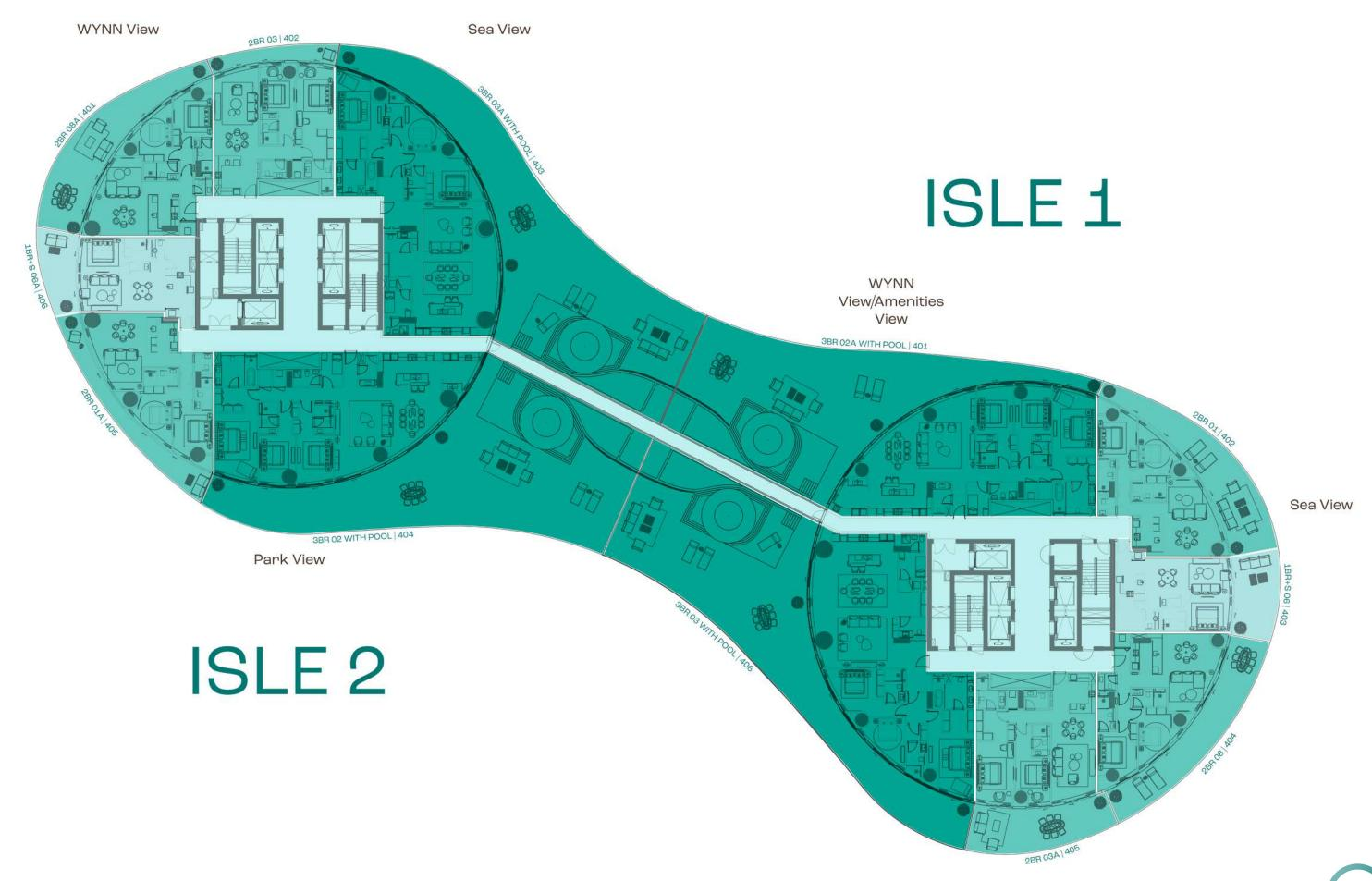
2 Bedroom

3 Bedroom + Maid




ISLE 3





2 Bedroom

3 Bedroom + Maid



ISLE 3

WYNN View Landscape View Landscape View

Landscape View

Landscape View

Park

View/Landscape

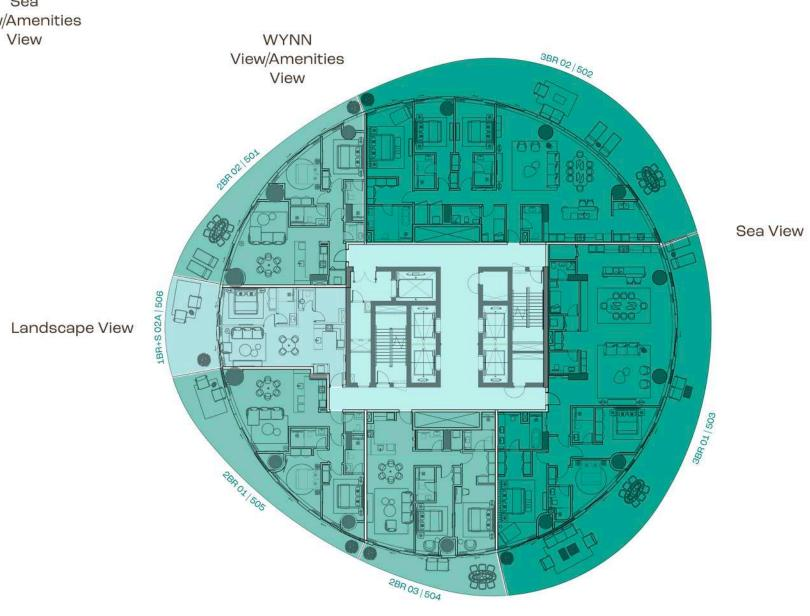
View

Park View

Park View

ISLE 2


ISLE 1



Park View



- 1 Bedroom + Study
 - 2 Bedroom
- 2 Bedroom + Maid
- 3 Bedroom + Maid



ISLE 3

WYNN View

ABR-S OLIA BOS


ABR

WYNN View Sea View ISLE 1 View/Amenities WYNN View/Amenities Landscape View Sea View Landscape View Park View Park View/Landscape View ISLE 2 Landscape View

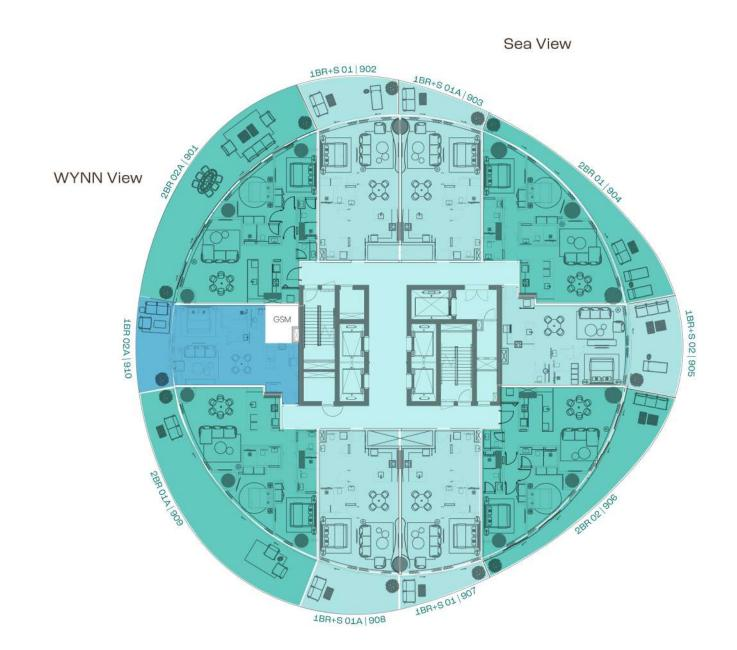
Park View

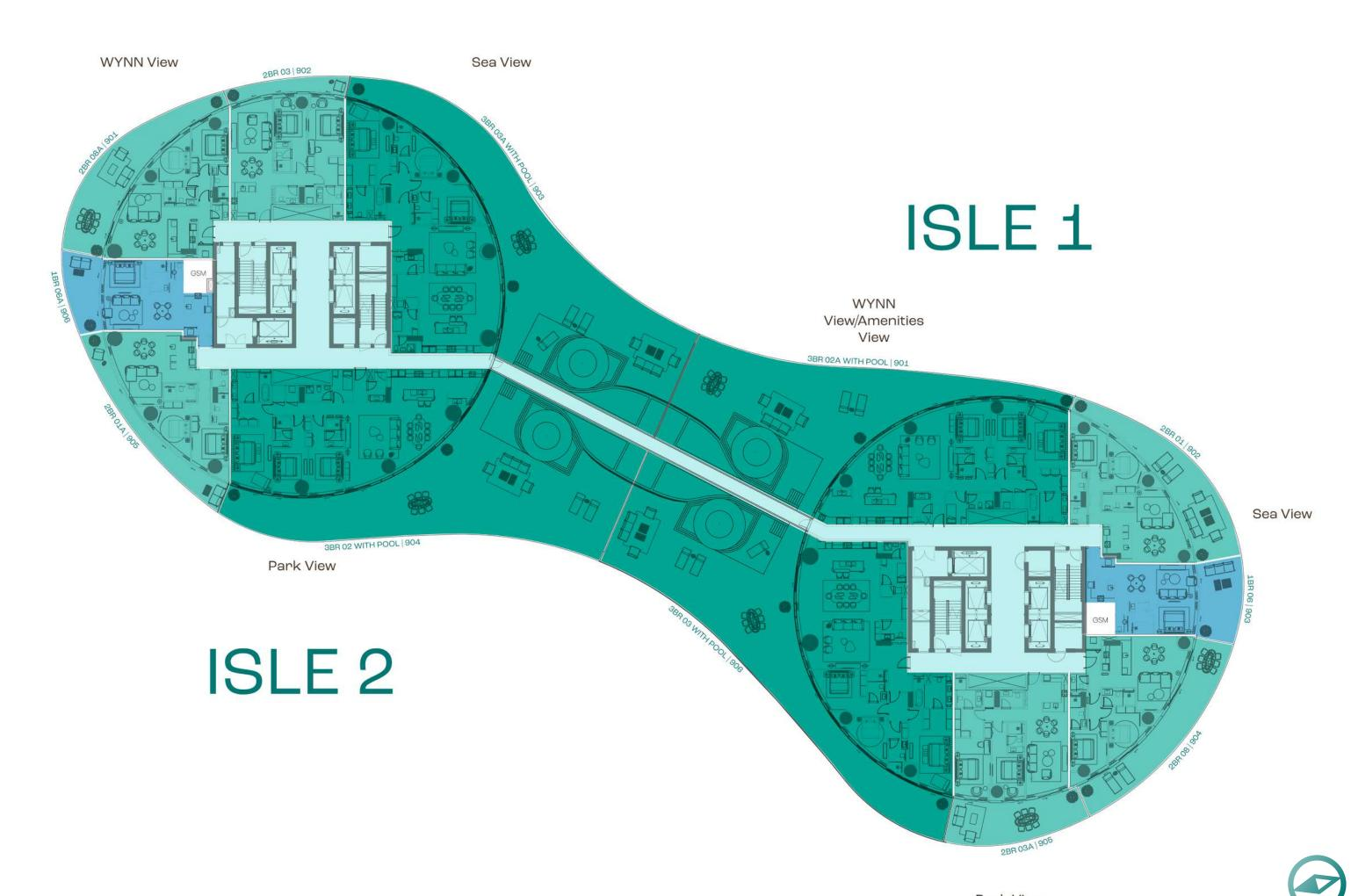


- 1 Bedroom
- 1 Bedroom + Study
 - 2 Bedroom
- 3 Bedroom + Maid




ISLE 3

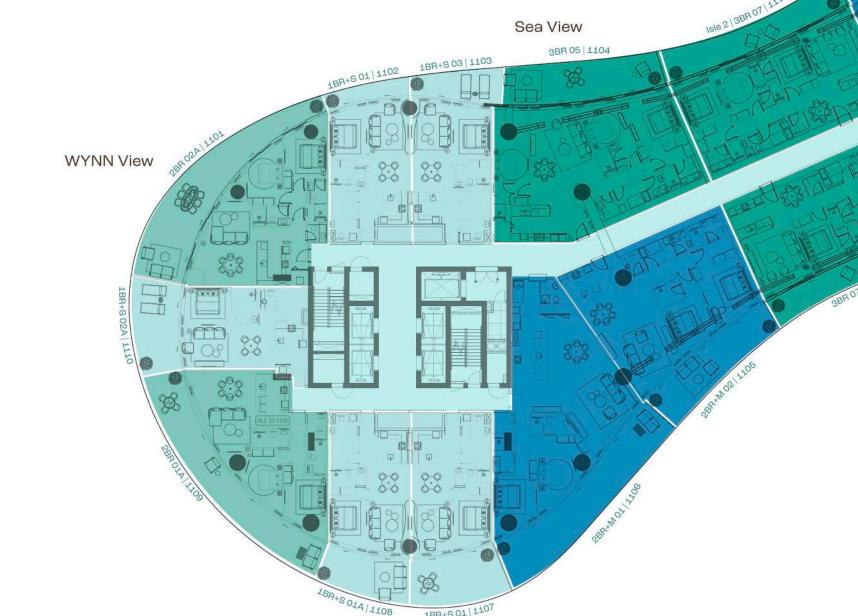




- 1 Bedroom + Study
 - 2 Bedroom
- 2 Bedroom + Maid
- 3 Bedroom + Maid







Sea View/Amenities View

Park View/Landscape View

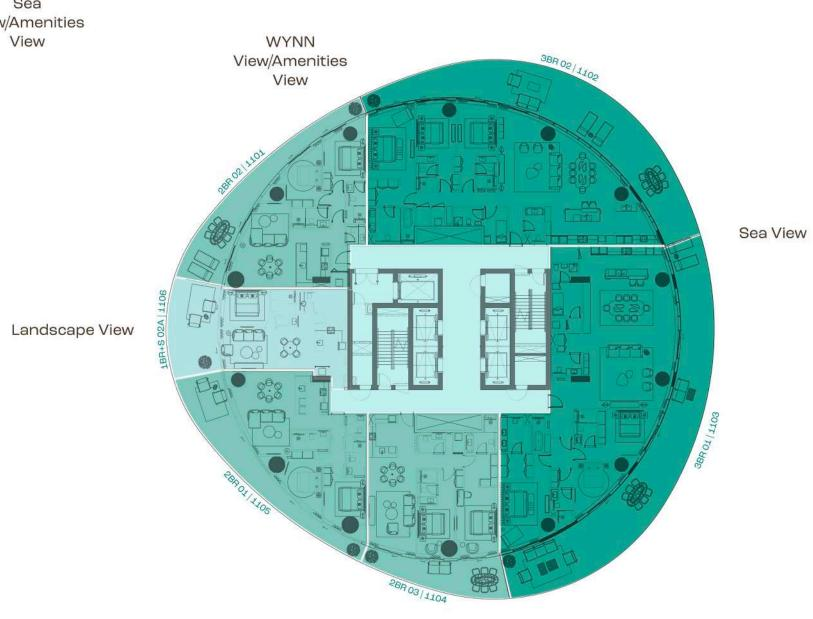
Park View/Landscape View

Sea View

WYNN View

ISLE 2

ISLE 1




Park View

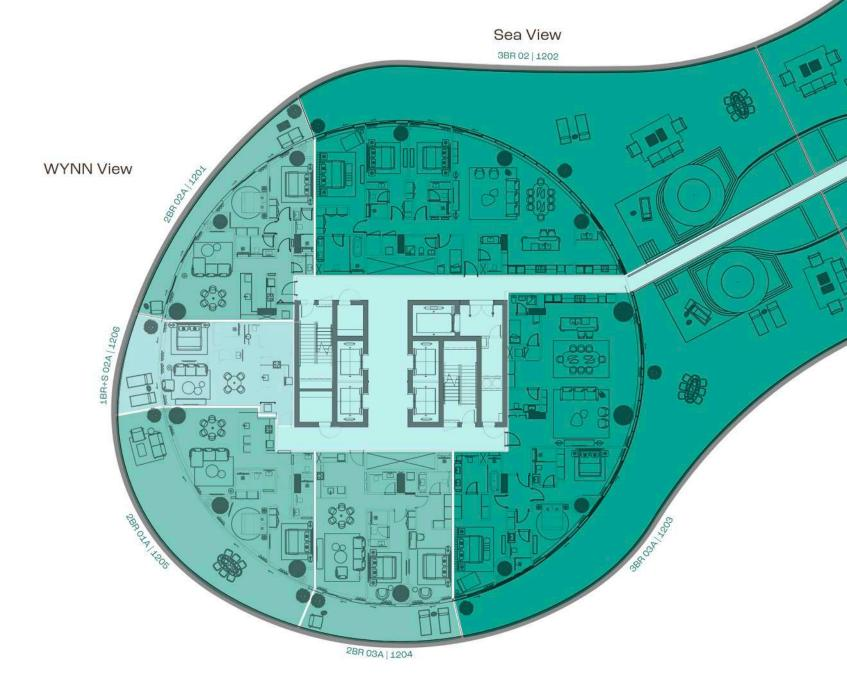


2 Bedroom

3 Bedroom + Maid



ISLE 3



Sea View

Sea View

View/Amenities View

Pank

View/Landscape
View

Pank View

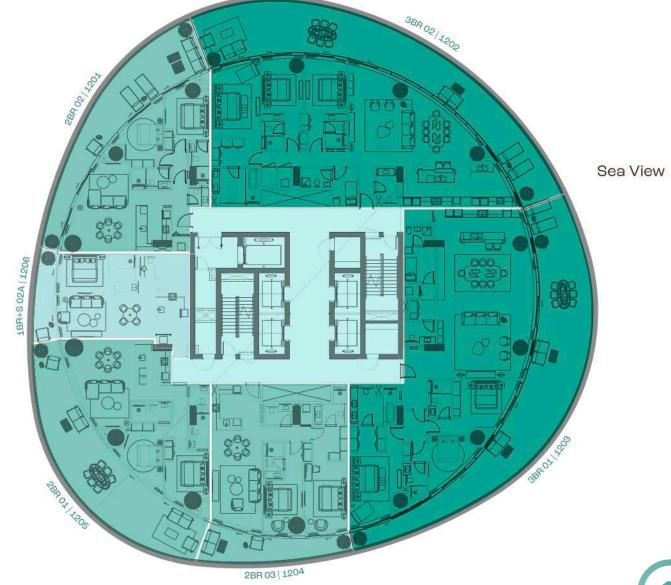
Pank View

ISLE 2

Landscape View

ISLE 1

WYNN View/Amenities View



Park View



1 Bedroom + Study Type 01 & 01A

Total Area	1,153 Sqft
Balcony Area	313 Sqft
Suite Area	840 Sqft

Available in:

Isle 1, Level 3
Isle 2, Levels 2 & 3, 5 to 8, 10 & 11, 13 & 14
Isle 3, Levels 2 to 11, 13 & 14



Living Room 3.3M X 5.2M Dining 3.3M X 2.6M Kitchen 2.6M X 2.7M Bedroom 3.1M X 5.5M Bathroom 3.1M X 1.6M Study Room 2.4M X 2.2M Powder Room 2.4M X 2.0M Laundry 0.9M X 0.8M

Balcony



1 Bedroom + Study Type 02 & 02A

Total Area	1,108 Sqft
Balcony Area	270 Sqft
Suite Area	838 Sqft

Available in:

Isle 1, Levels 2 & 3, 5 to 7, 10 to 14
Isle 2, Levels 2, 5 to 8, 10 to 14
Isle 3, Levels 2 to 7, 9 to 14



 1
 Living Room
 4.1M X 3.3M

 2
 Dining
 3.6M X 3.3M

 3
 Kitchen
 2.6M X 2.1M

 4
 Bedroom
 4.8M X 3.1M

 5
 Bathroom
 1.6M X 3.1M

 6
 Study Room
 2.5M X 2.9M

 7
 Powder Room
 1.3M X 1.6M

Laundry

Balcony



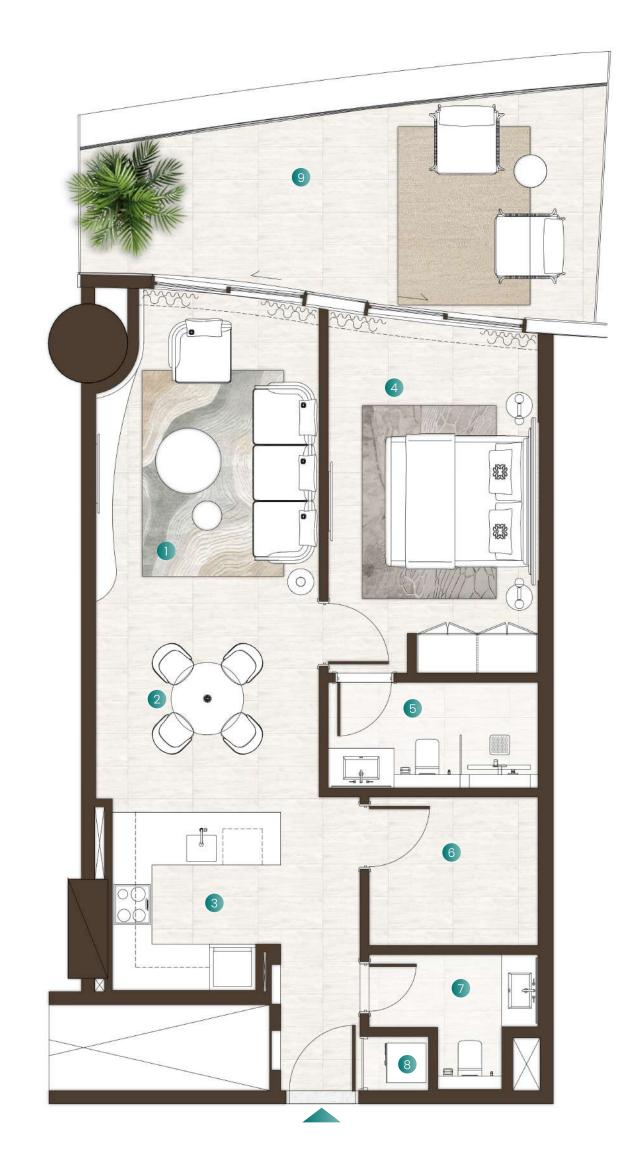
1.2M X 0.8M

1 Bedroom + Study Type 03 & 03A

Total Area	1,059 Sqft
Balcony Area	210 Sqft
Suite Area	848 Sqft

Available in:

Isle 1, Level 3
Isle 2, Levels 2 & 11
Isle 3, Levels 2 & 11



Living Room 3.3M X 5.1M Dining 3.3M X 2.7M Kitchen 2.5M X 2.7M Bedroom 3.1M X 5.5M Bathroom 3.1M X 1.6M Study Room 2.5M X 2.2M Powder Room 2.5M X 2.0M Laundry 1.0M X 0.8M Balcony



1 Bedroom + Study Type 05 & 05A

Total Area	1,334 Sqft
Balcony Area	366 Sqft
Suite Area	968 Sqft

Available in:

Isle 2, Level 3 Isle 3, Level 3



	Living Room	8.0M X 4.9M
2	Dining	2.3M X 3.3M
3	Kitchen	2.6M X 2.0M
4	Bedroom	4.9M X 3.1M
5	Bathroom	1.6M X 3.1M
6	Study Room	2.5M X 2.9M
7	Powder Room	1.3M X 1.8M

Laundry

Balcony



1.4M X 0.6M

1 Bedroom - Type 06 & 06A

Total Area	1,098 Sqft
Balcony Area	260 Sqft
Suite Area	837 Sqft

Available in:

Isle 1, Level 9
Isle 2, Level 9
Isle 3, Level 9



Living Room
 Dining
 3.6M X 3.3M
 Kitchen
 6M X 2.1M
 Bedroom
 Bathroom
 1.6M X 3.1M

1.3M X 1.8M

1.2M X 0.6M

8 Balcony

Laundry

Powder Room



2 Bedroom - Type 01 & 01A

Total Area	1,617 Sqft
Balcony Area	422 Sqft
Suite Area	1,195 Sqft

Available in:

Isle 1, Levels 2 to 7 9 to 14
Isle 2, Levels 2, 4 to 7, 9 to 14
Isle 3, Levels 2 to 14



Living Room 5.0M X 4.0M Dining 4.3M X 2.6M Kitchen 2.8M X 3.6M Master Bedroom 3.5M X 5.5M Master Bathroom 3.2M X 1.6M Bedroom 1 4.2M X 5.8M Bathroom 1 3.1M X 1.6M Powder Room 1.6M X 1.8M Balcony



2 Bedroom - Type 02 & 02A

Total Area	2,214 Sqft
Balcony Area	944 Sqft
Suite Area	1,269 Sqft

Available in:

Isle 1, Levels 2 & 3, 5 to 7, 10 to 14 Isle 2, Levels 2 & 3, 5 to 8, 10 to 14 Isle 3, Levels 2 to 14



- Living Room 4.8M X 3.9M Dining 4.3M X 3.0M Kitchen 2.8M X 3.6M Master Bedroom 3.5M X 6.3M Master Bathroom 1.6M X 3.3M Bedroom 1 4.3M X 5.7M Bathroom 1 3.1M X 1.6M Powder Room
- Balcony

Laundry



1.6M X 1.6M

1.4M X 1.1M

2 Bedroom - Type 03 & 03A

Total Area	2,067 Sqft
Balcony Area	715 Sqft
Suite Area	1,352 Sqft

Available in:

Isle 1, Levels 2, 4 to 14
Isle 2, Levels 4, 9, 12
Isle 3, Level 12



1	Living Room	4.0M X 5.4M
2	Dining	2.8M X 4.0M
3	Kitchen	2.4M X 3.6M
4	Master Bedroom	3.4M X 5.5M
5	Wardrobe	1.7M X 2.7M
6	Master Bathroom	2.6M X 3.1M
7	Bedroom 1	3.1M X 7.4M
8	Bathroom 1	1.4M X 2.9M
9	Powder Room	2.2M X 1.6M
10	Laundry	1.0M X 1.6M
	Balcony	



2 Bedroom - Type 08 & 08A

Total Area	1,986 Sqft
Balcony Area	728 Sqft
Suite Area	1,257 Sqft

Available in:

Isle 1, Levels 4 & 9
Isle 2, Levels 4 & 9



1	Living Room	4.5M X 4.1M
2	Dining	5.8M X 2.5M
3	Kitchen	2.8M X 3.6M
4	Master Bedroom	3.5M X 6.3M
5	Master Bathroom	1.6M X 3.2M
6	Bedroom 1	4.9M X 5.7M
7	Bathroom 1	3.1M X 1.6M
8	Powder Room	1.5M X 1.8M

Balcony



2 Bedroom - Type 09

Total Area	2,026 Sqft
Balcony Area	522 Sqft
Suite Area	1,504 Sqft

Available in:

Isle 2, First Level



	Living Room	4.3M X 5.7M
2	Dining	4.3M X 2.6M
3	Kitchen	3.6M X 3.3M
4	Master Bedroom	4.0M X 7.4M
5	Wardrobe	2.6M X 1.5M
6	Master Bathroom	2.6M X 3.2M
7	Bedroom 1	3.8M X 7.4M
8	Bathroom 1	1.8M X 2.6M
9	Powder Room	2.2M X 1.5M
10	Laundry	1.3M X 1.5M

Balcony



2 Bedroom + Maid + Study Type 01

Total Area	2,411 Sqft
Balcony Area	478 Sqft
Suite Area	1,932 Sqft

Available in:

Isle 1, Ground & First Level



	Living Room	4.7M X 5.4M
2	Dining	5.0M X 3.0M
3	Kitchen	5.0M X 3.0M
4	Master Bedroom	5.3M X 3.3M
5	Wardrobe	2.8M X 1.8M
6	Master Bathroom	2.8M X 3.0M
7	Bedroom 1	3.9M X 8.2M
8	Bathroom 1	1.7M X 2.9M
9	Bathroom 1 Powder Room	1.7M X 2.9M 1.8M X 2.1M
9	Powder Room Laundry	1.8M X 2.1M
9	Powder Room Laundry	1.8M X 2.1M 1.6M X 0.7M
9	Powder Room Laundry Study Room	1.8M X 2.1M 1.6M X 0.7M 4.1M X 4.2M



2 Bedroom + Maid + Study Type 02

Total Area	2,557 Sqft
Balcony Area	501 Sqft
Suite Area	2,056 Sqft

Available in:

Isle 1, Ground & First Level



	Living Room	4.6M X 5.3N
2	Dining	5.8M X 3.5N
3	Kitchen	3.9M X 3.0N
4	Master Bedroom	5.3M X 3.3N
5	Wardrobe	2.4M X 1.8M
6	Master Bathroom	2.0M X 3.3M
7	Bedroom 1	3.3M X 4.0N
8	Wardrobe	3.3M X 1.8M
9	Bathroom 1	1.8M X 3.5M
10	Powder Room	2.9M X 1.8M
	Laundry	1.0M X 0.9M
12	Study Room	3.7M X 6.0N
13	Maids Room	2.6M X 2.1M
14	Maids Bathroom	2.9M X 1.8M
15	Balcony	

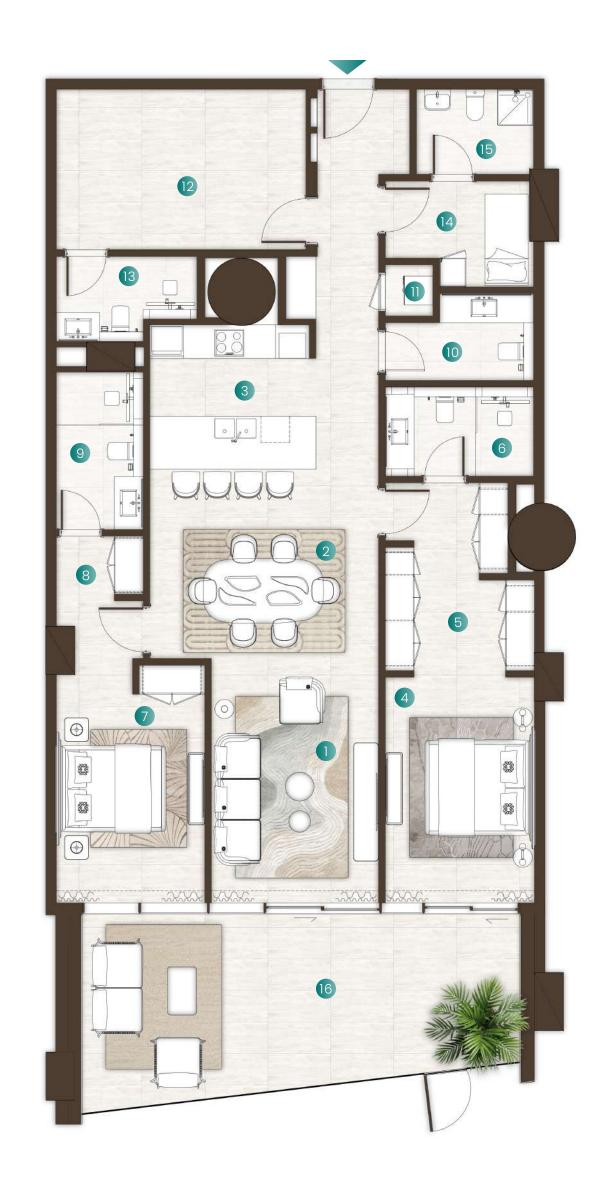


2 Bedroom + Maid + Study Type 03

Total Area	2,225 Sqft
Balcony Area	377 Sqft
Suite Area	1,847 Sqft

Available on:

Ground Level



	Living Room	3.4M X 5.0M
2	Dining	4.7M X 3.9M
3	Kitchen	3.4M X 3.0M
4	Master Bedroom	3.1M X 4.6M
5	Wardrobe	3.1M X 3.9M
6	Master Bathroom	3.0M X 1.8M
7	Bedroom 1	3.1M X 5.0M
8	Wardrobe	1.8M X 1.2M
9	Bathroom 1	1.8M X 3.2M
10	Powder Room	3.0M X 1.8M
	Laundry	0.9M X 1.0M
12	Study Room	5.1M X 3.3M
13	Bathroom	2.9M X 1.7M
14	Maids Room	2.4M X 1.7M
15	Maids Bathroom	2.4M X 1.7M
16	Balcony	

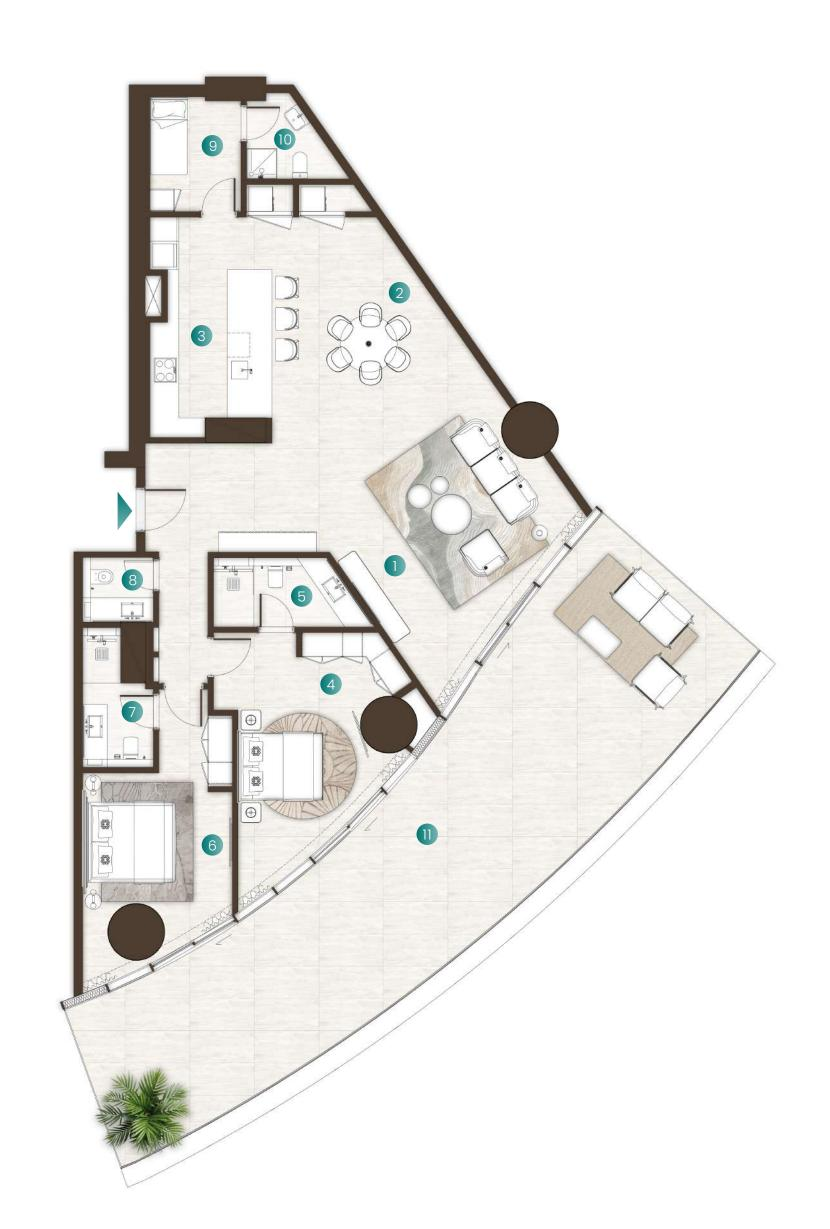


2 Bedroom + Maid Type 01 & 01A

Total Area	2,638 Sqft
Balcony Area	855 Sqft
Suite Area	1,783 Sqft

Available in:

Isle 1, Levels 3 & 8
Isle 2, Levels 2, 3, 8, & 11
Isle 3, Levels 2 & 11



Living Room 5.6M X 7.8M Dining 5.4M X 4.9M Kitchen 3.0M X 5.4M Master Bedroom 5.5M X 6.8M Master Bathroom 3.9M X 1.7M Bedroom 1 3.6M X 7.4M Bathroom 1 1.7M X 3.4M Powder Room 1.7M X 1.5M Maids Room 2.2M X 2.8M Maids Bathroom 2.5M X 2.1M Balcony



2 Bedroom + Maid Type 02 & 02A

Total Area	2,034 Sqft
Balcony Area	467 Sqft
Suite Area	1,566 Sqft

Available in:

Isle 1, Levels 3, 8, & 11 Isle 2, Levels 3, 8, & 11



	Living Room	5.9M X 6.9M
2	Dining	6.0M X 2.1M
3	Kitchen	3.7M X 3.1M
4	Master Bedroom	4.0M X 5.8M
5	Wardrobe	2.0M X 1.8M
6	Master Bathroom	2.9M X 1.8M
7	Bedroom 1	3.6M X 5.7M
8	Bathroom 1	2.2M X 2.0M
9	Powder Room	1.4M X 1.8M
10	Maids Room	2.8M X 1.8M
	Maids Bathroom	1.5M X 1.8M

Balcony



2 Bedroom + Maid Type 04 & 04A

Total Area	1,108 Sqft
Balcony Area	270 Sqft
Suite Area	838 Sqft

Available in:

Isle 2, Level 2 Isle 3, Level 2



	Living Room	5.4M X 6.1M
2	Dining	6.2M X 2.3M
3	Kitchen	4.4M X 3.1M
4	Master Bedroom	4.3M X 5.9M
5	Wardrobe	2.4M X 1.8M
6	Master Bathroom	3.1M X 1.8M
7	Bedroom 1	3.4M X 6.2M
8	Bathroom 1	2.0M X 2.0M
9	Powder Room	2.3M X 1.8M
10	Maids Room	2.8M X 1.8M
	Maids Bathroom	1.5M X 1.8M

Balcony



3 Bedroom + Maid Type 01

Total Area	4,077 Sqft
Balcony Area	1,262 Sqft
Suite Area	2,815 Sqft

Available in:

Isle 1 - Levels 2, 5 to 8, 10, 12 to 14



	Living Room	6.3M X 10.4M
2	Dining	7.9M X 4.2M
3	Kitchen	7.6M X 3.0M
4	Master Bedroom	4.1M X 7.3M
5	Wardrobe	2.7M X 2.0M
6	Master Bathroom	3.7M X 3.1M
7	Bedroom 1	4.4M X 4.9M
8	Wardrobe	2.0M X 1.5M
9	Bathroom 1	1.8M X 2.8M
10	Bedroom 2	7.5M X 4.3M
	Bathroom 2	1.8M X 3.0M
12	Powder Room	2.5M X 1.8M
13	Wardrobe	2.1M X 1.6M
14	Laundry	0.9M X 0.8M
15	Maid Room	2.8M X 2.5M
16	Maid Bathroom	2.2M X 1.5M
17	Storage	2.2M X 1.2M
18	Balcony	



3 Bedroom + Maid + Pool Type 01

Total Area	XXX
Balcony Area	XXX
Suite Area	XXX

Available in:

Isle 2 - First Level



Living Room 6.3M X 10.4M Dining 7.9M X 4.2M Kitchen 7.6M X 3.0M Master Bedroom 4.1M X 7.3M Wardrobe 2.7M X 2.0M Master Bathroom 3.7M X 3.1M Bedroom 1 4.4M X 4.9M Bathroom 1 1.8M X 2.8M Bedroom 2 7.5M X 4.3M Bathroom 2 1.8M X 3.0M Powder Room 2.5M X 1.8M Wardrobe 2.1M X 1.6M 0.9M X 0.8M Laundry Maid Room 2.8M X 2.5M Maid Bathroom 2.2M X 1.5M Storage 2.2M X 1.2M

17 Balcony

3 Bedroom + Maid + Pool Type 02

Total Area	3,800 Saft
Balcony Area	1,240 Sqft
Suite Area	2,559 Sqft

Available in:

Isle 1 - Levels 2, 5 to 7, 10 to 14 Isle 3, Level 3



	Living Room	5.3M X 7.3M
2	Dining	5.0M X 5.7M
3	Kitchen	5.3M X 3.1M
4	Working Kitchen	3.8M X 3.4M
5	Master Bedroom	3.9M X 6.4M
6	Wardrobe	2.1M X 2.5M
7	Master Bathroom	3.9M X 3.0M
8	Bedroom 1	3.3M X 4.5M
9	Bathroom 1	1.7M X 2.9M
10	Bedroom 2	3.3M X 4.5M
	Bathroom 2	1.7M X 2.6M
12	Powder Room	1.7M X 3.0M
13	Maids Room	2.0M X 3.0M
14	Maids Bathroom	2.4M X 1.5M
15	Laundry	1.0M X 1.6M
16	Storage	1.1M X 1.6M
17	Balcony	



3 Bedroom + Maid + Pool Type 02 & 02A

Total Area	6,318 Saft
Balcony Area	3,772 Sqft
Suite Area	2,546 Sqft

Available in:

Isle 1 - Levels 4 & 9
Isle 2, Levels 4, 9, & 12
Isle 3, Level 12



	Living Room	5.3M X 7.3M
2	Dining	5.0M X 5.7M
3	Kitchen	5.3M X 3.1M
4	Working Kitchen	3.8M X 3.4M
5	Master Bedroom	3.9M X 6.4M
6	Wardrobe	2.1M X 2.5M
7	Master Bathroom	3.9M X 3.0M
8	Bedroom 1	3.3M X 4.5M
9	Bathroom 1	1.7M X 2.9M
10	Bedroom 2	3.3M X 4.5M
	Bathroom 2	1.7M X 2.6M
12	Powder Room	1.7M X 3.0M
13	Maids Room	2.0M X 3.0M
14	Maids Bathroom	2.4M X 1.5M
15	Laundry	1.0M X 1.6M
16	Storage	1.1M X 1.6M
17	Balcony	



3 Bedroom + Maid + Pool Type 03 & 03A

Total Area	6,116 Saft
Balcony Area	3,459 Sqft
Suite Area	2,656 Sqft

Available in:

Isle 1 - Levels 4 & 9
Isle 2, Levels 4, 9, & 12
Isle 3, Level 12



	Living Room	9.9M X 4.7M
2	Dining	8.0M X 3.8M
3	Kitchen	6.2M X 2.9M
4	Wardrobe	2.7M X 2.2M
5	Master Bedroom	4.1M X 6.2M
6	Wardrobe	2.8M X 2.0M
7	Master Bathroom	3.7M X 3.1M
8	Bedroom 1	4.4M X 4.9M
9	Wardrobe	2.0M X 1.4M
10	Bathroom 1	1.8M X 3.1M
	Bedroom 2	7.5M X 4.3M
12	Bathroom 2	1.8M X 3.0M
13	Powder Room	2.5M X 1.8M
14	Maids Room	2.5M X 2.3M
15	Maids Bathroom	2.2M X 1.4M
16	Laundry	0.7M X 1.0M
17	Balcony	



3 Bedroom + Maid Type 04

Total Area	3,904 Sqft
Balcony Area	1,348 Sqft
Suite Area	2,555 Sqft

Available in:

Isle 2 - Level 3



	Living Room	4.9M X 7.1M
2	Dining	4.6M X 5.3M
3	Kitchen	5.0M X 3.3M
4	Working Kitchen	4.2M X 3.3M
5	Master Bedroom	3.9M X 8.5M
6	Wardrobe	2.5M X 1.8M
7	Master Bathroom	3.8M X 3.1M
8	Bedroom 1	3.3M X 4.2M
9	Bathroom 1	1.7M X 3.0M
10	Bedroom 2	3.3M X 4.4M
	Bathroom 2	1.7M X 2.6M
12	Powder Room	1.5M X 3.1M
13	Maids Room	2.0M X 3.1M
14	Maids Bathroom	2.3M X 1.6M
15	Laundry	1.0M X 1.8M
16	Storage	1.1M X 1.8M
17	Balcony	



3 Bedroom + Maid Type 05

Total Area	3,936 Sqft
Balcony Area	1,370 Sqft
Suite Area	2,565 Sqft

Available in:

Isle 1 - Level 8



	Living Room	5.3M X 7.3M
2	Dining	5.0M X 5.7M
3	Kitchen	5.3M X 3.1M
4	Working Kitchen	3.8M X 3.4M
5	Master Bedroom	3.9M X 6.4M
6	Wardrobe	2.1M X 2.5M
7	Master Bathroom	3.9M X 3.0M
8	Bedroom 1	3.3M X 4.5M
9	Bathroom 1	1.7M X 2.9M
10	Bedroom 2	3.3M X 4.5M
	Bathroom 2	1.7M X 2.6M
12	Powder Room	1.7M X 3.0M
13	Maids Room	2.0M X 3.0M
14	Maids Bathroom	2.4M X 1.5M
15	Laundry	1.0M X 1.6M
16	Storage	1.1M X 1.6M
17	Balcony	



3 Bedroom + Maid Type 06 & 06A

Total Area	2,562 Sqft
Balcony Area	660 Sqft
Suite Area	1,901 Sqft

Available in:

Isle 1 - Levels 3 & 8 Isle 2, Levels 3 & 8



	Living Room	4.7M X 6.7M
2	Dining	3.3M X 3.2M
3	Kitchen	4.6M X 3.0M
4	Master Bedroom	4.0M X 5.7M
5	Wardrobe	2.0M X 1.8M
6	Master Bathroom	3.0M X 1.8M
7	Bedroom 1	3.4M X 5.9M
8	Bathroom 1	2.0M X 2.2M
9	Bedroom 2	3.0M X 8.1M
10	Bathroom 2	1.6M X 3.2M
	Powder Room	1.5M X 1.8M
12	Maids Room	2.8M X 1.8M
13	Maids Bathroom	1.5M X 1.8M
14	Laundry	1.4M X 1.6M
15	Balcony	



3 Bedroom + Maid Type 07 & 07A

Total Area	1,918 Saft
Balcony Area	418 Sqft
Suite Area	1,500 Sqft

Available in:

Isle 2, Levels 3, 8 & 11



	Living Room	4.4M X 5.2M
2	Dining	2.3M X 3.0M
3	Kitchen	3.0M X 2.8M
4	Master Bedroom	3.2M X 6.2M
5	Wardrobe	1.8M X 1.8M
6	Master Bathroom	3.2M X 1.7M
7	Bedroom 1	3.0M X 4.7M
8	Bathroom 1	2.0M X 1.8M
9	Bedroom 2	3.0M X 4.6M
10	Bathroom 2	2.0M X 1.8M
	Powder Room	1.4M X 1.7M
12	Maids Room	2.6M X 1.6M
13	Maids Bathroom	1.5M X 1.6M
14	Balcony	



3 Bedroom + Maid Type 08

Total Area	2,527 Sqft
Balcony Area	564 Sqft
Suite Area	1,963 Sqft

Available in:

Isle 2, Level 2 Isle 3, Level 2



	Living Room	5.5M X 6.9M
2	Kitchen	3.1M X 4.6M
3	Master Bedroom	4.2M X 5.6M
4	Wardrobe	2.4M X 1.7M
5	Master Bathroom	3.1M X 1.8M
6	Bedroom 1	3.4M X 6.2M
7	Bathroom 1	2.0M X 2.3M
8	Bedroom 2	3.0M X 6.2M
9	Bathroom 2	1.6M X 3.0M
10	Powder Room	2.2M X 1.8M
	Maids Room	2.8M X 1.8M
12	Maids Bathroom	1.5M X 1.8M
13	Laundry	1.4M X 1.4M
14	Balcony	



3 Bedroom + Maid Type 09

Total Area	2,031 Sqft
Balcony Area	463 Sqft
Suite Area	1,567 Sqft

Available in: Isle 2, Level 2



	Living Room	4.8M X 5.8M
2	Dining	3.5M X 4.0M
3	Kitchen	3.4M X 2.8M
4	Master Bedroom	3.3M X 6.7M
5	Wardrobe	2.0M X 1.8M
6	Master Bathroom	3.3M X 1.7M
7	Bedroom 1	3.0M X 4.2M
8	Bathroom 1	1.7M X 2.3M
9	Bedroom 2	4.9M X 5.2M
10	Bathroom 2	1.7M X 2.3M
	Maids Room	2.8M X 1.6M
12	Maids Bathroom	1.5M X 1.6M
13	Balcony	

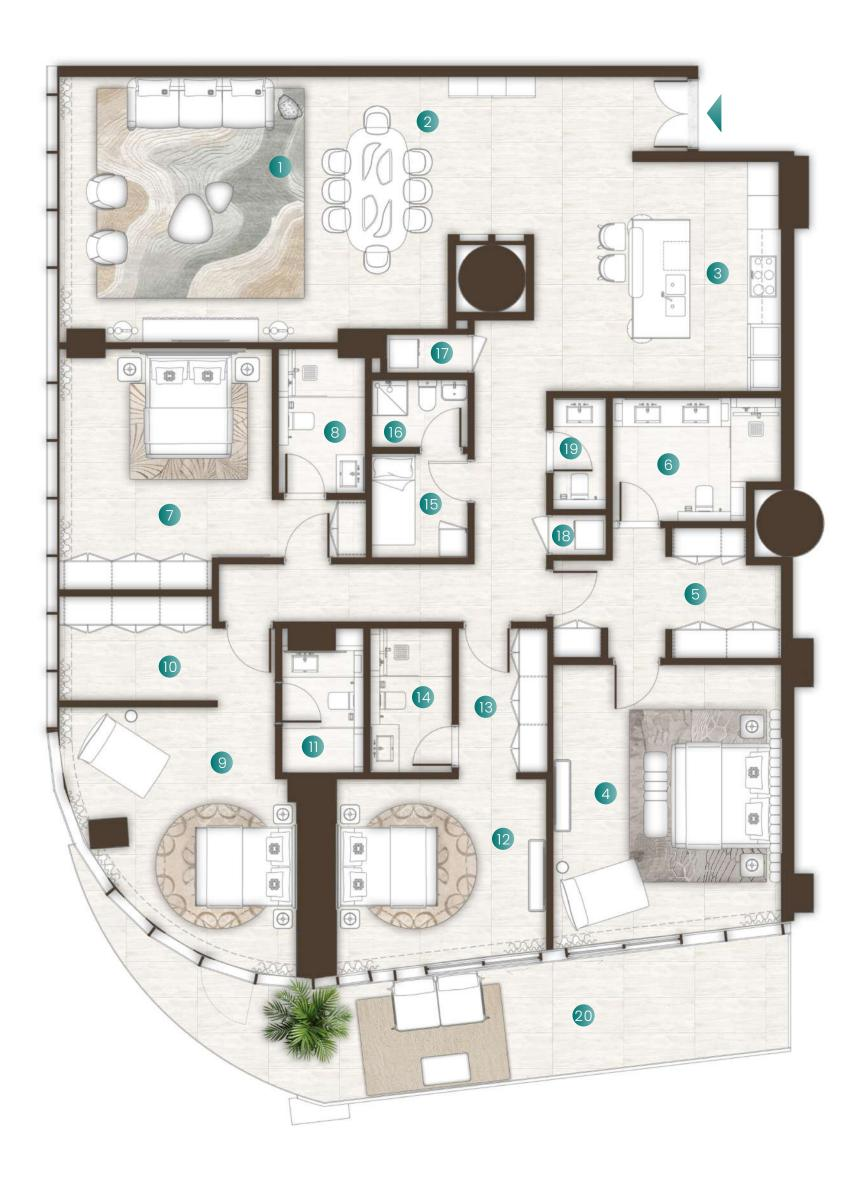


4 Bedroom + Maid Type 01

Total Area	3,337 Sqft
Balcony Area	341 Sqft
Suite Area	2,996 Sqft

Available in:

Isle 1 - First Level



	Living Room	5.0M X 5.5M
2	Dining	2.6M X 5.2M
3	Kitchen	3.1M X 4.7M
4	Master Bedroom	5.9M X 4.7M
5	Wardrobe	4.7M X 2.7M
6	Master Bathroom	3.5M X 2.5M
7	Bedroom 1	4.4M X 4.3M
8	Bathroom 1	1.8M X 2.8M
9	Bedroom 2	4.9M X 5.6M
10	Wardrobe	3.1M X 2.1M
	Bathroom 2	1.7M X 2.5M
12	Bedroom 3	4.9M X 4.0M
13	Wardrobe	1.8M X 3.0M
14	Bathroom 3	1.7M X 3.0M
15	Maid Room	2.0M X 2.1M
16	Maid Bathroom	2.0M X 1.4M
17	Laundry 1	1.8M X 0.7M
18	Laundry 2	1.2M X 0.8M
19	Powder Room	1.1M X 2.3M
20	Balcony	



Chalet - Type 01

Total Area	2,400 Sqft
Balcony Area	757 Sqft
Suite Area	1,643 Sqft

Available in:

Isle 3 - First Level



	Living Room	5.0M X 3.8M
2	Dining & Kitchen	5.9M X 2.9M
3	Master Bedroom	4.2M X 7.4M
4	Wardrobe	2.6M X 2.0M
5	Master Bathroom	2.6M X 1.6M
6	Bedroom 1	3.0M X 6.9M
7	Bathroom	1.8M X 3.1M
8	Maids Room	4.3M X 2.2M
9	Maids Bathroom	1.6M X 2.2M
10	Powder Room	2.1M X 3.0M
	Laundry	2.5M X 0.9M
12	Store	1.3M X 1.9M

Balcony

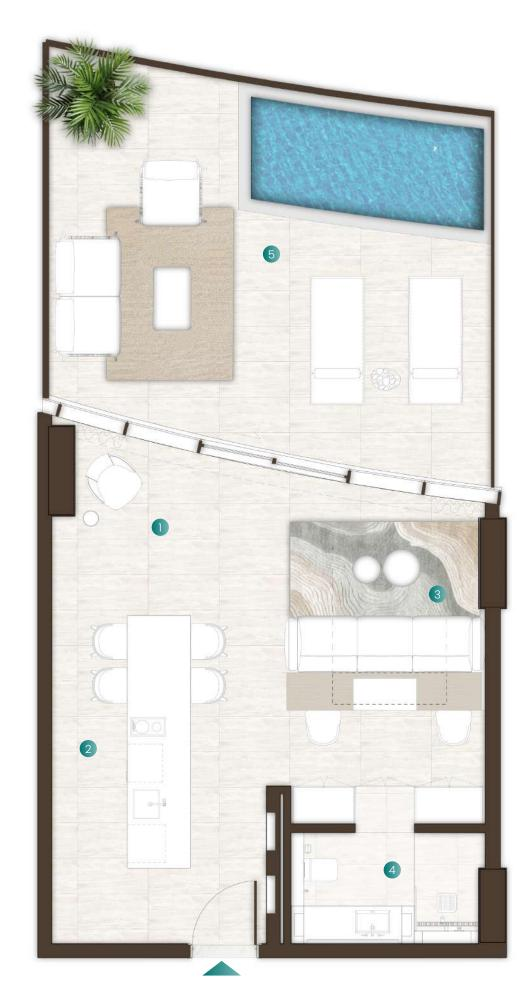


Chalet - Type 02

Total Area	1,019 Sqft
Balcony Area	438 Sqft
Suite Area	580 Sqft

Available in:

Isle 3 - First Level





- 1 Living Room 3.4M X 3.0M
- 2 Kitchen 3.4M X 5.2M
- 3 Functional Bed 4.2M X 3.4M
- 4 Bathroom 3.0M X 1.7M
- 5 Balcony



Chalet - Type 03

Total Area	1,157 Sqft
Balcony Area	534 Sqft
Suite Area	622 Sqft

Available in:

Isle 3 - First Level



- 1 Living Room 4.7M X 4.7M
- Kitchen 3.4M X 6.5M
- Bathroom 2.9M X 1.7M
- 4 Functional Bed
- 5 Balcony



Chalet - Type 04

Total Area	1,526 Sqft
Balcony Area	636 Sqft
Suite Area	889 Sqft

Available in:

Isle 2 - First Level



	Living Room	4.6M X 3.0M
2	Kitchen	3.2M X 4.4M
3	Master Bedroom	3.6M X 1.5M
4	Wardrobe	2.5M X 1.5M
5	Master Bathroom	2.4M X 2.5M
6	Foyer	2.7M X 3.5M
7	Bathroom	2.3M X 2.0M

Balcony



Chalet - Type 05

Total Area	2026 Sqft
Balcony Area	522 Sqft
Suite Area	1504 Sqft

Available in:

Isle 2 - First Level



1 Living Room 5.1M X 5.5M
2 Dining & Kitchen 5.8M X 2.9M
3 Master Bedroom 3.6M X 4.0M
4 Wardrobe 3.4M X 2.0M
5 Bathroom 2.9M X 2.2M
6 Powder Room 1.5M X 2.4M
7 Laundry 1.5M X 2.0M

Balcony

