



APARTMENT TYPE A1

LEVELS:GR

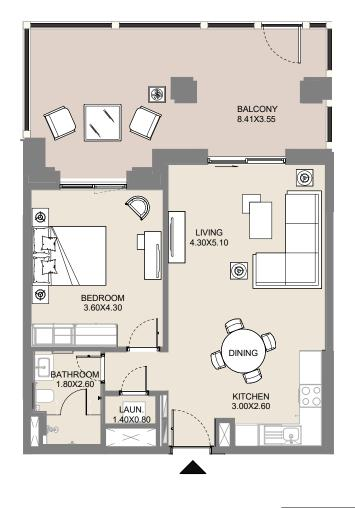












	UNIT No.	SUITE	AREA	BALCON	IY AREA	TOTAL AREA		
	G01	SQM SQFT		SQM	SQFT	SQM	SQFT	
		60.45	650.68	30.92	332.82	91.37	983.50	



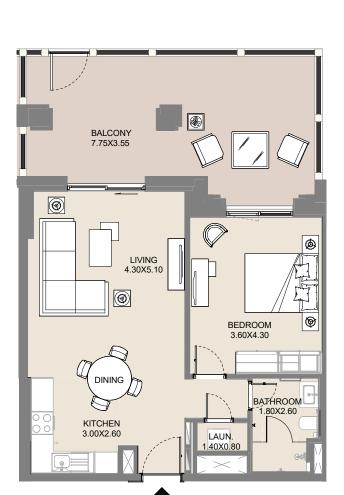
APARTMENT TYPE A1

LEVELS:GR









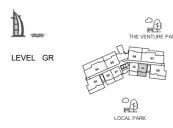
	UNIT No.	SUITE	AREA	BALCON	IY AREA	TOTAL AREA		
	G02	SQM	SQFT	SQM	SQFT	SQM	SQFT	
		61.09	657.57	30.42	327.44	91.51	985.01	

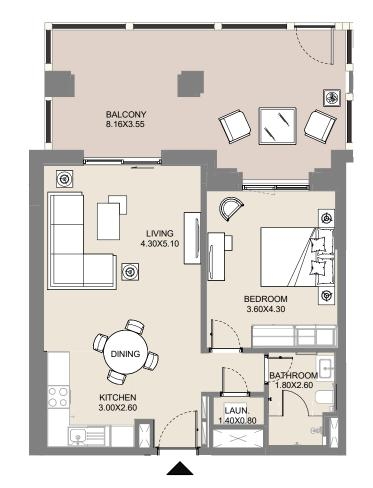


1 BEDROOM

APARTMENT TYPE A1 LEVELS:GR







	UNIT No.	SUITE	AREA	BALCON	IY AREA	TOTAL AREA		
	G09	SQM	SQFT	SQM	SQFT	SQM	SQFT	
		61.24	659.18	30.97	333.36	92.21	992.54	



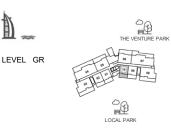
Lamaa

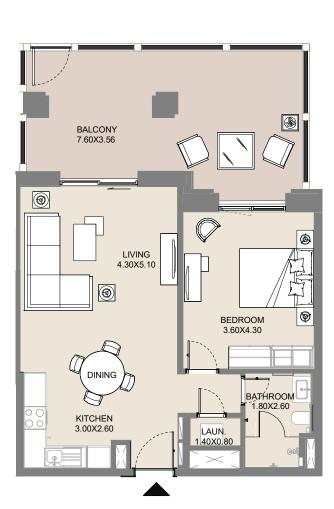


APARTMENT TYPE A1

LEVELS:GR







	UNIT No.	SUITE	AREA	BALCON	IY AREA	TOTAL AREA		
	G10	SQM	SQFT	SQM	SQFT	SQM	SQFT	
		60.31	649.17	29.25	314.84	89.56	964.02	



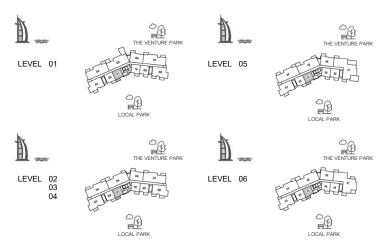
Lamaa

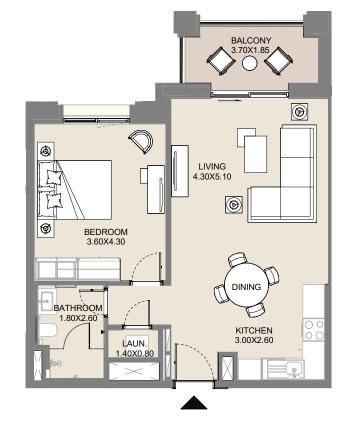
1 BEDROOM

APARTMENT TYPE A1

LEVELS:1,2,3,4,5,6









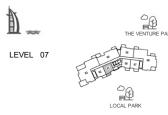
UNIT No.	SUITE	AREA	BALCON	IY AREA	TOTAL AREA			
404 004 004	SQM	SQFT	SQM	SQFT		SQM	SQFT	
101-201-301 401-501-601	60.45	650.68	7.45	80.19	Min.	67.90	730.87	
	60.46	650.79	7.96	85.68	Max.	68.42	736.47	

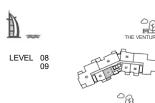


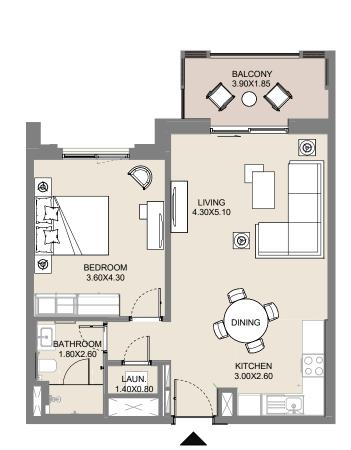
APARTMENT TYPE A1

LEVELS:7,8,9









	UNIT No.	SUITE	SUITE AREA BALCONY		IY AREA	TOTAL ARI		ΕA
	701-801-901	SQM	SQFT	SQM	SQFT		SQM	SQFT
		60.46	650.79	7.84	84.39	Min.	68.30	735.18
		60.45	650.68	7.86	84.60	Max.	68.31	735.28



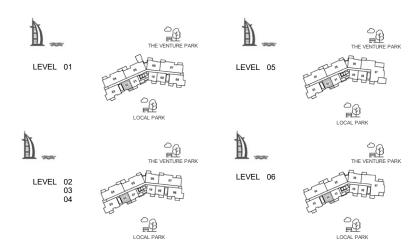
Lamaa


1 BEDROOM

APARTMENT TYPE A1

LEVELS:1,2,3,4,5,6







LIVING

4.30X5.10

3.00X2.60

BEDROOM

3.60X4.30

UNIT No.	SUITE	AREA	BALCON	IY AREA	TOTAL AREA			
102-202-302 402-502-602	SQM	SQFT	SQM	SQFT	SQM		SQFT	
	61.07	657.35	7.42	79.87	Min.	68.49	737.22	
	61.07	657.35	7.94	85.47	Max.	69.01	742.82	

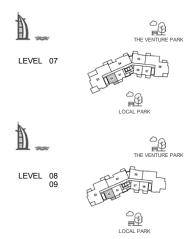


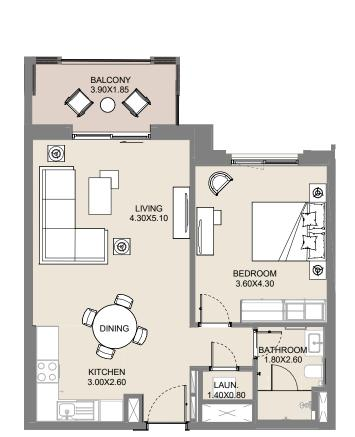


APARTMENT TYPE A1

LEVELS:7,8,9







UNIT No.	SUITE AREA		BALCON	IY AREA	TOTAL AREA		
	SQM	SQFT	SQM	SQFT		SQM	SQFT
702-802-902	61.05	657.14	7.84	84.39	Min.	68.89	741.53
	61.07	657.35	7.85	84.50	Max.	68.92	741.85



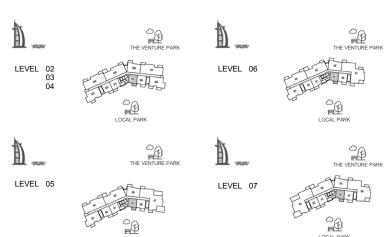
Lamaa

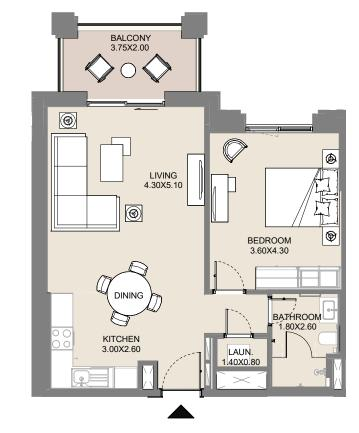
1 BEDROOM

APARTMENT TYPE A1

LEVELS:2,3,4,5,6,7







UNIT No.	SUITE AREA		BALCON	IY AREA	TOTAL AREA		
210-310-410	SQM	SQM SQFT SQI		SQFT	SQM	SQFT	
509-609-708	60.31	649.21	8.19	88.11	68.50	737.32	

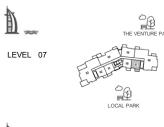


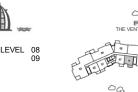


APARTMENT TYPE A1

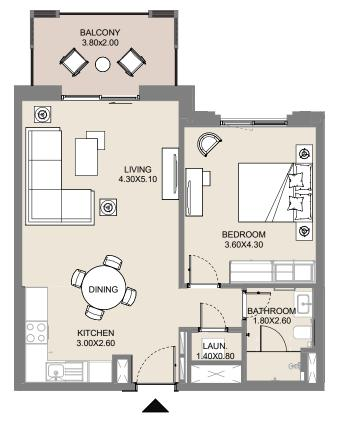
LEVELS:7,8,9











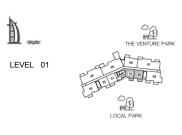
UNIT No.	SUITE AREA		BALCONY AREA		TOTAL AREA		
	SQM	SQFT	SQM	SQFT		SQM	SQFT
707-806-906	61.15	658.21	8.39	90.31	Min.	69.54	748.52
	61.24	659.18	8.39	90.31	Max.	69.63	749.49

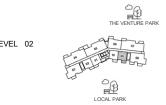


APARTMENT TYPE A1

LEVELS:1,2











UNIT No.	SUITE	AREA	BALCON	IY AREA	TOTAL AREA		
	SQM	SQFT	SQM	SQFT	SQFT S		SQFT
109-110-209	60.31	649.17	7.71	82.99	Min.	68.02	732.16
	61.24	659.18	7.71	82.99	Max.	68.95	742.17

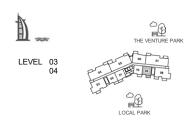




APARTMENT TYPE A1

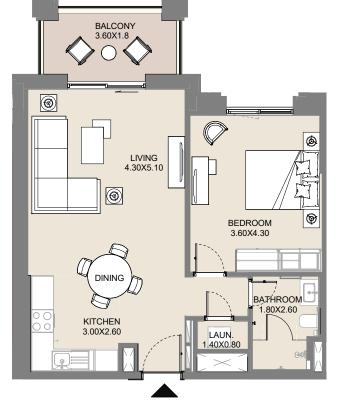
LEVELS:3,4,5,6











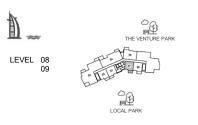
UNIT No.	UNIT No. SUITE			BALCONY AREA TOT		
309-409-508-608	SQM	SQFT	SQM	SQFT	SQM	SQFT
	61.24	659.18	8.19	88.16	69.43	747.34



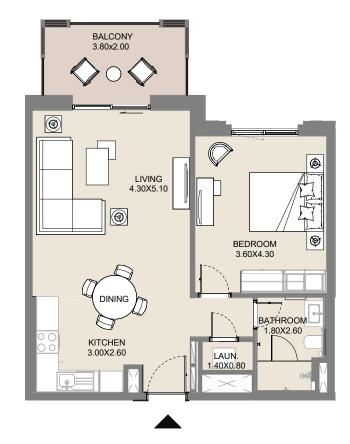
APARTMENT TYPE A1

LEVELS:8,9









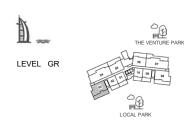
UNIT No.	SUITE	AREA	BALCON	IY AREA	T	TOTAL AREA	
	SQM	SQFT	SQM	SQFT		SQM	SQFT
807-907	60.31	649.17	8.39	90.31	Min.	68.70	739.48
	60.45	650.68	8.39	90.31	Max.	68.84	740.99

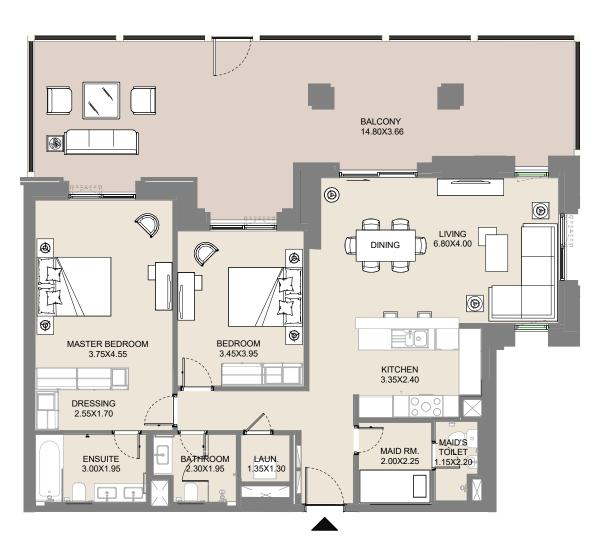




APARTMENT TYPE B1 LEVELS:GR







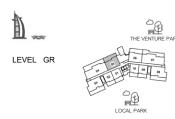
UNIT No.	SUITE	AREA	BALCON	IY AREA	TOTAL AREA		
G03	SQM	SQFT	SQM	SQFT	SQM	SQFT	
	111.86	1204.05	58.43	628.94	170.29	1832.99	

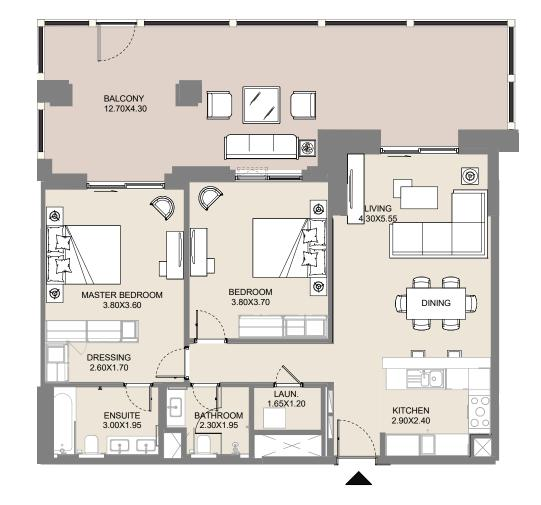


Lamaa

APARTMENT TYPE A7
LEVELS:GR







UNIT No.	SUITE	AREA	BALCON	IY AREA	TOTAL AREA		
G05	SQM	SQFT	SQM	SQFT	SQM	SQFT	
905	94.85	1020.96	48.02	516.88	142.87	1537.84	



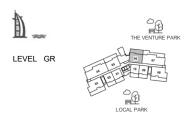


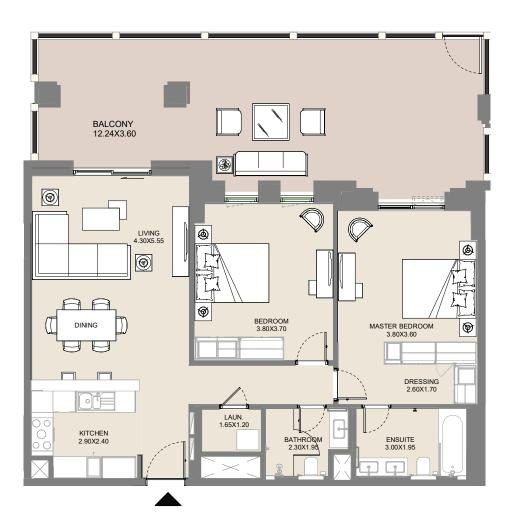


APARTMENT TYPE A1

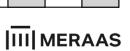
LEVELS:GR







	UNIT No.	SUITE	AREA	BALCON	IY AREA	TOTAL AREA		
	G06	SQM	SQFT	SQM	SQFT	SQM	SQFT	
l	900	95.26	1025.37	49.47	532.49	144.73	1557.86	

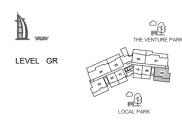


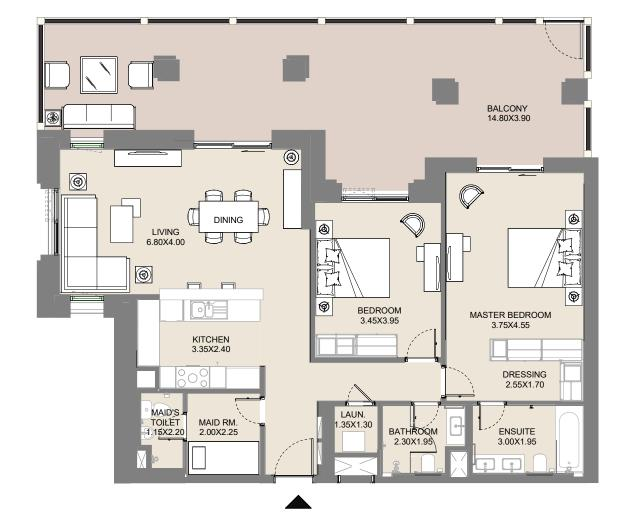
Lamaa

2 BEDROOM

APARTMENT TYPE B2 LEVELS:GR







	UNIT No.	SUITE	AREA	BALCON	IY AREA	TOTAL AREA		
	G08	SQM	SQFT	SQM	SQFT	SQM	SQFT	
		111.52	1200.39	54.42	585.77	165.94	1786.16	

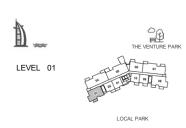


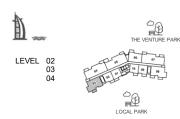


APARTMENT TYPE B1

LEVELS:1,2,3,4









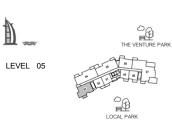
UNIT No.	SUITE	AREA	BALCON	IY AREA	TOTAL ARE		ΕA
400.000	SQM	SQFT	SQM	SQFT		SQM	SQFT
103-203 303-403	111.90	1204.48	7.59	81.70	Min.	119.49	1286.18
	111.92	1204.67	8.06	86.76	Max.	119.98	1291.43

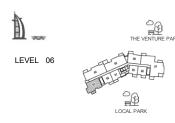
2 BEDROOM

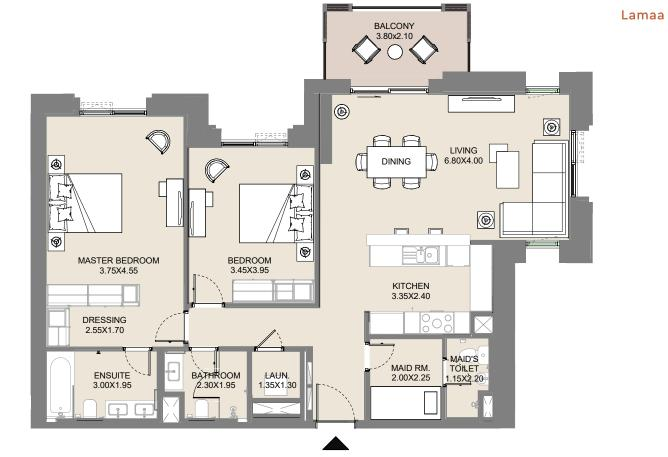
APARTMENT TYPE B1

LEVELS:5,6









UNIT No.	SUITE AREA		BALCON	IY AREA	TOTAL AREA		
503-603	SQM	SQFT	SQM SQFT		SQM	SQFT	
	111.91	1204.59	8.25	88.80	120.16	1293.39	

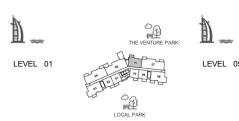




APARTMENT TYPE A1

LEVELS:1,2,3,4,5,6











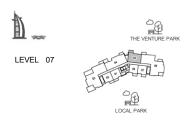
	UNIT No.	SUITE	AREA	BALCONY AREA		T	OTAL ARE	ĒΑ
	106-206-306 406-506-606	SQM	SQFT	SQM	SQFT		SQM	SQFT
		95.27	1025.48	7.71	82.99	Min.	102.98	1108.47
		95.27	1025.48	8.18	88.05	Max.	103.45	1113.53



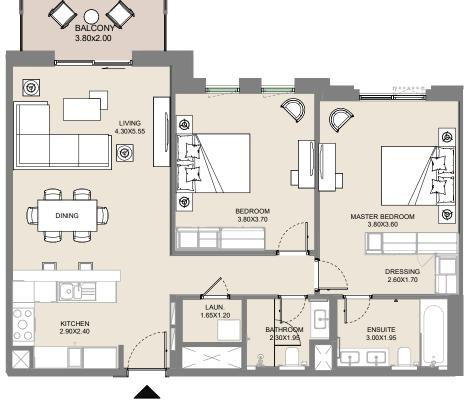
APARTMENT TYPE A1

LEVELS:7









UNIT No.	SUITE AREA		BALCON	IY AREA	TOTAL AREA		
705	SQM SQFT SQM		SQFT	SQM	SQFT		
	95.23	1025.05	8.38	90.20	103.61	1115.25	

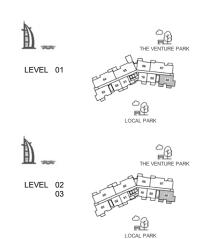


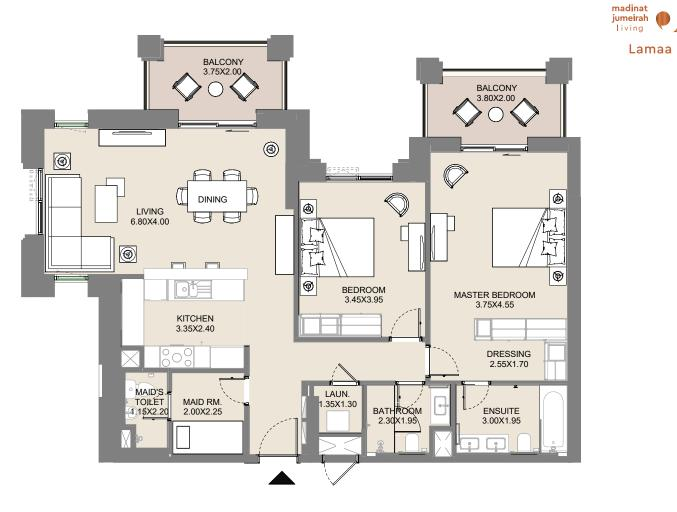


APARTMENT TYPE B2

LEVELS:1,2,3







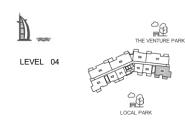
UNIT No.	SUITE	AREA	BALCON	IY AREA	TOTAL ARE		ΞA
	SQM	SQFT	SQM	SQFT		SQM	SQFT
108-208-308	111.52	1200.39	15.57	167.59	Min.	127.09	1367.99
	111.53	1200.50	16.05	172.76	Max.	127.58	1373.26

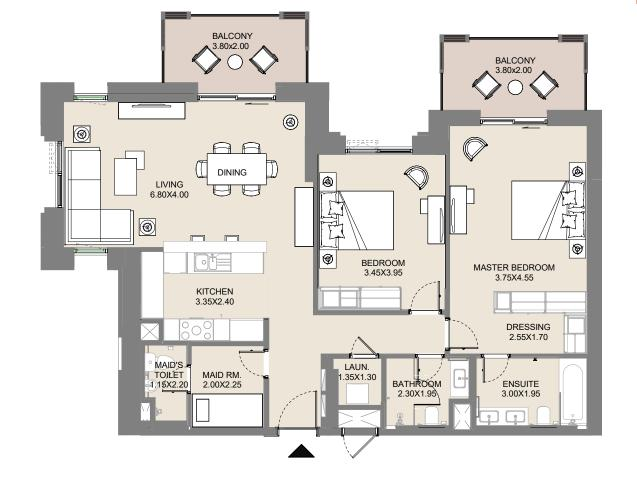


APARTMENT TYPE B2

LEVELS:4







UNIT No.	SUITE	AREA	BALCON	IY AREA	TOTAL AREA		
408	SQM	SQFT	SQM	SQFT	SQM	SQFT	
	111.81	1203.53	16.42	176.85	128.24	1380.38	

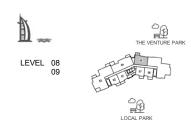




APARTMENT TYPE A1

LEVELS:8,9







UNIT No.	SUITE	AREA	BALCONY AREA		T	ΞA	
	SQM	SQFT	SQM	SQFT		SQM	SQFT
805-905	94.29	1014.93	8.38	90.20	Min.	102.67	1105.13
	94.31	1015.14	8.38	90.20	Max.	102.69	1105.35



Lamaa

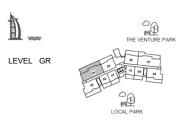
3 BEDROOM

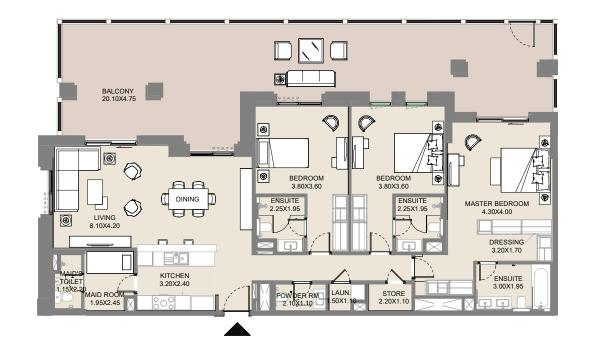
APARTMENT TYPE A1

LEVELS:GR









	UNIT No.	SUITE	AREA	BALCON	IY AREA	TOTAL AREA		
		SQM	SQFT	SQM	SQFT	SQM	SQFT	
		153.83	1655.81	79.92	860.25	233.75	2515.06	





APARTMENT TYPE A1

LEVELS:GR



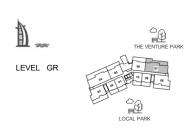
3 BEDROOM

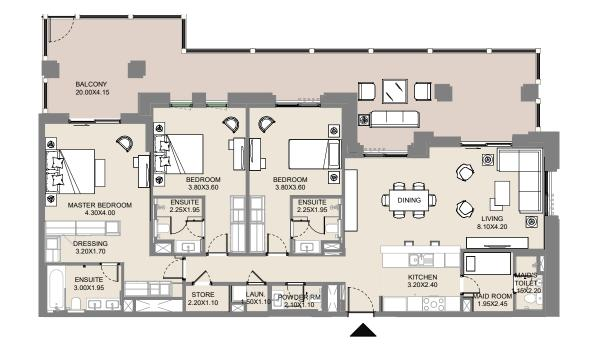
APARTMENT TYPE A1

LEVELS:3,4

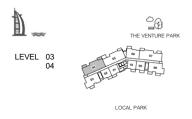


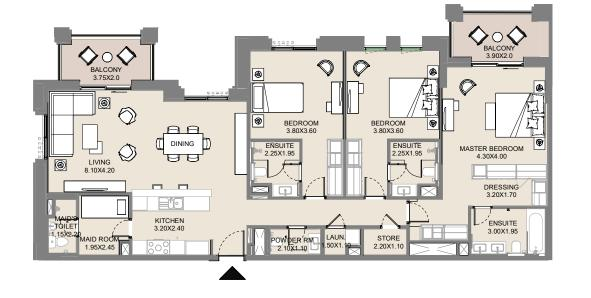












	UNIT No.	SUITE	AREA	BALCON	IY AREA	TOTAL AREA		
		SQM	SQFT	SQM	SQFT	SQM	SQFT	
		153.82	1655.70	63.97	688.57	217.79	2344.27	



UNIT No.			BALCON	IY AREA	TOTAL AREA			
	SQM	SQFT	SQM	SQFT		SQM	SQFT	
304-404	153.83	1655.81	16.95	182.45	Min.	170.78	1838.26	
	153.83	1655.76	16.97	182.65	Max.	170.79	1838.41	



APARTMENT TYPE A1

LEVELS:5,6





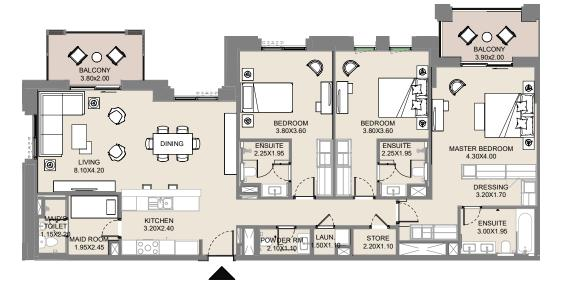












UNIT No.	SUITE	AREA	BALCON	IY AREA	TOTAL AREA			
	SQM	SQFT	SQM	SQFT		SQM	SQFT	
504-604	153.79	1655.38	17.17	184.82	Min.	170.96	1840.20	
	153.89	1656.46	17.17	184.82	Max.	171.06	1841.27	

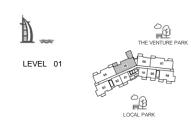


3 BEDROOM

APARTMENT TYPE B1

LEVELS:1







UNIT No.	SUITE	AREA	BALCON	IY AREA	TOTAL AREA		
105	SQM	SQFT	SQM	SQFT	SQM	SQFT	
	154.55	1663.56	43.02	463.06	197.57	2126.63	



APARTMENT TYPE B1

LEVELS:2,3,4,5,6



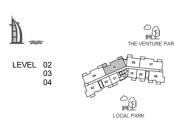
3 BEDROOM

APARTMENT TYPE B1

LEVELS:7

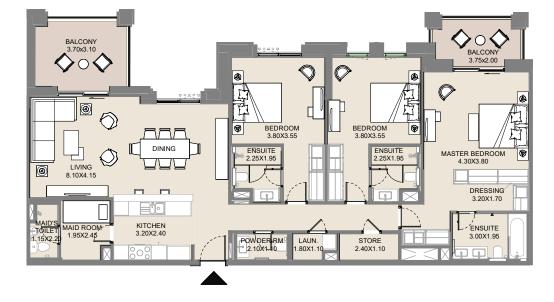








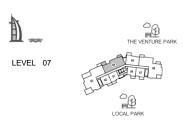


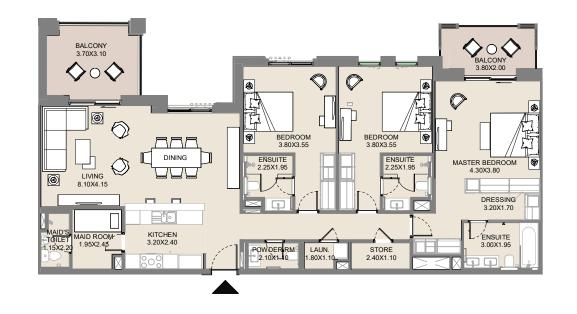




UNIT No.	SUITE AREA		BALCONY AREA		TOTAL AREA		
205-305-405	SQM	SQFT	SQM	SQFT		SQM	SQFT
205-305-405 505-605	154.54	1663.45	19.53	210.22	Min.	174.07	1873.67
303-003	154.56	1663.69	20.04	215.81	Max.	174.61	1879.50







	UNIT No.	SUITE	AREA	BALCON	IY AREA	TOTAL AREA	
	704	SQM	SQFT	SQM	SQFT	SQM	SQFT
		154.56	1663.66	20.34	218.93	174.90	1882.60





APARTMENT TYPE B1

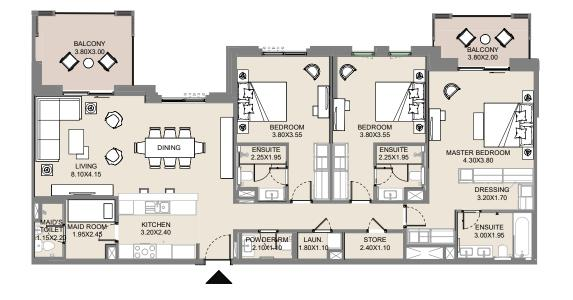
LEVELS:8,9











UNIT No.	SUITE	AREA	BALCONY AREA		TOTAL AREA		
	SQM	SQFT	SQM	SQFT		SQM	SQFT
804-904	154.16	1659.36	19.99	215.17	Min.	174.15	1874.53
	154.55	1663.56	19.99	215.17	Max.	174.54	1878.73



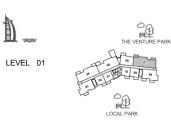
3 BEDROOM

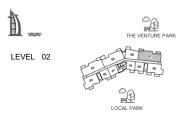
APARTMENT TYPE A1

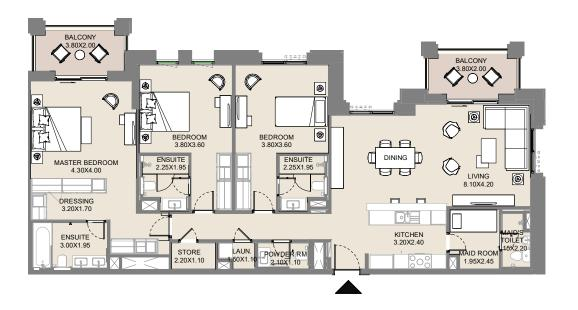
LEVELS:1,2











UNIT No.	SUITE AREA		BALCONY AREA		TOTAL AREA		
	SQM	SQFT	SQM	SQFT		SQM	SQFT
107-207	153.72	1654.63	15.32	164.90	Min.	169.04	1819.53
	153.72	1654.63	15.80	170.07	Max.	169.52	1824.70

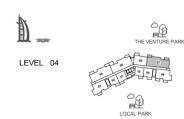


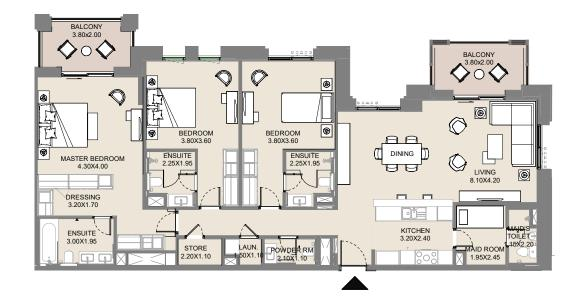
APARTMENT TYPE A1

LEVELS:4









UNIT No. 407	SUITE	AREA	BALCON	IY AREA	TOTAL AREA		
407	SQM SQFT		SQM SQFT		SQM SQFT		
	153.72	1654.66	16.44	177.02	170.17	1831.68	



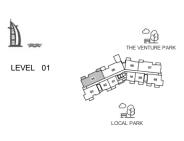
3 BEDROOMS

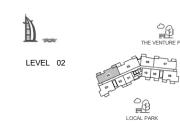
APARTMENT TYPE A1

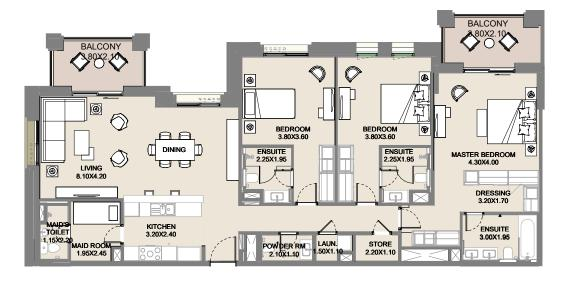
LEVELS:1,2











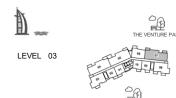
UNI	SC		AREA	BALCONY AREA		T	ĒΑ	
		SQM	SQFT	SQM	SQFT		SQM	SQFT
104	104-204	153.83	1655.81	15.95	171.68	Min.	169.78	1827.50
		153.82	1655.70	16.42	176.74	Max.	170.24	1832.45

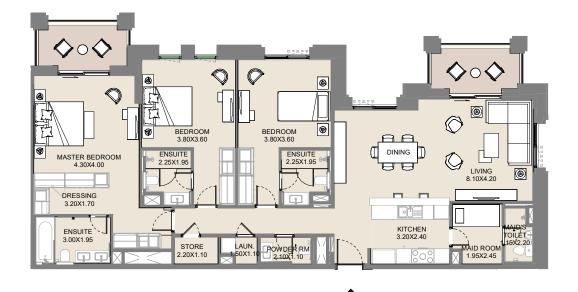


APARTMENT TYPE A1

LEVELS:3







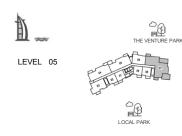
	UNIT No.	SUITE	SUITE AREA		IY AREA	TOTAL AREA	
	307	SQM	SQFT	SQM	SQFT	SQM	SQFT
		153.76	1655.06	16.27	175.13	170.03	1830.19



4 BEDROOM

APARTMENT TYPE A2 LEVELS:5





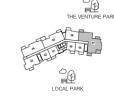


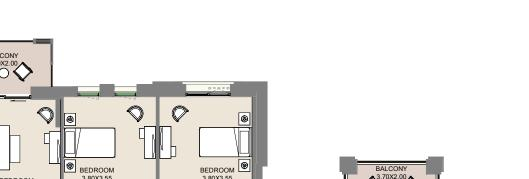


APARTMENT TYPE A2 LEVELS:6









POWDER RM

KITCHEN

UNIT No.

DINING 5.10X4.10

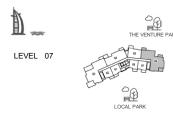
SQM

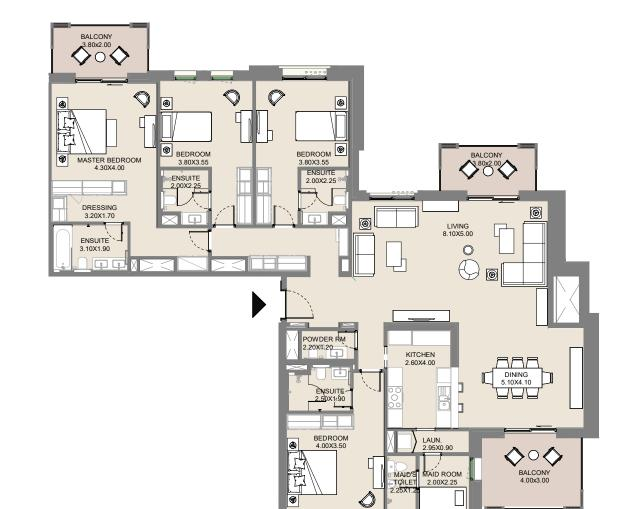


APARTMENT TYPE A1 LEVELS:7

4 BEDROOM







UNIT No.	SUITE	SUITE AREA		IY AREA	TOTAL AREA	
706	SQM	SQFT	SQM	SQFT	SQM	SQFT
706	220.04	2368.49	29.34	315.81	249.38	2684.30





SUITE AREA BALCONY AREA TOTAL AREA



Lamaa

4.30X4.00

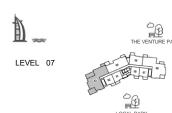
3.20X1.70

ENSUITE ` 3.10X1.90

APARTMENT TYPE A1

LEVELS:7







madinat jumeirah living	e J
Lan	าลล

UNIT No.	SUITE AREA		BALCON	IY AREA	TOTAL AREA		
703	SQM	SQFT	SQM	SQFT	SQM	SQFT	
	220.21	2370.32	72.88	784.47	293.09	3154.79	

MASTER BEDROOM 4.30X4.00

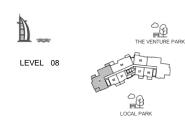
ENSUITE 3.10X1.90

4 BEDROOM

APARTMENT TYPE A1

LEVELS:8







UNIT No.	SUITE AREA		BALCON	IY AREA	TOTAL AREA		
803	SQM	SQFT	SQM	SQFT	SQM	SQFT	
	220.17	2369.89	29.47	317.21	249.64	2687.10	







APARTMENT TYPE A1

LEVELS:9













UNIT No. SUITE AREA			BALCON	IY AREA	TOTAL AREA	
903	SQM	SQFT	SQM	SQFT	SQM	SQFT
	220.66	2375.16	30.14	324.42	250.80	2699.59

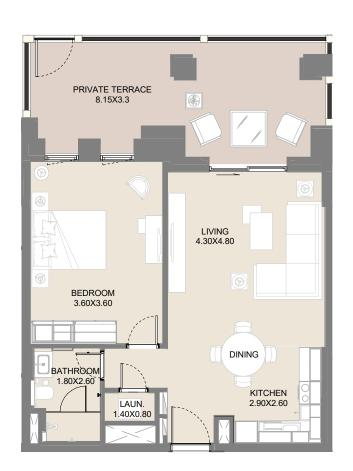


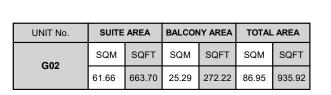


APARTMENT TYPE B1

LEVELS:GR







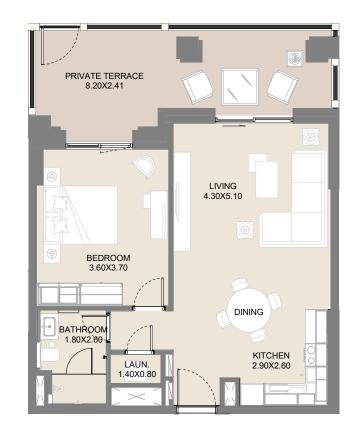


1BEDROOM

APARTMENT TYPE A1

LEVELS:GR





UNIT No.	SUITE	AREA	BALCON	IY AREA	TOTAL AREA	
G05	SQM	SQFT	SQM	SQFT	SQM	SQFT
905	60.45	650.68	21.72	233.79	82.17	884.47



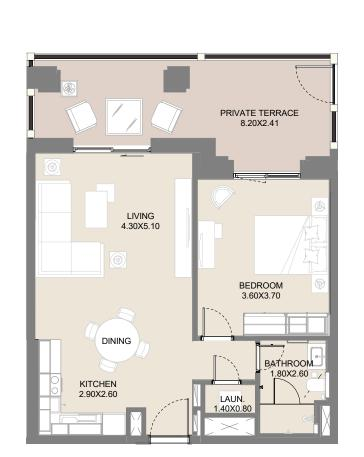




APARTMENT TYPE A1

LEVELS:GR





UNIT No.	SUITE	AREA	BALCON	IY AREA	TOTAL AREA		
Coe	SQM	SQFT	SQM	SQFT	SQM	SQFT	
G06	61.07	657.30	21.76	234.22	82.83	891.57	



1BEDROOM

APARTMENT TYPE A1

LEVELS:GR





	UNIT No.	SUITE AREA		BALCON	IY AREA	TOTAL AREA	
	G07	SQM	SQFT	SQM	SQFT	SQM	SQFT
		61.07	657.35	20.63	222.04	81.70	879.41



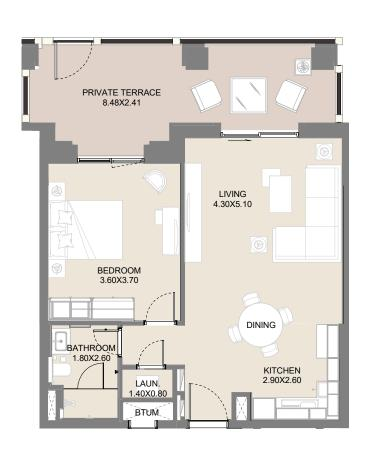




APARTMENT TYPE A1

LEVELS:GR





	UNIT No.	SUITE	AREA	BALCON	IY AREA	TOTAL AREA		
	G08	SQM	SQFT	SQM	SQFT	SQM	SQFT	
		60.45	650.62	22.32	240.23	82.77	890.85	



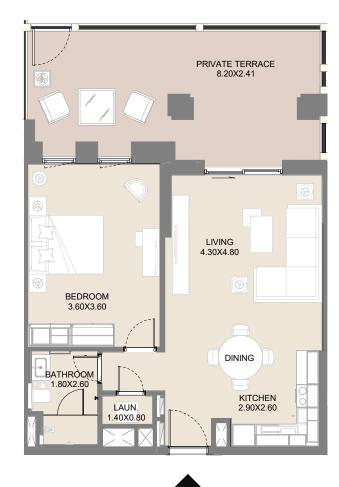
1BEDROOM

APARTMENT TYPE B1

LEVELS:GR

LEVELS GF





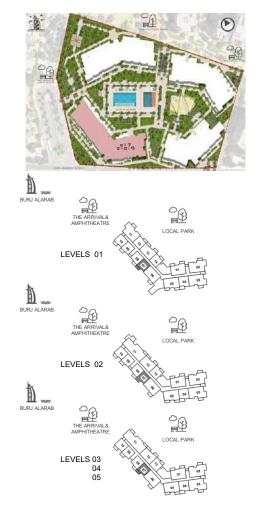
UNIT No.	SUITE AREA		BALCONY AREA		TOTAL AREA	
G10	SQM	SQFT	SQM	SQFT	SQM	SQFT
GIU	61.68	663.92	29.12	313.41	90.80	977.36
	61.68	663.92	29.12	313.41	90.80	977.36

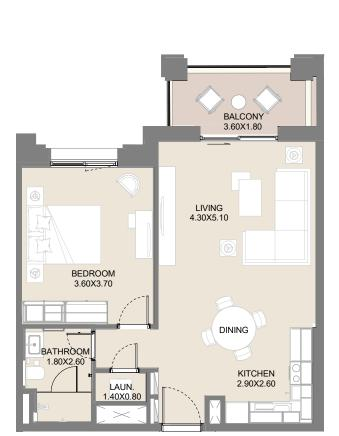




APARTMENT TYPE A1

LEVELS:1,2,3,4,5





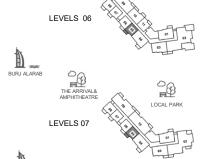
UNIT No.	SUITE	AREA	BALCON	IY AREA	TC	OTAL ARI	ĒΑ
107-207-307 407-507	SQM	SQFT	SQM	SQFT		SQM	SQFT
	60.45	650.68	7.44	80.08	Min.	67.89	730.76
10. 00.	60.45	650.68	7.96	85.68	Max.	68.41	736.36



Lamaa

1BEDROOM

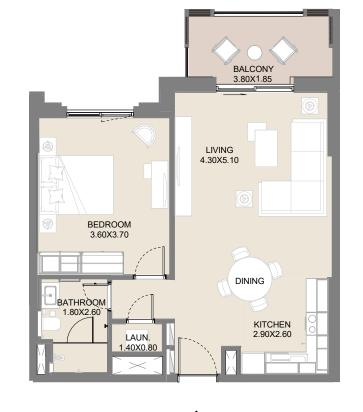




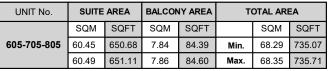




APARTMENT TYPE A
LEVELS:6,7,8



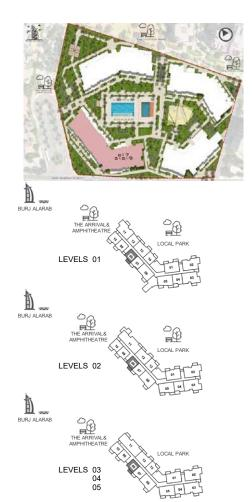
UNIT No.	SUITE AREA		BALCON	IY AREA	TOTAL AREA		
	SQM	SQFT	SQM	SQFT	SQM S		SQFT
605-705-805	60.45	650.68	7.84	84.39	Min.	68.29	735.07
	60.49	651.11	7.86	84.60	Max.	68.35	735.71

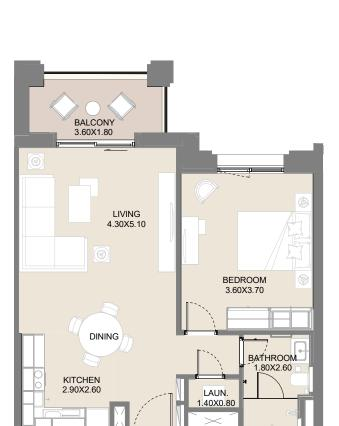




APARTMENT TYPE A1

LEVELS:1,2,3,4,5





UNIT No.	SUITE	AREA	BALCON	IY AREA	TOTAL AREA		
108-208-308 408-508	SQM	SQFT	SQM	SQFT		SQM	SQFT
	61.07	657.35	7.45	80.19	Min.	68.52	737.54
	61.06	657.24	7.96	85.68	Max.	69.02	742.93



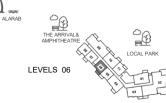
Lamaa

1BEDROOM

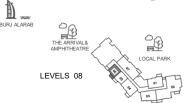
APARTMENT TYPE A1

LEVELS:6,7,8











BALCONY 3.81X1.95	
LIVING 4.30X5.10	
DINING	BEDROOM 3.60X3.70
KITCHEN 2.90X2.60	BATHROOM 1.80X2.60

UNIT No.	SUITE AREA		BALCON	IY AREA	T	OTAL AREA	
606-706-806	SQM	SQFT	SQM	SQFT	SQM SC		
	61.05	657.14	7.87	84.71	Min.	68.92	741.85
	61.06	657.24	7.87	84.71	Max.	68.93	741.96

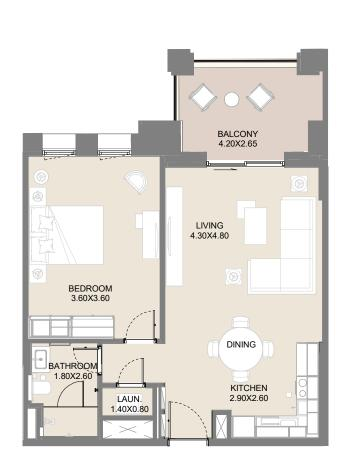




APARTMENT TYPE B1

LEVELS:1,2,3,4,5





Ų	UNIT No.	SUITE	AREA	BALCON	IY AREA	TOTAL AREA		
10	104-204-304 404-504	SQM	SQFT	SQM	SQFT		SQM	SQFT
-		61.66	663.70	10.46	112.59	Min.	72.12	776.29
		61.72	664.35	10.98	118.19	Max.	72.70	782.54



1BEDROOM

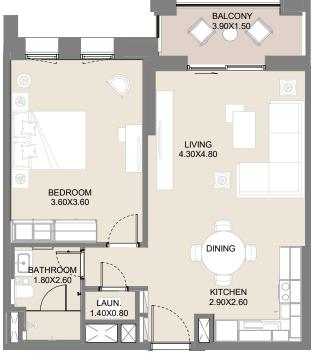
APARTMENT TYPE B1

LEVELS:1



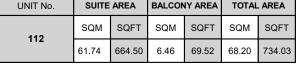






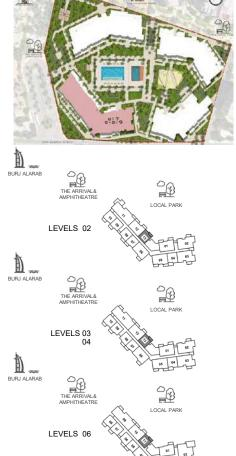
	UNIT No.	SUITE AREA		BALCON	IY AREA	TOTAL AREA		
	112	SQM	SQFT	SQM	SQFT	SQM	SQFT	
		61.74	664.50	6.46	69.52	68.20	734.03	





APARTMENT TYPE B2

LEVELS:2,3,4,6





UNIT No.	SUITE AREA		BALCON	IY AREA	TO	TOTAL AREA		
213-313- 413-611	SQM	SQFT	SQM	SQFT		SQM	SQFT	
	64.00	688.89	6.86	73.84	Min.	70.86	762.73	
	64.00	688.89	7.24	77.93	Max.	71.24	766.82	



Lamaa

1 BEDROOM

APARTMENT TYPE A1

LEVELS:1,2,3,4,5





UNIT No.	SUITE	AREA	BALCON	IY AREA	TOTAL AREA		ΕA
109-110-209	SQM	SQFT	SQM	SQFT		SQM	SQFT
210-309-310	60.45	650.68	7.70	82.88	Min.	68.15	733.56
409-410 509	61.06	657.24	8.18	88.05	Max.	69.24	745.29







APARTMENT TYPE B2

LEVELS:5





UNIT No.	SUITE	AREA	BALCON	IY AREA	TOTAL AREA		
513	SQM	SQFT	SQM	SQFT	SQM	SQFT	
	64.00	688.83	7.30	78.56	71.30	767.40	



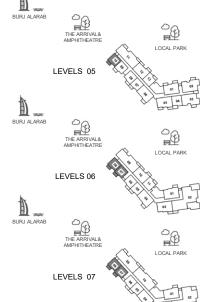
Lamaa

1 BEDROOM

APARTMENT TYPE A1

LEVELS:5,6,7







UNIT No.	SUITE AREA		BALCON	IY AREA	TOTAL AREA			
-40 00- 000	SQM	SQFT	SQM	SQFT		SQM	SQFT	
510-607-608 707-708	60.45	650.68	8.38	90.20	Min.	68.83	740.88	
70. 700	61.06	657.24	8.38	90.20	Max.	69.44	747.45	

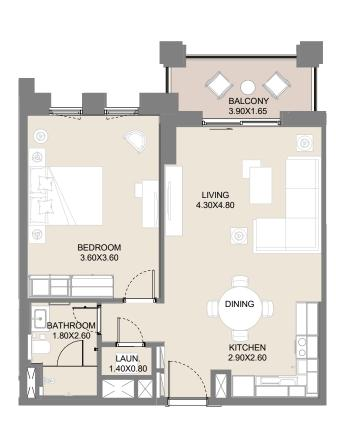




APARTMENT TYPE B1

LEVELS:1





UNIT No.	SUITE AREA		BALCON	IY AREA	TOTAL AREA		
114	SQM	SQFT	SQM	SQFT	SQM	SQFT	
114	61.75	664.67	6.61	71.15	68.36	735.82	



2 BEDROOM

APARTMENT TYPE A5

LEVELS:GR



LEVELS GF



UNIT No.	SUITE AREA		BALCON	IY AREA	TOTAL AREA		
C04	SQM	SQFT	SQM	SQFT	SQM	SQFT	
G01	96.42	1037.86	32.95	354.67	129.37	1392.53	







APARTMENT TYPE A6

LEVELS:GR







	UNIT No.	SUITE AREA		BALCON	IY AREA	TOTAL AREA		
	G03	SQM	SQFT	SQM	SQFT	SQM	SQFT	
		94.63	1018.59	50.04	538.63	144.67	1557.21	



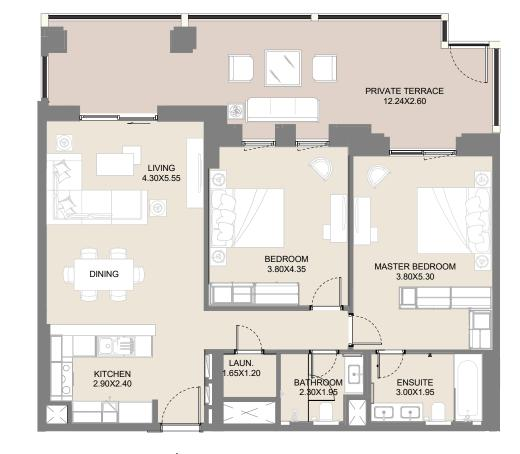
2BEDROOM

APARTMENT TYPE A2

LEVELS:GR

LEVELS GF





UNIT No.	SUITE	AREA	BALCON	IY AREA	TOTAL AREA		
G04	SQM	SQFT	SQM SQFT		SQM	SQFT	
G04	95.36	1026.45	36.17	389.33	131.53	1415.78	





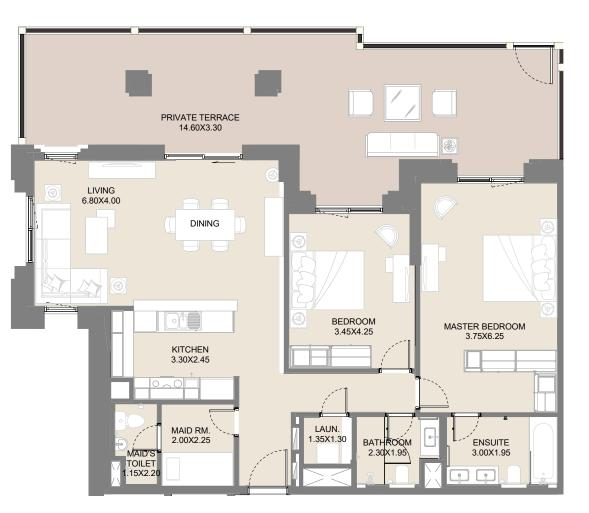


APARTMENT TYPE B1

LEVELS:GR

LEVELS GF





	UNIT No. SUITE AREA			BALCON	IY AREA	TOTAL AREA		
	G09	SQM	SQFT	SQM	SQFT	SQM	SQFT	
ı		111.08	1195.66	51.94	559.03	163.02	1754.73	



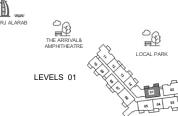
Lamaa

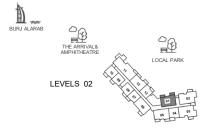
2BEDROOM

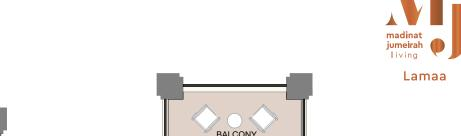
APARTMENT TYPE A5

LEVELS:1,2











UNIT No.	SUITE AREA		BALCONY AREA		TOTAL AREA		
101-201	SQM	SQFT	SQM	SQFT		SQM	SQFT
	96.33	1036.89	13.73	147.79	Min.	110.06	1184.6
	96.32	1036.78	13.88	149.40	Max.	110.20	1186.18



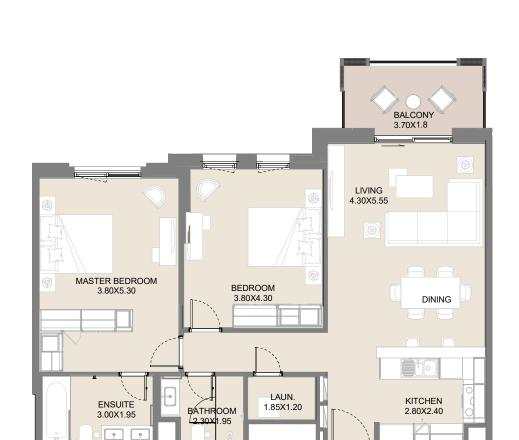


APARTMENT TYPE A5

LEVELS:7,8,9



LEVELS 09



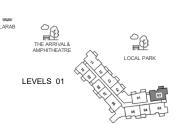
	UNIT No.			BALCON	IY AREA	TOTAL AREA		
	701-801-901	SQM	SQFT	SQM	SQFT		SQM	SQFT
		96.20	1035.49	7.71	82.99	Min.	103.91	1118.48
		96.28	1036.35	7.72	83.10	Max.	104.00	0.00

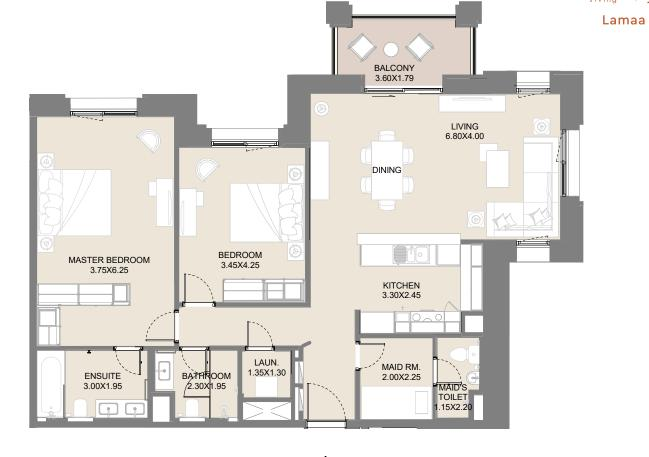


APARTMENT TYPE B1

LEVELS:1







	UNIT No.	SUITE AREA		BALCON	IY AREA	TOTAL AREA		
	102	SQM	SQFT	SQM	SQFT	SQM	SQFT	
		111.90	1202.75	6.97	75.71	118.87	1279.47	







APARTMENT TYPE B1

LEVELS:4,5





	UNIT No.	SUITE	SUITE AREA		IY AREA	TOTAL AREA		
	402-502	SQM	SQFT	SQM	SQFT	SQM	SQFT	
		111.88	1204.27	8.00	86.11	119.88	1290.38	



APARTMENT TYPE B1

LEVELS:1





UNIT No.	SUITE	AREA	BALCON	IY AREA	TOTAL AREA			
	SQM	SQFT	SQM	SQFT		SQM	SQFT	
103-111	111.18	1196.73	7.33	78.90	Min.	118.51	1275.63	
	110.96	1194.36	7.71	82.99	Max.	118.67	1277.35	

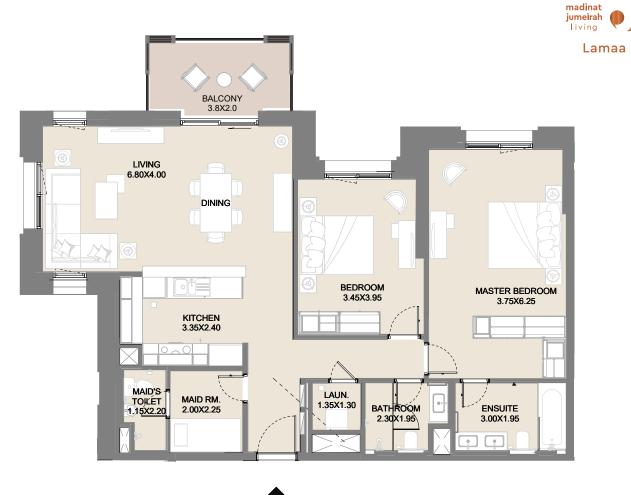




APARTMENT TYPE B1

LEVELS:5





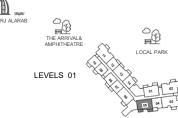
	UNIT No.	SUITE	AREA	BALCON	IY AREA	TOTAL AREA		
I	503	SQM	SQFT	SQM	SQFT	SQM	SQFT	
		111.14	1195.86	8.38	90.16	119.52	1286.03	

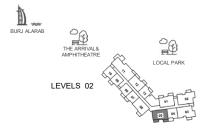


APARTMENT TYPE A6

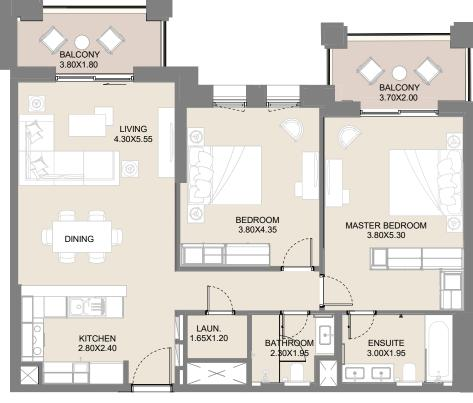
LEVELS:1,2











UNIT No.	SUITE	AREA	BALCON	IY AREA	TOTAL AREA		
	SQM	SQFT	SQM	SQFT		SQM	SQFT
105-205	94.92	1021.71	15.05	162.00	Min.	109.97	1183.71
	94.93	1021.82	15.05	162.00	Max.	109.98	1183.81





APARTMENT TYPE A6

LEVELS:4,5





UNIT No.	lo. SUITE AREA		BALCON	IY AREA	TOTAL AREA		
405-505	SQM	SQFT	SQM	SQFT	SQM	SQFT	
	94.93	1021.44	16.22	174.52	111.15	1195.97	



Lamaa

2BEDROOM

APARTMENT TYPE A1

LEVELS:1,2,3,4,5,6





BALCONY 3.70X2.00		Lailla
LIVING 4.30X5.55		
DINING	BEDROOM 3.80X4.35	MASTER BEDROOM 3.80X5.30
KITCHEN 2.90X2.40	LAUN. 1.65X1.20 BATHRSOM 2.30X1.95	ENSUITE 3.00X1.95

UNIT No.	SUITE AREA		BALCON	IY AREA	TOTAL AREA		
400 000 000	SQM	SQFT	SQM	SQFT		SQM	SQFT
106-206-306 406-506-604	95.34	1026.23	7.71	82.99	Min.	103.05	1109.22
	95.43	1027.20	8.18	88.05	Max.	103.61	0.00



APARTMENT TYPE A1

LEVELS:7,8,9



LEVELS 09



UNIT No.	SUITE	AREA	BALCON	IY AREA	TOTAL AREA		
	SQM	SQFT	SQM	SQFT		SQM	SQFT
703- 803 903	94.72	1019.56	7.87	84.71	Min.	102.59	1104.27
	94.83	1020.74	7.87	84.71	Max.	102.70	1105.45

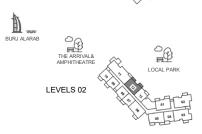


2BEDROOM

APARTMENT TYPE A3

LEVELS:1,2





LEVELS 01



UNIT No.	SUITE	AREA	BALCON	IY AREA	TOTAL AREA		
	SQM	SQFT	SQM	SQFT		SQM	SQFT
113-212	95.28	1025.59	13.11	141.11	Min.	108.39	1166.70
	95.29	1025.69	13.93	149.94	Max.	109.22	1175.63

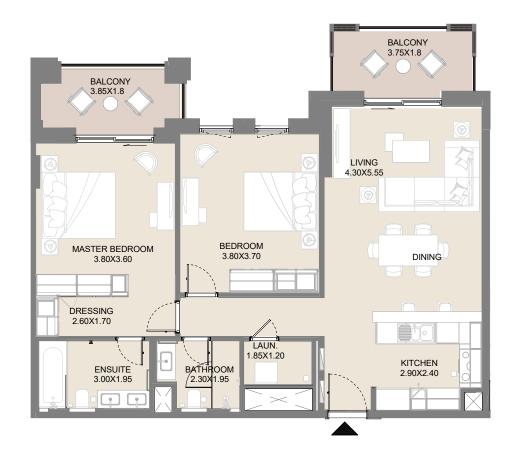




APARTMENT TYPE A3

LEVELS:6





	UNIT No.	SUITE	SUITE AREA		IY AREA	TOTAL AREA	
Ī	610	SQM	SQFT	SQM	SQFT	SQM	SQFT
l		95.26	1024.99	15.03	161.72	110.29	1186.72



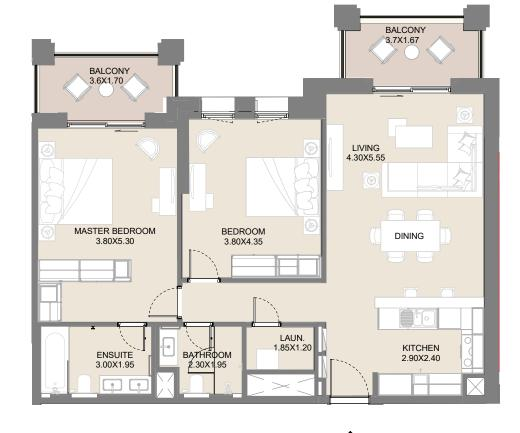
Lamaa



APARTMENT TYPE A5

LEVELS:4





UNIT No.	SUITE	SUITE AREA		IY AREA	TOTAL AREA		
401	SQM	SQFT	SQM	SQFT	SQM	SQFT	
	96.33	1036.89	15.17	163.29	111.15	1200.18	





APARTMENT TYPE A6

LEVELS:3





UNIT No.	SUITE AREA		BALCON	IY AREA	TOTAL AREA	
305	SQM	SQFT	SQM	SQFT	SQM	SQFT
	94.92	1021.62	16.04	172.64	110.96	1194.26



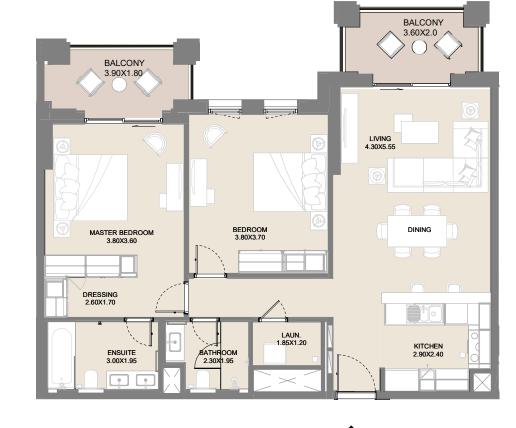
Lamaa

2 BEDROOMS

APARTMENT TYPE A3

LEVELS:LEVELS:4,5





	UNIT No.	SUITE AREA		BALCON	IY AREA	TOTAL AREA		
	412-512	SQM	SQFT	SQM	SQFT		SQM	SQFT
		95.29	1025.69	14.81	159.41	Min.	110.10	1185.11
		05 20	1025 60	1// 06	161.03	May	110 25	1186 72







APARTMENT TYPE A1

LEVELS:6







2 BEDROOM

APARTMENT TYPE A5

LEVELS:5





UNIT No.	SUITE	AREA	BALCON	IY AREA	TOTAL AREA		
603	SQM	SQFT	SQM	SQFT	SQM	SQFT	
	94.68	1019.13	7.96	85.68	102.64	1104.81	



UNIT No.	SUITE	AREA	BALCON	IY AREA	TOTAL	AREA
501	SQM	SQFT	SQM	SQFT	SQM	SQFT
	96.34	1037.00	15.33	165.01	111.67	1202.01



APARTMENT TYPE A5

LEVELS:6





UNIT No.	SUITE	AREA	BALCON	IY AREA	TOTAL AREA		
601	SQM	SQFT	SQM	SQFT	SQM	SQFT	
	96.32	1036.78	7.13	76.75	103.45	1113.53	



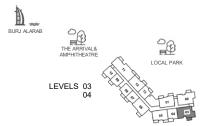
2 BEDROOM

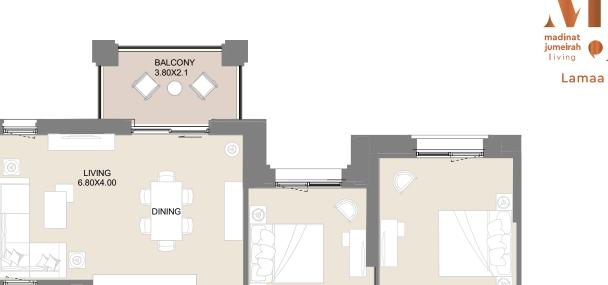
APARTEMNT TYPE B1

LEVELS:2,3,4









BEDROOM

1.35X1.30

UNIT No.	SUITE	AREA	BALCON	IY AREA	T	OTAL ARI	ΞA
	SQM	SQFT	SQM	SQFT		SQM	SQFT
203-303-403	111.14	1196.30	8.18	88.05	Min.	119.32	1284.3
	111.17	1196.62	8.19	88.16	Max.	119.36	1284.7

3.00X1.95

MASTER BEDROOM

3.75X6.25





KITCHEN

3.35X2.40

2.00X2.25

MAID'S + TOLET 1.15X2.20

APARTMENT TYPE B1

LEVELS:2,3



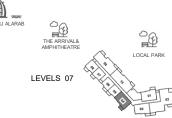


UNIT No.	SUITE	AREA	BALCON	IY AREA	T	OTAL ARI	ΕA
	SQM	SQFT	SQM	SQFT		SQM	SQFT
202-302	111.88	1204.27	7.82	84.17	Min.	119.70	1288.44
	111.91	1204.59	7.81	84.07	Max.	119.72	1288.66

2BEDROOM

APARTMENT TYPE A1

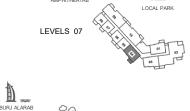
LEVELS:7,8













UNIT No.	SUITE AREA		BALCON	IY AREA	TOTAL AREA		
704-804	SQM	SQFT	SQM	SQFT	SQM	SQFT	
704-604	95.39	1026.77	8.38	90.20	103.77	1116.97	

MASTER BEDROOM 3.80X5.30

ENSUITE





3.85X2.10

DINING

2.90X2.40

LIVING 4.30X5.55

BEDROOM 3.80X4.35

BATHROOM

1.65X1.20

APARTMENT TYPE A5

LEVELS:3





	UNIT No.	SUITE	AREA	BALCON	IY AREA	TOTAL AREA		
	301	SQM	SQFT	SQM	SQFT	SQM	SQFT	
		96.32	1036.78	14.61	157.26	110.93	1194.04	



2 BEDROOM

APARTMENT TYPE A3

LEVELS:3





	UNIT No.	SUITE	AREA	BALCON	IY AREA	TOTAL AREA		
	312	SQM	SQFT	SQM	SQFT	SQM	SQFT	
		95.29	1025.69	14.87	160.06	110.16	1185.75	





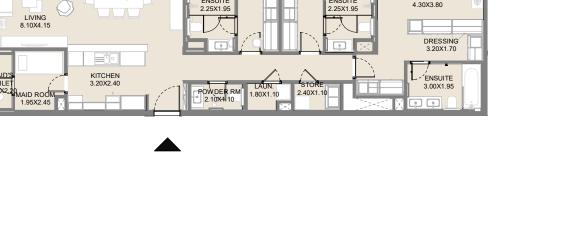


APARTMENT TYPE D1

LEVELS:GR









Lamaa



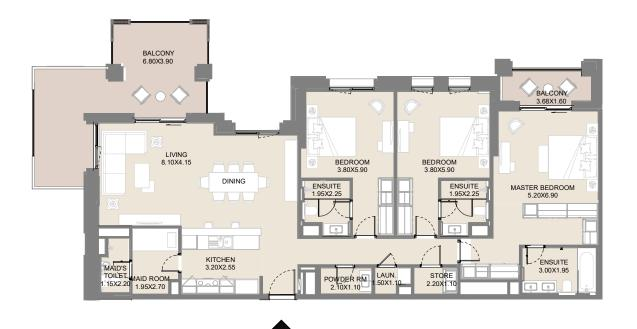


APARTMENT TYPE A3

LEVELS:2

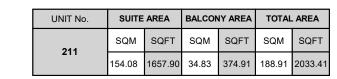






	UNIT No.	SUITE	AREA	BALCON	IY AREA	TOTAL AREA		
	G11	SQM	SQM SQFT		SQFT	SQM	SQFT	
		157.22	1692.30	66.03	710.74	223.25	2403.04	





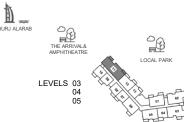


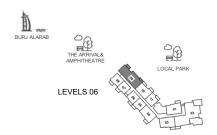
APARTMENT TYPE A3

LEVELS:3,4,5,6











	UNIT No.	SUITE	JITE AREA BALCONY AREA TOTAL AREA		ΕA			
Ī		SQM	SQFT	SQM	SQFT		SQM	SQFT
1	311-411- 511 609	154.12	1658.93	14.77	158.98	Min.	168.89	1817.92
-	555	154.10	1658.72	14.94	160.81	Max.	169.04	1819.53

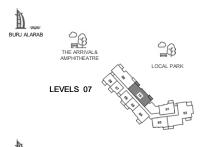


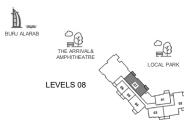
APARTMENT TYPE A4

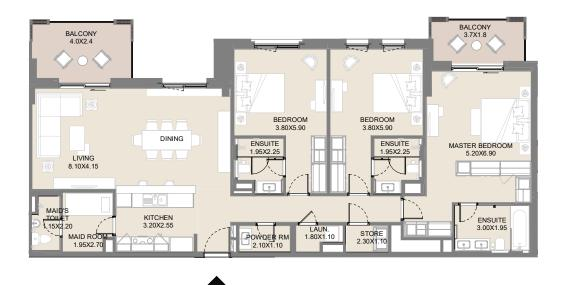
LEVELS:7,8











UNIT No.	SUITE	AREA	BALCON	IY AREA	T	OTAL ARI	ĒΑ
	SQM	SQFT	SQM	SQFT		SQM	SQFT
710- 807	153.29	1650.00	17.36	186.86	Min.	170.65	1836.86
	153.45	1651.72	17.40	187.29	Max.	170.85	1839.01

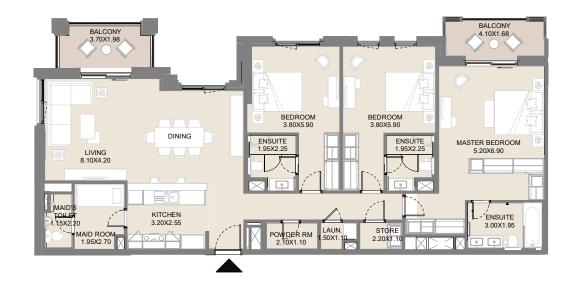




APARTMENT TYPE A3

LEVELS:7





UNIT No.	SUITE	AREA	BALCON	IY AREA	TOTAL AREA		
709	SQM	SQFT	SQM	SQFT	SQM	SQFT	
	154.18	1659.58	14.76	158.88	168.94	1818.46	



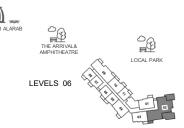
Lamaa

4BEDROOM

APARTMENT TYPE B1

LEVELS:6









UNIT No.	SUITE AREA		BALCON	IY AREA	TOTAL AREA		
602	SQM	SQFT	SQM	SQFT	SQM	SQFT	
	222.48	2393.88	105.50 1135.18		327.98	3530.35	

MASTER BEDROOM 4.30X6.20

ENSUITE 3.10X1.90

BEDROOM 3.80X5.90



APARTMENT TYPE B1

LEVELS:7





Lamaa

4BEDROOM

APARTMENT TYPE B1

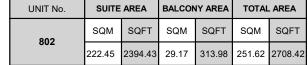
LEVELS:8













BALCONY AREA

SQFT

312.47

SQM





APARTMENT TYPE B1

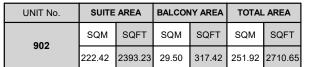
LEVELS:9













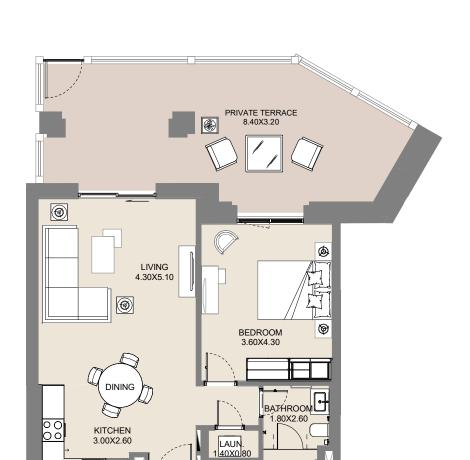


APARTMENT TYPE A1

LEVELS:GR







	UNIT No.	SUITE	AREA	BALCON	IY AREA	TOTAL AREA		
	G01	SQM	SQFT	SQM	SQFT	SQM	SQFT	
		61.17	658.43	34.92	375.88	96.09	1034.30	



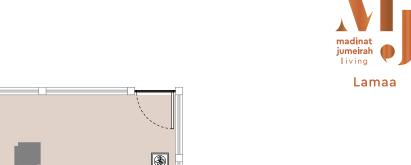
Lamaa

1 BEDROOM

APARTMENT TYPE A1 LEVELS:GR



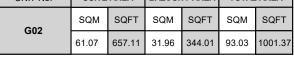






	UNIT No.	SUITE	AREA	BALCON	IY AREA	TOTAL AREA		
	G02	SQM	SQFT	SQM	SQFT	SQM	SQFT	
		61.07	657.11	31.96	344.01	93.03	1001.37	









APARTMENT TYPE A1

LEVELS:GR









4.30X5.10

UNIT No.	SUITE	AREA	BALCON	IY AREA	TOTAL AREA		
G06	SQM	SQFT	SQM	SQFT	SQM	SQFT	
Gue	60.45	650.68	30.40	327.22	90.85	977.90	



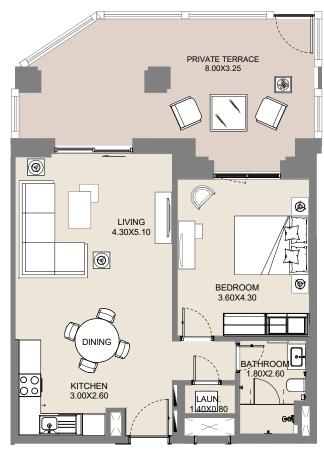
APARTMENT TYPE A1

LEVELS:GR



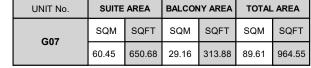






UNIT No.	SUITE	AREA	BALCON	IY AREA	TOTAL AREA		
G07	SQM	SQFT	SQM	SQFT	SQM	SQFT	
Gur	60.45	650.68	29.16	313.88	89.61	964.55	





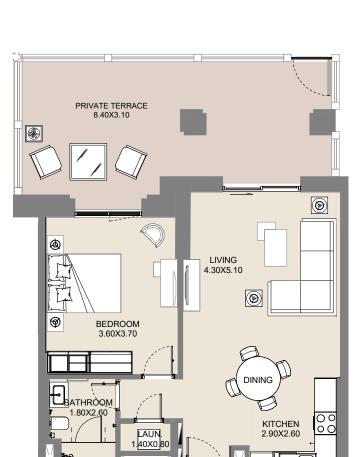


APARTMENT TYPE A1

LEVELS:GR







UNIT No.	SUITE	AREA	BALCON	IY AREA	TOTAL AREA		
C00	SQM	SQFT	SQM	SQFT	SQM	SQFT	
G09	61.33	660.15	31.59	340.03	92.92	1000.18	



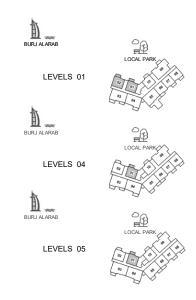
Lamaa

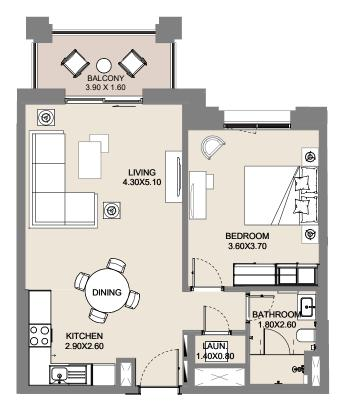
1 BEDROOM

APARTMENT TYPE A1

LEVELS:1,4,5







UNIT No.	SUITE	AREA	BALCON	IY AREA	TOTAL AREA			
101-102 401-501	SQM	SQFT	SQM	SQFT	SQM		SQFT	
	61.15	658.21	6.49	69.86	Min.	67.64	728.07	
401 001	61.15	658.21	6.85	73.73	Max.	68.00	731.95	









APARTMENT TYPE A1

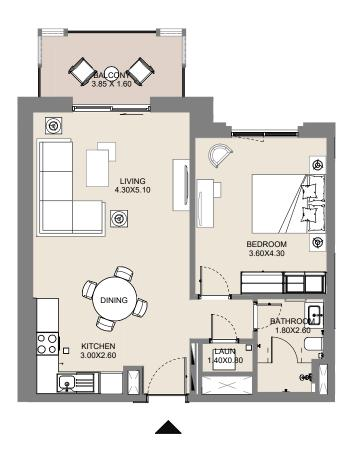
LEVELS:6,7,8











UNIT No.	SUITE	AREA	BALCON	IY AREA	TOTAL AREA			
	SQM	SQFT	SQM	SQFT		SQM	SQFT	
601-701-801	61.15	658.21	7.64	82.24	Min.	68.79	740.45	
	61.15	658.21	7.65	82.34	Max.	68.80	740.56	



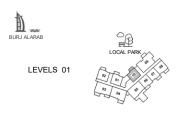
1 BEDROOM

APARTMENT TYPE A1

LEVELS:1,2,3,4,5,6,7







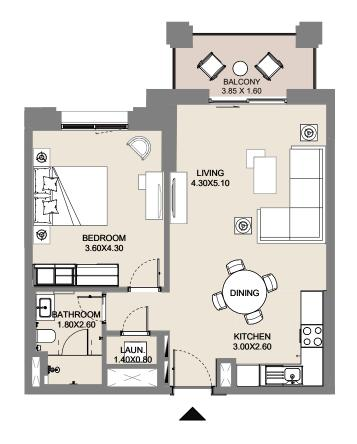












UNIT No.	SUITE AREA		BALCONY AREA		TOTAL AREA		
110-210-310	SQM	SQFT	SQM	SQFT		SQM	SQFT
410-510-610- 708	61.38	660.69	6.25	67.27	Min.	67.63	727.96
	61.43	661.23	6.95	74.81	Max.	68.38	736.04





APARTMENT TYPE B1

LEVELS:1

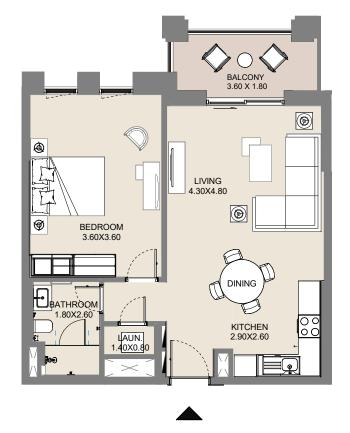












UNIT No.	SUITE	AREA	BALCON	IY AREA	TOTAL AREA		
106	SQM SQFT		SQM	SQFT	SQM	SQFT	
106	61.72	664.35	7.27	78.25	68.99	742.60	



1 BEDROOM

APARTMENT TYPE A1

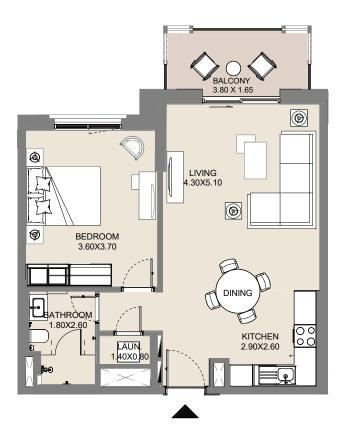
LEVELS:8,9











UNIT No.	SUITE AREA		BALCON	IY AREA	TOTAL AREA			
	SQM	SQFT	SQM	SQFT		SQM	SQFT	
808-906	61.37	660.58	7.11	76.53	Min.	68.48	736.11	
	61.51	662.09	7.11	76.53	Max.	68.62	738.62	



APARTMENT TYPE B1

LEVELS:7











1 BEDROOM

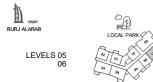
APARTMENT TYPE A1

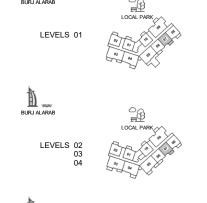
LEVELS:1,2,3,4,5,6

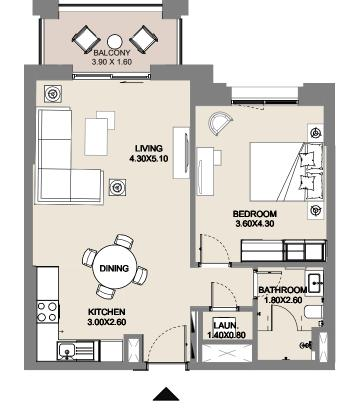








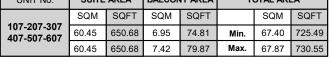




UNIT No.	SUITE AREA		BALCONY AREA		TOTAL AREA		
40-00-00-	SQM	SQFT	SQM	SQFT		SQM	SQFT
107-207-307 407-507-607	60.45	650.68	6.95	74.81	Min.	67.40	725.49
	60.45	650.68	7.42	79.87	Max.	67.87	730.55



SUITE AREA BALCONY AREA TOTAL AREA





UNIT No.

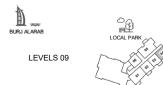
3.60X3.60

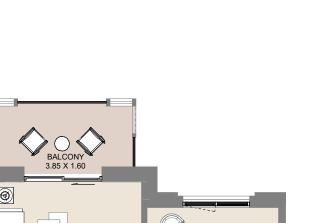
APARTMENT TYPE A1

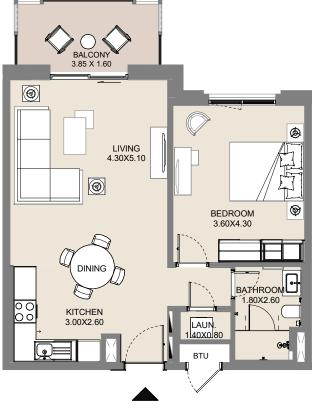
LEVELS:07,08,09











UNIT No.	SUITE AREA		BALCON	IY AREA	TOTAL AREA		
	SQM	SQFT	SQM	SQFT	SQM S		SQFT
706-806-904	60.41	650.25	7.60	81.81	Min.	68.01	732.05
	60.44	650.57	7.60	81.81	Max.	68.04	732.38

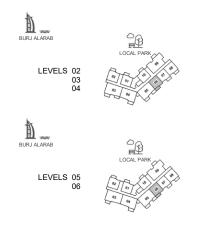


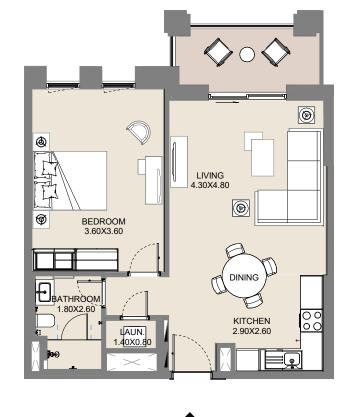
APARTMENT TYPE B1

LEVELS:2,3,4,5,6



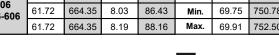






UNIT No.	SUITE	AREA	BALCON	IY AREA	TO	OTAL ARI	ĒΑ
	SQM	SQFT	SQM	SQFT		SQM	SQFT
206-306 406-506-606	61.72	664.35	8.03	86.43	Min.	69.75	750.78
	61.72	664.35	8.19	88.16	Max.	69.91	752.50





APARTMENT TYPE A1

LEVELS:7,8

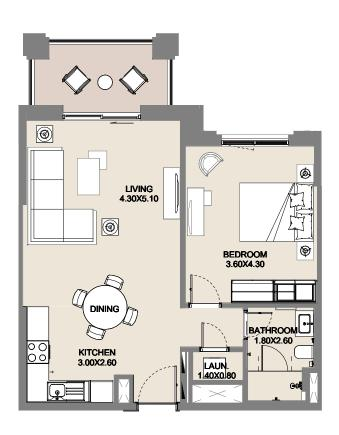




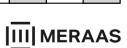








	UNIT No.	SUITE AREA		BALCON	IY AREA	TOTAL AREA		
	705-805	SQM	SQFT	SQM	SQFT	SQM	SQFT	
		60.45	650.68	7.42	79.87	67.87	730.55	



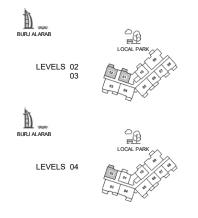
1 BEDROOM

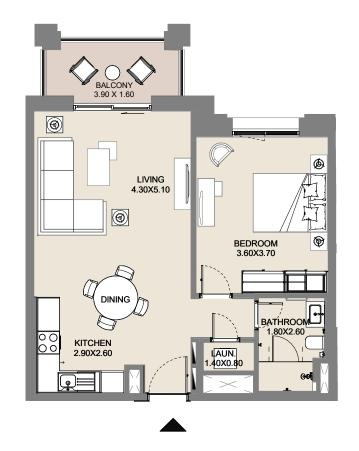
APARTMENT TYPE A1

LEVELS:2,3,4









UNIT No.	SUITE	SUITE AREA		BALCONY AREA		TOTAL AREA	
004 000 004	SQM	SQFT	SQM	SQFT		SQM	SQFT
201-202-301 302-402	61.15	658.21	6.95	74.81	Min.	68.10	733.02
302-402	61.15	658.21	7.42	79.87	Max.	68.57	738.08



APARTMENT TYPE A1

LEVELS:9



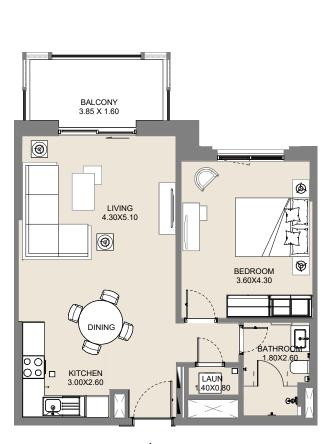


LEVELS 09









	UNIT No.	SUITE	AREA	BALCON	IY AREA	TOTAL AREA		
	903	SQM	SQFT	SQM	SQFT	SQM	SQFT	
		60.45	650.68	7.60	81.81	68.05	732.48	



1 BEDROOM

APARTMENT TYPE B1

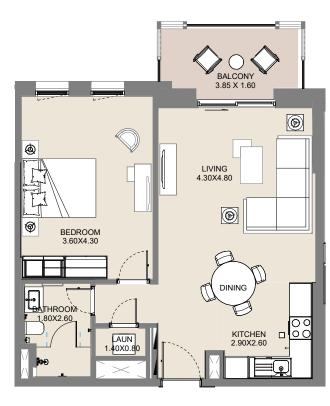
LEVELS:8,9











UNIT No.	SUITE	AREA	BALCON	IY AREA	T	SQM	
	SQM	SQFT	SQM	SQFT		SQM	SQFT
804-902	61.72	664.35	7.66	82.45	Min.	69.38	764.80
	61.73	664.46	7.66	82.45	Max.	69.39	746.91

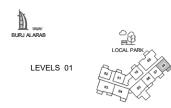


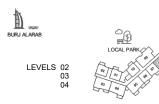


APARTMENT TYPE A1

LEVELS:1,2,3,4,5,6











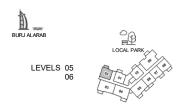


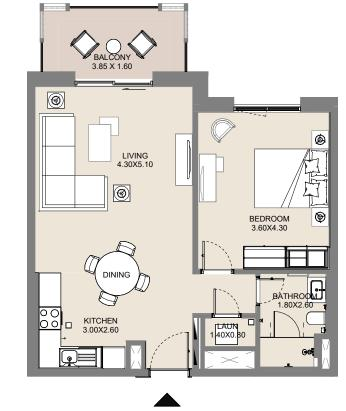
1 BEDROOM

APARTMENT TYPE A1
LEVELS:5,6



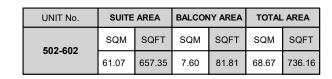






UNIT No.	SUITE AREA		BALCONY AREA		TO	TOTAL AREA SQM SQFT		
400 000 000	SQM	SQFT	SQM	SQFT		SQM	SQFT	
108-208-308 408-508-608	60.43	650.46	6.95	74.81	Min.	67.38	725.27	
	60.45	650.68	7.42	79.87	Max.	67.87	730.55	






|III|MERAAS





LIVING 4.30X5.10

> BEDROOM 3.60X4.30

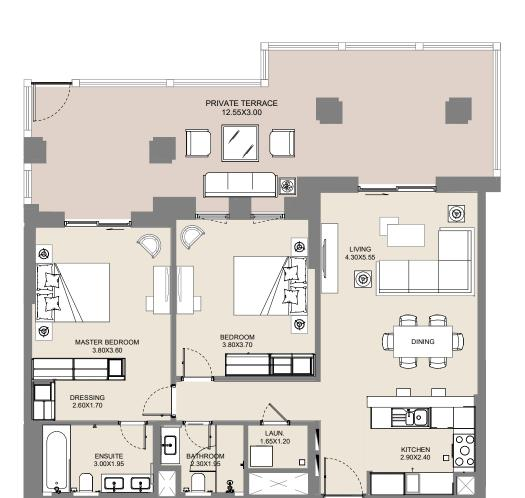


APARTMENT TYPE A6

LEVELS:GR







	UNIT No.	SUITE AREA		BALCONY AREA		TOTAL AREA	
	G03	SQM	SQFT	SQM	SQFT	SQM	SQFT
		95.11	1023.76	46.73	503.00	141.84	1526.75

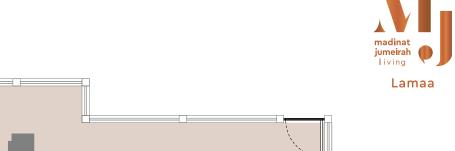


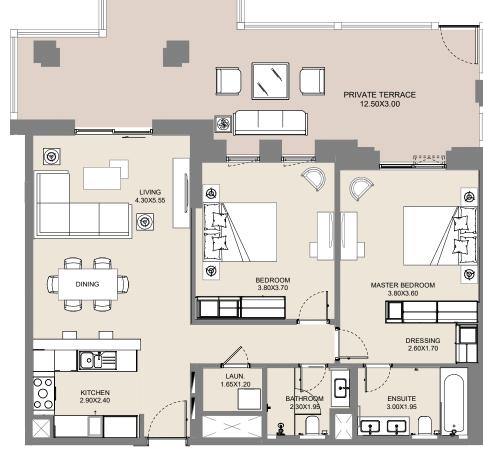
APARTMENT TYPE A1

LEVELS:GR



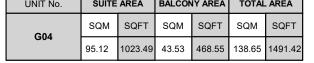






	UNIT No.	SUITE AREA		BALCONY AREA		TOTAL AREA	
	G04	SQM	SQFT	SQM	SQFT	SQM	SQFT
		95.12	1023.49	43.53	468.55	138.65	1491.42







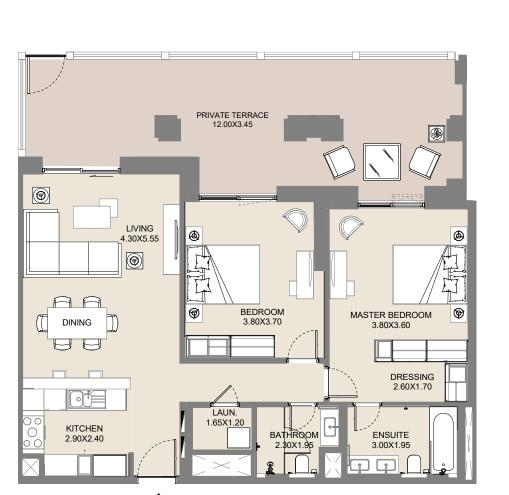


APARTMENT TYPE A1

LEVELS:GR







UNIT No.	SUITE	AREA	BALCON	IY AREA	TOTAL AREA		
COE	SQM	SQFT	SQM	SQFT	SQM	SQFT	
G05	94.54	1017.62	41.54	447.13	136.08	1464.75	



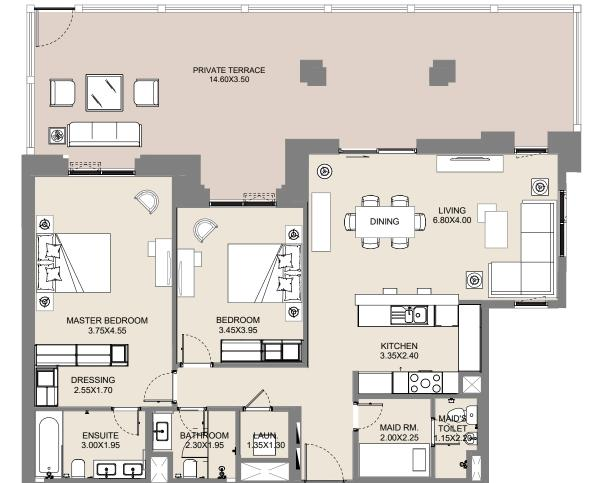
Lamaa

2 BEDROOM

APARTMENT TYPE B1 LEVELS:GR







UNIT No.	SUITE AREA		BALCON	IY AREA	TOTAL AREA		
G08	SQM	SQFT	SQM	SQFT	SQM	SQFT	
	112.07	1206.31	60.65	652.83	172.72	1859.14	







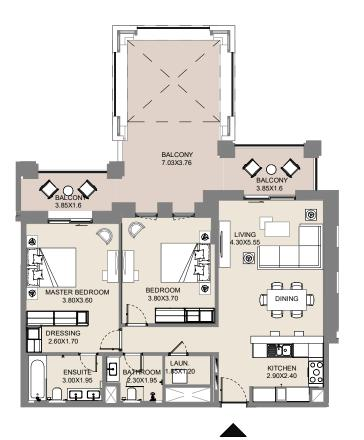
APARTMENT TYPE A5

LEVELS:1









	UNIT No.	SUITE	AREA	BALCON	IY AREA	TOTAL AREA		
	105	SQM	SQFT	SQM	SQFT	SQM	SQFT	
		95.11	1023.76	48.42	521.19	143.53	1544.94	



2 BEDROOM

APARTMENT TYPE A6

LEVELS:1,2,3









BEDROOM 3.80X3.70

2/30X1.95

1.65X1.20

UNIT No.	SUITE AREA		BALCONY AREA		TOTAL AREA SQM SQF		
	SQM	SQFT	SQM	SQFT	SQM		SQFT
103-203-303	95.11	1023.76	15.14	162.97	Min.	110.25	1186.72
	95.11	1023.76	15.62	168.13	Max.	110.73	1191.89

DINING

KITCHEN 2.90X2.40







MASTER BEDROOM

3.80X3.60

3.00X1.95

DRESSING

2.60X1.70

APARTMENT TYPE A6

LEVELS:4







UNIT No.	SUITE	AREA	BALCON	IY AREA	TOTAL AREA		
403	SQM	SQFT	SQM	SQFT	SQM	SQFT	
	95.10	1023.65	15.78	169.85	110.88	1193.50	



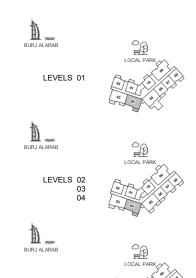
Lamaa

2 BEDROOM

APARTMENT TYPE A1

LEVELS:1,2,3,4,5







BALCONY 3.85 X 1.85
ELVING (A)
BEDROOM 3.80X3.70 3.80X3.60
DRESSING 2.60X1.70
LAUN. 1.66X1.20 BATHROOM 2.90X2.40 BATHROOM 2.30X1.95 3.00X1.95

UNIT No.	SUITE AREA		BALCONY AREA		TOTAL AREA		
104-204-304 404-504	SQM	SQFT	SQM	SQFT		SQM	SQFT
	95.12	1023.86	7.71	82.99	Min.	102.83	1106.85
10.100	95.13	1023.97	8.18	88.05	Max.	103.31	1112.02





APARTMENT TYPE A1

LEVELS:6,7,8













	UNIT No. SUITE		AREA	BALCONY AREA		TOTAL AREA		
		SQM	SQFT	SQM	SQFT		SQM	SQFT
	604-702-802	95.12	1023.86	8.38	90.20	Min.	103.50	1114.06
		95.13	1023.97	8.38	90.20	Max.	103.51	1114.17

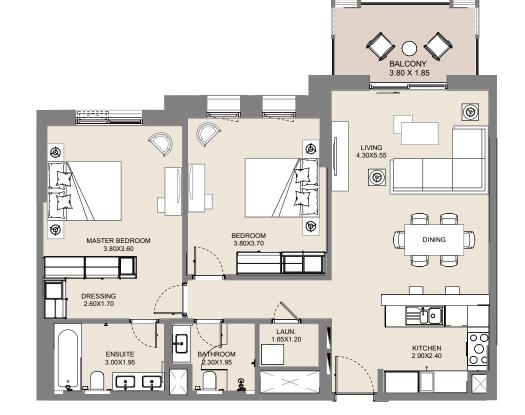


APARTMENT TYPE A1

LEVELS:5,6







	UNIT No.	SUITE	AREA	BALCON	IY AREA	TOTAL AREA	
	503-603	SQM	SQFT	SQM	SQFT	SQM	SQFT
		95.12	1023.86	8.38	90.20	103.50	1114.06

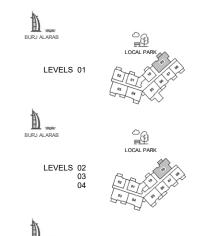


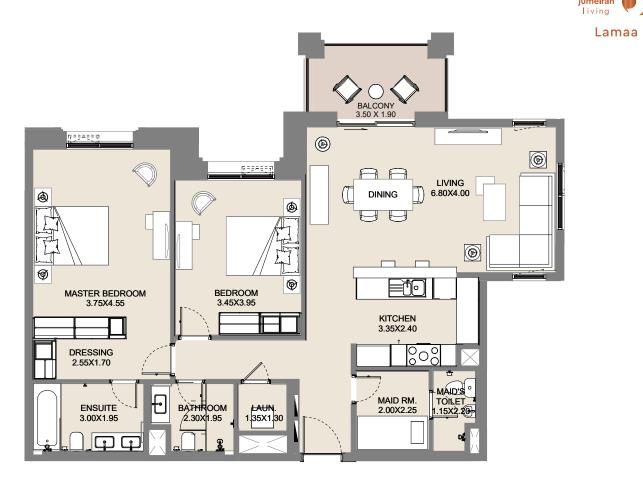


APARTMENT TYPE B1

LEVELS:1,2,3,4,5,6







	UNIT No.	SUITE AREA		BALCONY AREA		TOTAL AREA		
	109-209-309 409-509-609	SQM	SQFT	SQM	SQFT		SQM	SQFT
		112.06	1206.20	7.62	82.02	Min.	119.68	1288.22
		111.94	1204.91	8.18	88.05	Max.	120.12	1292.96

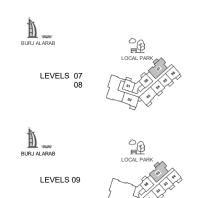
|III|MERAAS

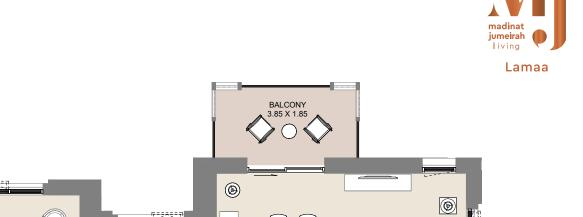
2 - BEDROOM

APARTMENT TYPE B1

LEVELS:7,8,9







6.80X4.00

KITCHEN 3.35X2.40

MAID RM.

2.00X2.25

	UNIT No.	SUITE AREA		BALCON	IY AREA	TOTAL AREA		
Ī		SQM	SQFT	SQM	SQFT		SQM	SQFT
-	707-807-905	111.94	1204.91	8.38	90.20	Min.	120.32	1295.11
		111.99	1205.45	8.38	90.20	Max.	120.37	1295.65
٠								





MASTER BEDROOM

3.75X4.55

ENSUITE

BEDROOM

3.45X3.95

APARTMENT TYPE A5

LEVELS:2,3,4







UNIT No.	UNIT No. SUITE AREA			IY AREA	TOTAL AREA			
	SQM	SQFT	SQM	SQFT		SQM	SQFT	
205-305-405	95.18	1024.51	15.90	171.15	Min.	111.08	1195.66	
	95.18	1024.51	16.00	172.22	Max.	111.18	1196.73	

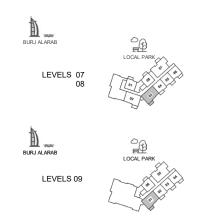


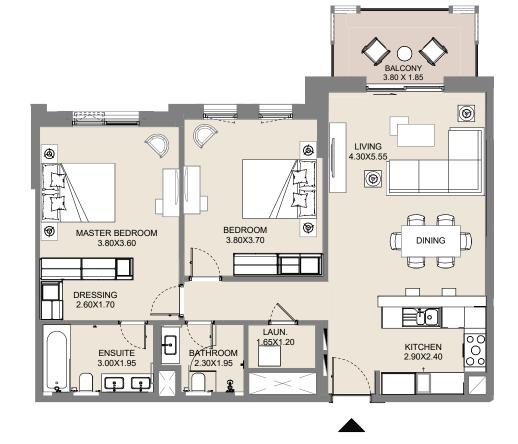
APARTMENT TYPE A4

LEVELS:7,8,9



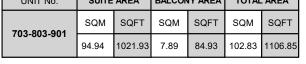






	UNIT No.	SUITE	AREA	BALCON	IY AREA	TOTAL AREA	
	703-803-901	SQM	SQFT	SQM	SQFT	SQM	SQFT
		94.94	1021.93	7.89	84.93	102.83	1106.85





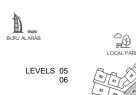


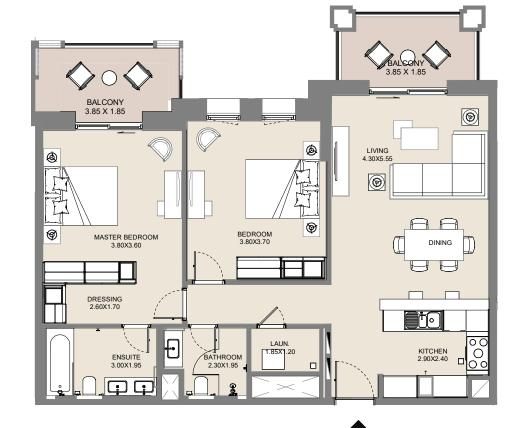
APARTMENT TYPE A5

LEVELS:5,6









UNIT No.	SUITE			NY AREA	TOTAL AREA			
	SQM	SQFT	SQM	SQFT		SQM	SQFT	
505-605	95.19	1024.62	15.81	170.18	Min.	111.00	1194.79	
	95.18	1024.51	15.81	171.36	Max.	111.10	1195.87	





APARTMENT TYPE B1

LEVELS:GR

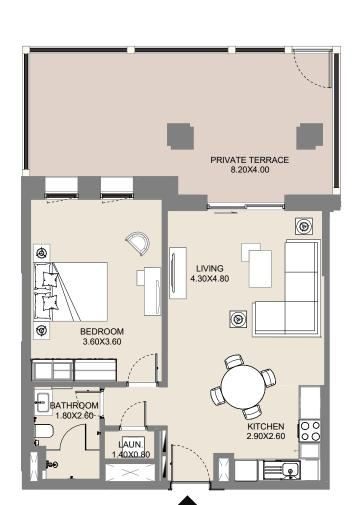


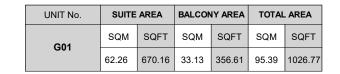












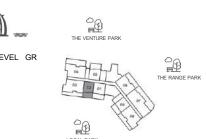


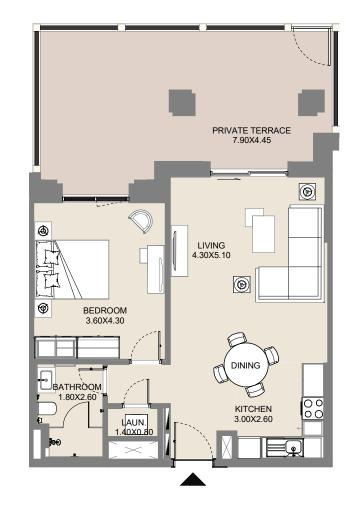
1 BEDROOM

APARTMENT TYPE A1

LEVELS:GR







	UNIT No.	SUITE	AREA	BALCON	IY AREA	TOTAL AREA	
	G02	SQM	SQFT	SQM	SQFT	SQM	SQFT
		60.18	647.77	32.70	351.98	92.88	999.75





APARTMENT TYPE A1

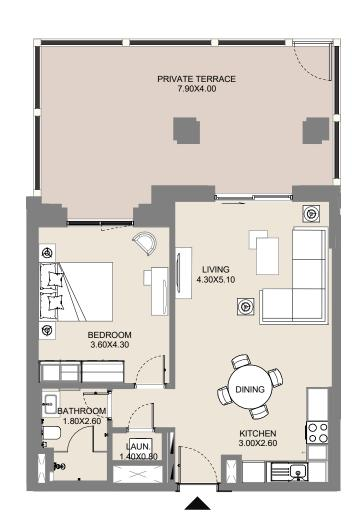
LEVELS:GR

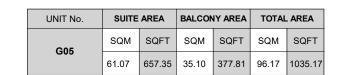




VEL GR









1 BEDROOM

APARTMENT TYPE B1

LEVELS:GR

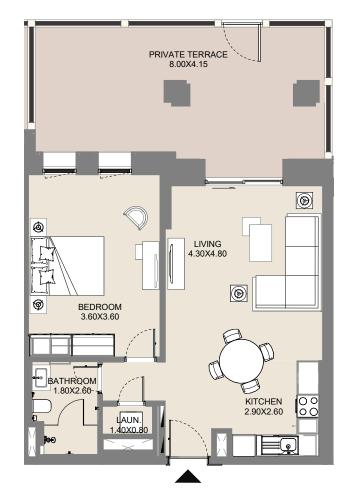












	UNIT No.	SUITE	AREA	BALCON	IY AREA	TOTAL AREA		
	G09	SQM	SQFT	SQM	SQFT	SQM	SQFT	
		62.41	671.78	31.54	339.49	93.95	1011.27	



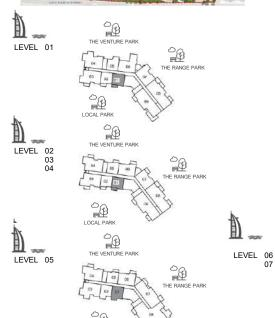


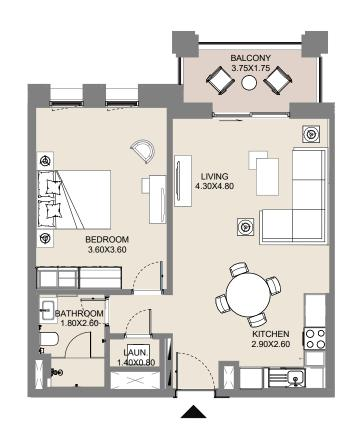


APARTMENT TYPE B1

LEVELS:1,2,3,4,5,6,7







UNIT No.	SUITE AREA		BALCONY AREA		TOTAL AREA		
101-201-301	SQM	SQFT	SQM	SQFT		SQM	SQFT
401-501-601 701	62.26	670.16	6.93	74.59	Min.	69.19	744.75
	62.26	670.16	7.41	79.76	Max.	69.67	749.92



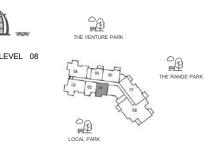
Lamaa

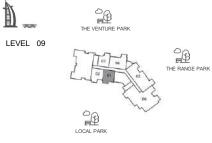
1 BEDROOM

APARTMENT TYPE B1

LEVELS:8,9









	BALCONY 3.80X1.90
BEDROOM 3.60X3.60	LIVING 4.30X4.80
BATHROOM 1.80X2.60 1.40X0.80	DINING KITCHEN 2.90X2.60

UNIT No.	SUITE AREA		BALCONY AREA		TOTAL AREA			
	SQM	SQFT	SQM	SQFT		SQM	SQFT	
801-901	62.13	668.76	7.58	81.59	Min.	69.71	750.35	
	62.26	670.16	7.58	81.59	Max.	69.84	751.75	

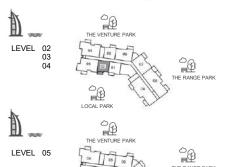


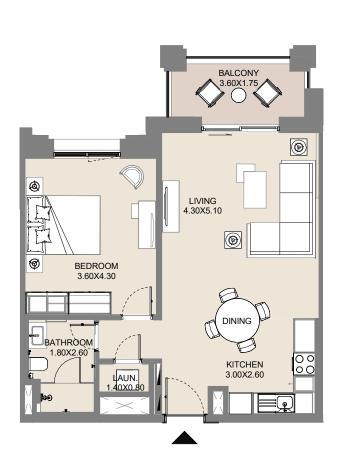
APARTMENT TYPE A1

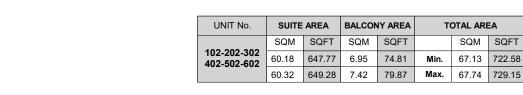
LEVELS:1,2,3,4,5,6,7













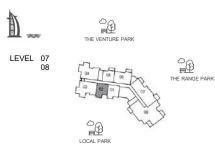
Lamaa

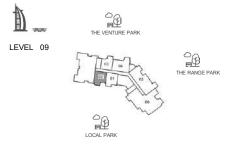


APARTMENT TYPE A1

LEVELS:7,8,9









	BALCONY 3.60X1.82
BEDROOM 3.60X3.70	LIVING 4.30X5.10
BATHROOM 1.80X2.60 1.40X0.80	DINING KITCHEN 2.90X2.60

UNIT No.	SUITE AREA		BALCON	IY AREA	TOTAL AREA			
	SQM	SQFT	SQM	SQFT		SQM	SQFT	
702-802-902	60.18	647.77	7.60	81.81	Min.	67.78	729.58	
	60.45	650.68	7.60	81.81	Max.	68.05	732.48	



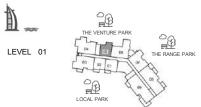




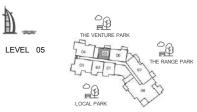
APARTMENT TYPE A1

LEVELS:1,2,3,4,5,6,7



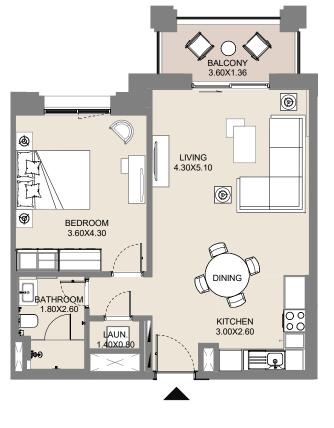












UNIT No.	SUITE AREA		BALCON	IY AREA	TOTAL AREA		
105-205-305	SQM	SQFT	SQM	SQFT		SQM	SQFT
405-505-605	61.07	657.35	6.57	70.72	Min.	67.64	728.07
705	61.07	657.35	7.04	75.78	Max.	68.11	733.13



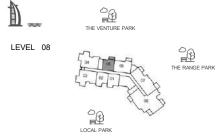
Lamaa

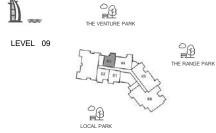
1 BEDROOM

APARTMENT TYPE A1

LEVELS:8,9









	BALGONY 3.80X1.60
	LIVING 4.30X5.10
BEDROOM 3.60X3.70 BATHROOM 1.80X2.60	DINING KITCHEN 2.90X2.60

	UNIT No.	SUITE	AREA	BALCON	IY AREA	TOTAL AREA	
	805-903	SQM	SQFT	SQM	SQFT	SQM	SQFT
		61.07	657.35	7.21	77.61	68.28	734.96



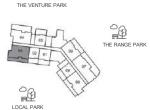


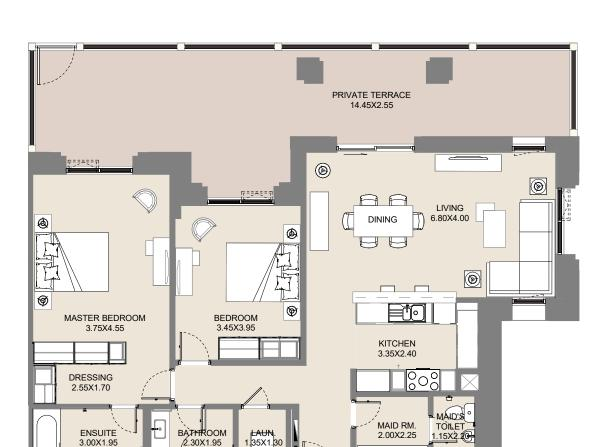
APARTMENT TYPE B1

LEVELS:GR









	UNIT No.	SUITE AREA		BALCON	IY AREA	TOTAL AREA		
	G03	SQM	SQFT	SQM	SQFT	SQM	SQFT	
		111.41	1199.21	44.71	481.25	156.12	1680.46	

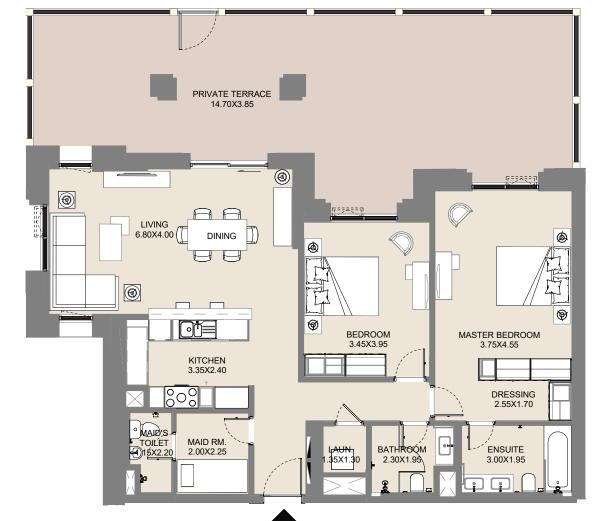


APARTMENT TYPE B1

LEVELS:GR







UNIT No.	SUITE AREA		BALCON	IY AREA	TOTAL AREA	
G04	SQM	SQFT	SQM	SQFT	SQM	SQFT
G04	111.70	1202.33	65.49	704.93	177.19	1906.56



Lamaa





APARTMENT TYPE C1

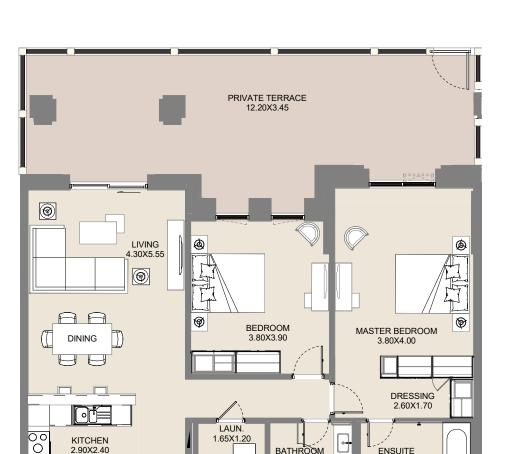
LEVELS:GR











UNIT No.	SUITE	AREA	BALCON	IY AREA	TOTAL AREA		
G06	SQM	SQFT	SQM	SQFT	SQM	SQFT	
	98.50	1060.25	45.40	488.68	143.90	1548.93	

3.00X1.95

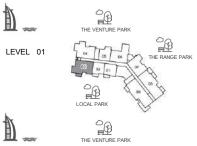


2 BEDROOM

APARTMENT TYPE B1

LEVELS:1,2,3,4,5,6













	3.60X2.00
MASTER BEDROOM 3.75X4.55	LIVING DINING 6.80X4.00 KITCHEN 3.35X2.40
DRESSING 2.55X1.70 ENSUITE 3.00X1.95 2.30X1.95 1.35X1.30	MAID RM. 2.00X2.25 1.15X2.26

NIT No.	SUITE AREA		BALCON	IY AREA	TOTAL AREA		
	SQM	SQFT	SQM	SQFT		SQM	SQFT
-203-303 503-603	111.50	1200.18	7.71	82.99	Min.	119.21	1283.17
	111.50	1200.18	8.18	88.05	Max.	119.68	1288.22

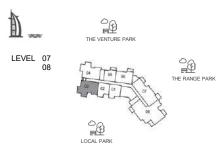


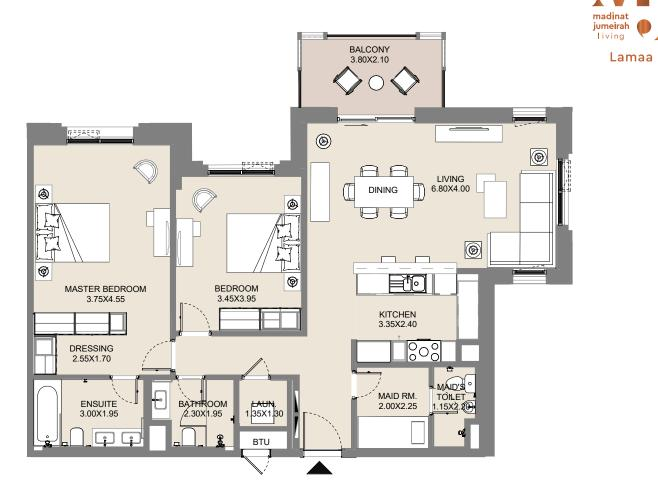


APARTMENT TYPE B1

LEVELS:7,8







	UNIT No.	SUITE AREA		BALCONY AREA		TOTAL AREA		
	703-803	SQM	SQFT	SQM	SQFT		SQM	SQFT
		111.38	1198.88	8.37	90.09	Min.	119.75	1288.98
		111.38	1198.88	8.38	90.20	Max.	119.76	1289.09



2 BEDROOM

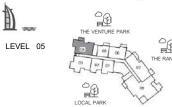
APARTMENT TYPE B1

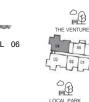
LEVELS:1,2,3,4,5,6













UNIT No.	SUITE	AREA	BALCON	IY AREA	T	ĒΑ	
	SQM	SQFT	SQM	SQFT		SQM	SQFT
104-204-304 404-504-604	111.94	1204.91	7.71	82.99	Min.	119.65	1287.90
	111.77	1203.08	8.18	88.05	Max.	119.95	1291.13

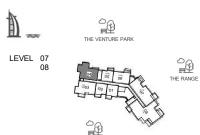




APARTMENT TYPE B1

LEVELS:7,8







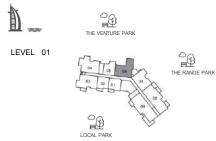
	UNIT No.	SUITE AREA		BALCONY AREA		TOTAL AREA		
		SQM	SQFT	SQM	SQFT		SQM	SQFT
	704-804	111.67	1202.01	8.38	90.20	Min.	120.05	1292.21
		111.74	1202.76	8.38	90.20	Max.	120.12	1292.96



APARTMENT TYPE A1

LEVELS:1







	UNIT No.	SUITE AREA		BALCON	IY AREA	TOTAL AREA		
	106	SQM	SQFT	SQM	SQFT	SQM	SQFT	
		95.04	1023.00	22.94	246.92	117.98	1269.93	





APARTMENT TYPE A1

LEVELS:2,3,4,5,6











AA MASTER BEDROOM 3.80X3.60 KITCHEN 2.90X2.40 ENSUITE 3.00X1.95

UNIT No.	SUITE AREA		BALCONY AREA		TOTAL AREA		
/	SQM	SQFT	SQM	SQFT		SQM	SQFT
206-306-406 506-606	94.98	1022.36	7.71	82.99	Min.	102.69	1105.35
555 555	95.21	1024.83	7.71	82.99	Max.	102.92	1107.82



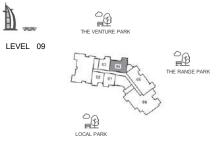
2 BEDROOM

APARTMENT TYPE A1

LEVELS:7,8,9









	BALCONY 3.60X1.92
FEFFEEN S	LIVING 4.30X5.55
MASTER BEDROOM 3.80X3.60 DRESSING 2.60X1.70	DINING
ENSUITE 3.00X1.95 BATHROOM 2.30X1.95 CONTROL OF THE CONTROL OF T	KITCHEN 2.90X2.40

	UNIT No.	SUITE AREA		BALCON	IY AREA	TOTAL AREA		
		SQM	SQFT	SQM	SQFT		SQM	SQFT
	706-806-904	95.04	1023.00	7.89	84.93	Min.	102.93	1107.93
		95.14	1024.08	7.89	84.93	Max.	103.03	1109.01

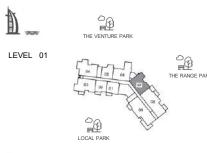


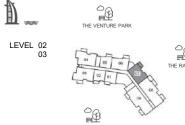


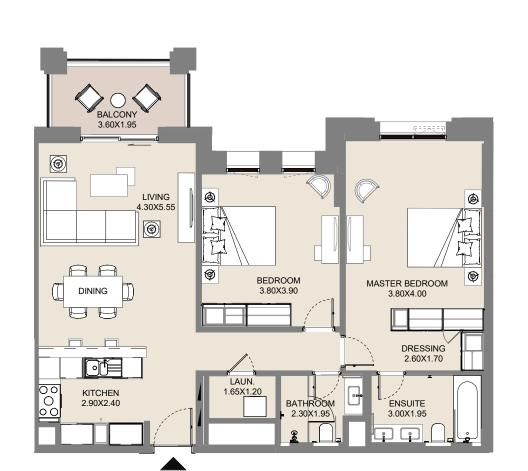
APARTMENT TYPE C1

LEVELS:1,2,3









UNIT No.	SUITE AREA		BALCONY AREA		TOTAL AREA		
	SQM	SQFT	SQM	SQFT		SQM	SQFT
107-207-307	98.40	1059.17	7.72	83.10	Min.	106.12	1147.27
	98.40	1059.17	8.20	88.26	Max.	106.60	1147.43



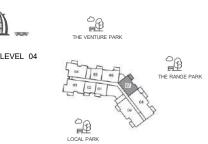
Lamaa

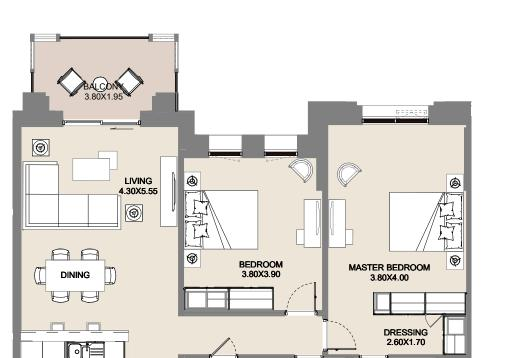
2 BEDROOM

APARTMENT TYPE C1

LEVELS:4







1.65X1.20

BATHROOM

	UNIT No.	SUITE	AREA	BALCON	IY AREA	TOTAL AREA	
	407	SQM	SQFT	SQM	SQFT	SQM	SQFT
		98.40	1059.17	8.08	86.97	106.48	1146.14





Lamaa

KITCHEN

2.90X2.40

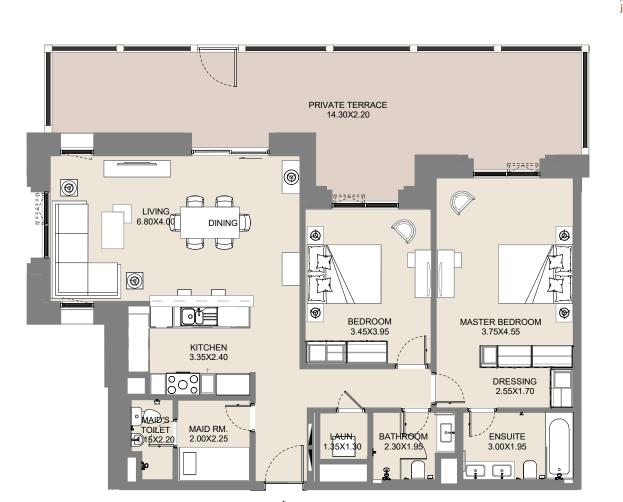
APARTMENT TYPE B1

LEVELS:GR









UNIT No.	SUITE	AREA	BALCON	IY AREA	TOTAL AREA	
G08	SQM	SQFT	SQM	SQFT	SQM	SQFT
	111.36	1198.67	44.32	477.06	155.68	1675.73

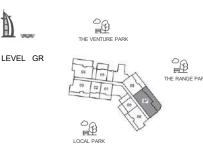
3 BEDROOM

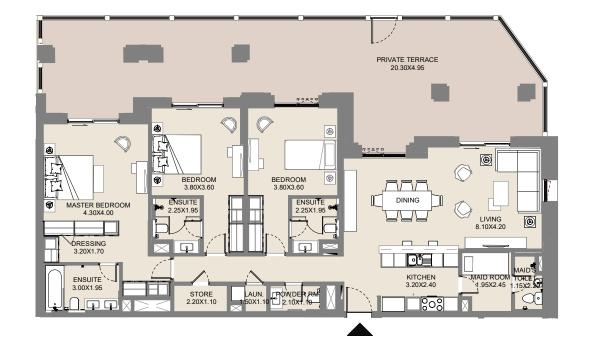
APARTMENT TYPE A2

LEVELS:GR



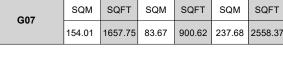






	UNIT No.	SUITE AREA		BALCON	IY AREA	TOTAL AREA		
	G07	SQM	SQFT	SQM	SQFT	SQM	SQFT	
		154.01	1657.75	83.67	900.62	237.68	2558.37	





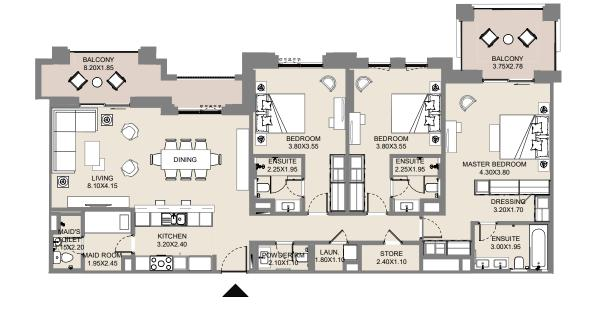
APARTMENT TYPE B1

LEVELS:5









	UNIT No.	SUITE AREA		BALCONY AREA		TOTAL AREA	
	507	SQM	SQFT	SQM	SQFT	SQM	SQFT
		154.30	1660.87	24.77	266.62	179.07	1926.49



Lamaa

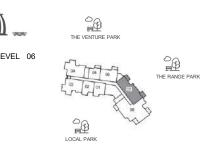


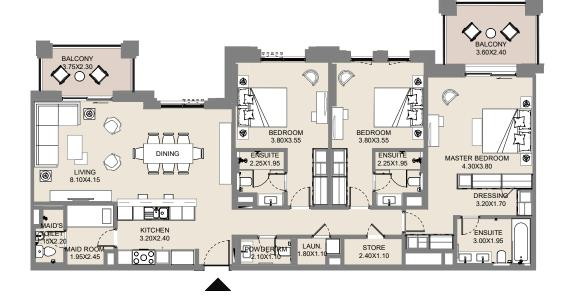
APARTMENT TYPE B1

LEVELS:6









	UNIT No.	SUITE	AREA	BALCON	IY AREA	TOTAL AREA	
	607	SQM	SQFT	SQM	SQFT	SQM	SQFT
		154.27	1660.55	18.28	196.76	172.55	1857.31



APARTMENT TYPE C1

LEVELS:1



3 BEDROOM

APARTMENT TYPE C1

LEVELS:2,3

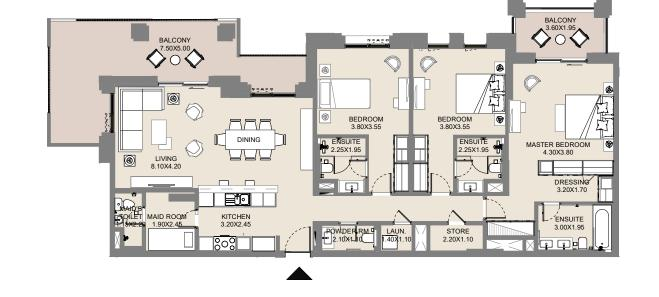






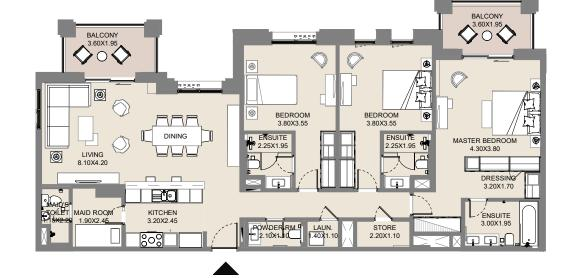












	UNIT No.	SUITE	AREA	BALCON	IY AREA	TOTAL AREA		
	109	SQM	SQFT	SQM	SQFT	SQM	SQFT	
		154.53	1663.35	37.16	399.99	191.69	2063.33	



UNIT No.	SUITE AREA		BALCON	IY AREA	TOTAL AREA		
209-309	SQM	SQFT	SQM	SQFT	SQM	SQFT	
209-309	154.43	1662.27	16.32	175.67	170.75	1837.9	



APARTMENT TYPE C1

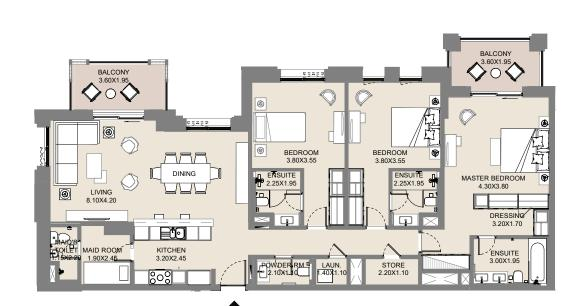
LEVELS:4











UNIT No. SUITE AREA BALCONY AREA TOTAL AREA SQM SQFT SQM SQFT SQM SQFT 154.43 1662.27 16.52 177.82 170.95 1840.09



Lamaa

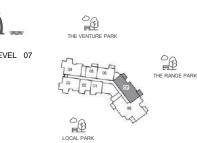
3 BEDROOM

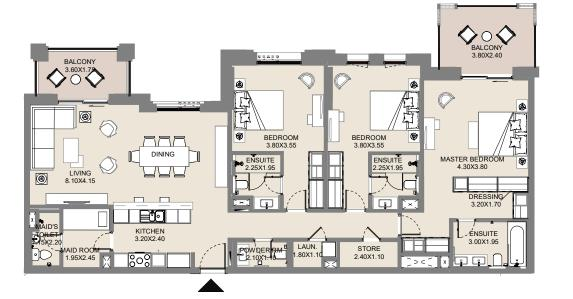
APARTMENT TYPE B1

LEVELS:7









	UNIT No.	SUITE	AREA	BALCON	IY AREA	TOTAL AREA	
	707	SQM	SQFT	SQM	SQFT	SQM	SQFT
		154.27	1660.55	18.54	199.56	172.81	1860.11

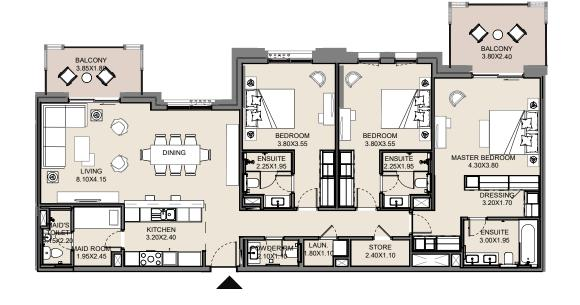


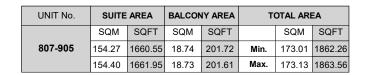
APARTMENT TYPE B1

LEVELS:8,9











Umeirah Living Lamaa

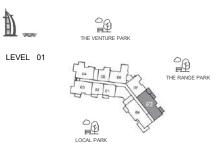
4 BEDROOM

APARTMENT TYPE A2

LEVELS:1









UNIT No.	SUITE AREA		BALCON	IY AREA	TOTAL AREA	
108	SQM	SQFT	SQM	SQFT	SQM	SQFT
	154.01	1657.75	26.54	285.67	180.55	1943.42





APARTMENT TYPE A2

LEVELS:4













	UNIT No.	SUITE AREA		BALCONY AREA		TOTAL AREA	
	408	SQM	SQFT	SQM	SQFT	SQM	SQFT
		154.01	1657.75	27.83	299.56	181.84	1957.31

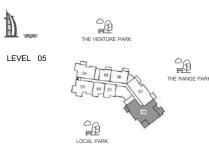


4 BEDROOM

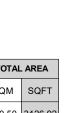
APARTMENT TYPE D1

LEVELS:5









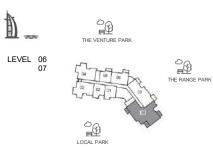




APARTMENT TYPE D1

LEVELS:6,7





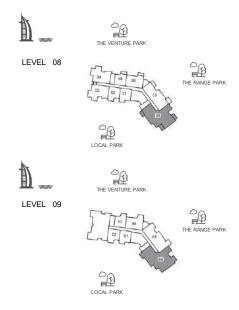




APARTMENT TYPE D1

LEVELS:8,9









TOTAL AREA

Lamaa



TOTAL AREA

SQM SQFT



APARTMENT TYPE A2

LEVELS:2,3

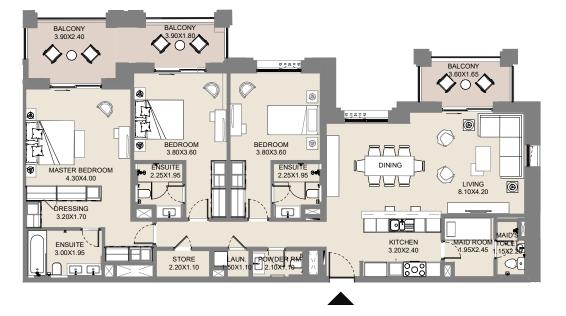












	UNIT No.	SUITE AREA		BALCONY AREA		TOTAL AREA		
	208-308	SQM	SQFT	SQM	SQFT		SQM	SQFT
		154.01	1657.75	27.58	296.87	Min.	181.59	1954.62
		154.01	1657.75	28.05	301.93	Max.	182.06	1959.68



