

SOBHA HARTLAND II



THE SOBHA WAY

Sobha Realty redefines the concept of luxury residential living with a repertoire of real estate projects across Dubai.

Pioneering the 'Backward Integration' model in real estate, Sobha Realty employs in-house mastery to create a unique offering of fine living that extends beyond customer's expectations.



The foremost backward integrated company known in the world with all the key competencies and in-house resources to deliver a project from conceptualization to completion ensuring:


Timely Delivery Unmatched Quality



ART OF THE DETAIL

At SOBHA, the 'Art of the Detail' is more than just a philosophy that permeates every aspect of their projects. Its meticulous attention to detail defines every project, crafting luxury living experiences that go beyond the ordinary.

From architectural precision to premium materials and innovative technologies, SOBHA's commitment to perfection ensures each property is a masterpiece of fine living.



SOBHAHARTLAND II

THE EPITOME OF LUXURY WATERFRONT LIVING

Sobha Hartland II is a testament to the phenomenal success of Sobha Hartland. It's a new luxury waterfront community of approximately 8 million square feet, near to Sobha Hartland. The best that the city has to offer. Sobha Hartland II is the legacy that will continue.



INTRODUCING



SKYSCAPE

AVENUE

SKYSCAPE AVENUE

Introducing Skyscape Avenue, where luxury living meets unparalleled vistas. Perched atop the city skyline, this residential tower redefines urban elegance with its breathtaking views, deluxe amenities, and expansive apartments. Experience a lifestyle of refinement and grandeur, where every moment is framed by the spectacular panorama of the cityscape. Welcome to a world where luxury meets the sky. Welcome to Skyscape Avenue.



A SKY HOME WITH A VIEW

Skyscape Avenue offers residents with choice of 1, 1.5, 2, 2.5 & 3 bed homes, offering an extraordinary vantage point above the city skyline. Each residence features expansive windows that frame panoramic views, providing a constant connection to the surrounding landscape.





DISCOVER UNPARALLELED URBAN LUXURY

Skyscape Avenue epitomizes urban luxury with its sleek design and premium finishes, setting new standards of sophistication.

From the opulent lobby to the serene waterfront terrace, every corner exudes unparalleled comfort and indulgence.

Experience waterfront living at its finest in the heart of the Sobha Hartland - II.



EVERY HORIZON TELLS A NEW STORY

At Skyscape Avenue, every horizon unveils a new chapter waiting to be explored. From the expansive windows of your residence, witness the captivating city skyline that stretches out before you. Marvel at iconic landmarks silhouetted against the changing colors of the sky, providing a dynamic backdrop that evolves throughout the day.



A TESTAMENT TO THE VIBRANT PULSE OF THE CITY

The panoramic views encompass a tapestry of urban life, showcasing bustling streets, architectural wonders, and natural landscapes harmoniously integrated into the cityscape. Whether it's the glittering lights of downtown after sunset or the serene morning fog rolling over the horizon, each scene invites you to immerse yourself in the narrative of city living.

EMBRACE THE SERENITY OF WATERFRONT LIVING

Luxury intertwines seamlessly with the serenity of waterfront living, offering a sanctuary where opulence meets tranquility. Embrace the gentle lull of waves and breathtaking views, enveloped in an ambiance of refined indulgence. Here, every moment is a symphony of luxury, echoing the serene rhythm of waterfront life.





A SANCTUARY OF TRANQUIL WATERS AND ENDLESS HORIZONS


The views awaken a profound sense of serenity, where tranquil waters and endless horizons evoke a sublime calmness. Each vista whispers tales of peace, inviting the soul to bask in the gentle embrace of nature's tranquility. In this sanctuary of beauty, every gaze is a journey into the depths of serene bliss.


IMMERSE YOURSELF IN CELESTIAL LIVING, METICULOUSLY PERFECTED IN EVERY DETAIL





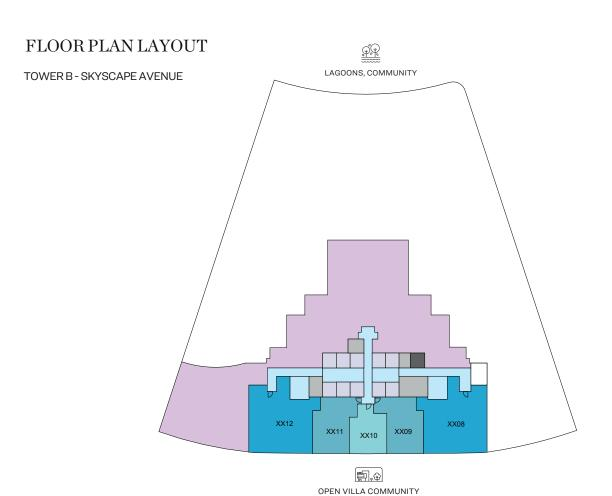
LOCATION MAP



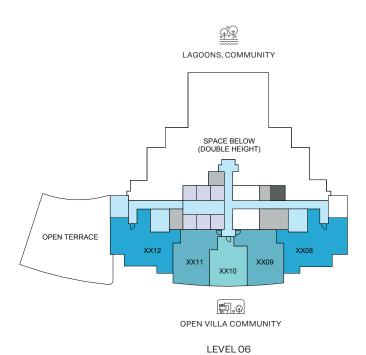


TOWER B

FLOOR AND UNIT PLANS



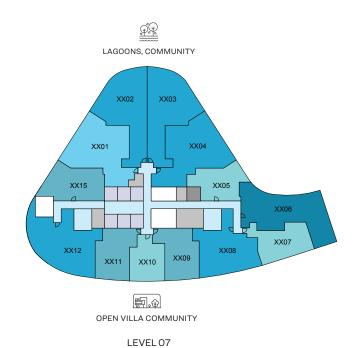


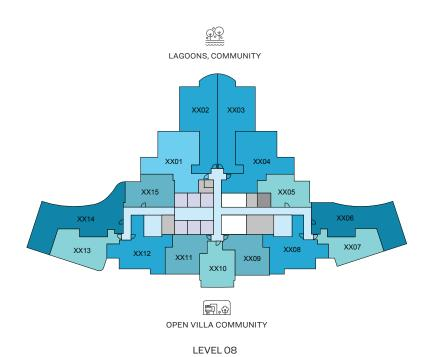


1 BED UNIT 2 BED UNIT 3 BED UNIT CIRCULATION LIFTS

1.5 BED UNIT 2.5 BED UNIT AMENITIES SERVICES GARBAGE ROOM



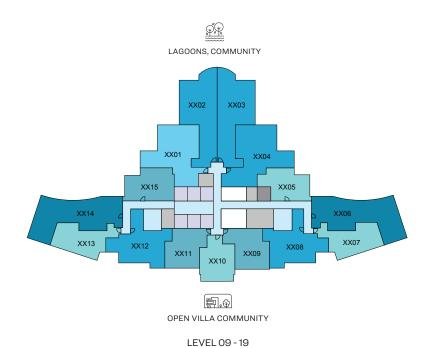


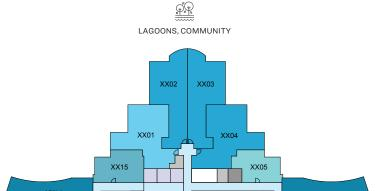


1 BED UNIT 2 BED UNIT 3 BED UNIT CIRCULATION LIFTS

1.5 BED UNIT 2.5 BED UNIT SERVICES GARBAGE ROOM





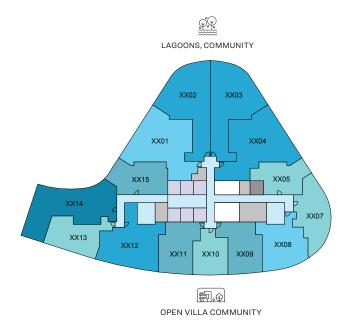


OPEN VILLA COMMUNITY

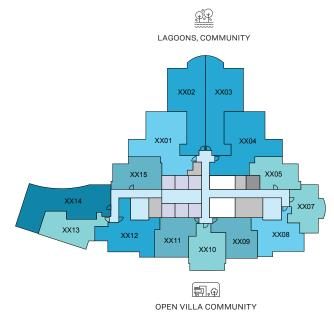
LEVEL 10 - 18, 20







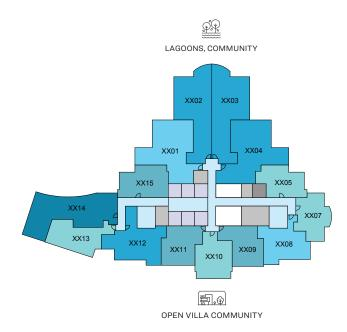




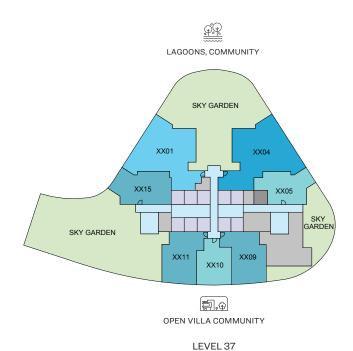
LEVEL 23-28, 30-31, 33-36





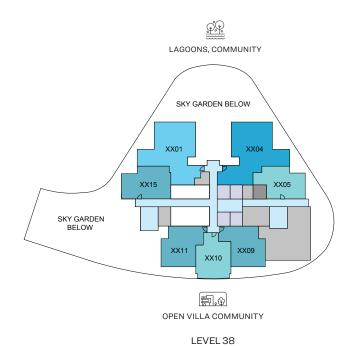


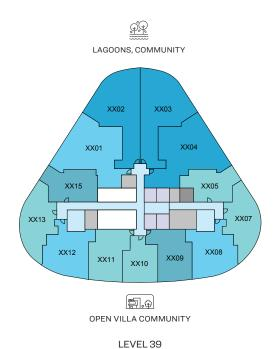








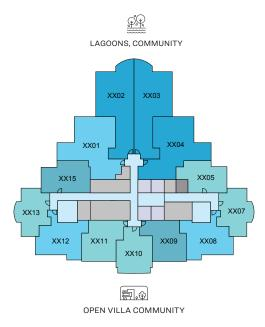




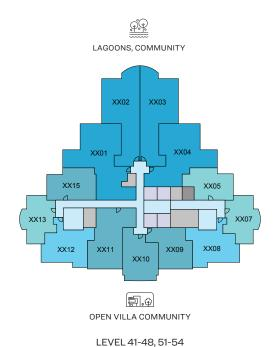
1 BED UNIT 2 BED UNIT CIRCULATION LIFTS

1.5 BED UNIT SERVICES GARBAGE ROOM







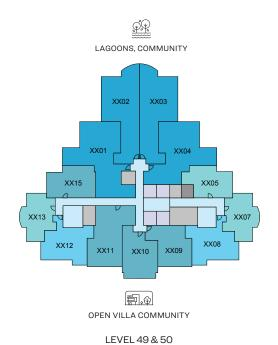


1 BED UNIT 2 BED UNIT CIRCULATION LIFTS

1.5 BED UNIT SERVICES GARBAGE ROOM

TOWER B - SKYSCAPE AVENUE





1 BED UNIT 2 BED UNIT CIRCULATION LIFTS

2.5 BED UNIT

1.5 BED UNIT

SERVICES

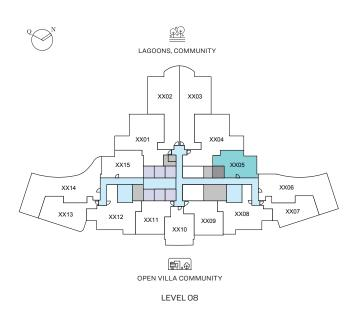
GARBAGE ROOM

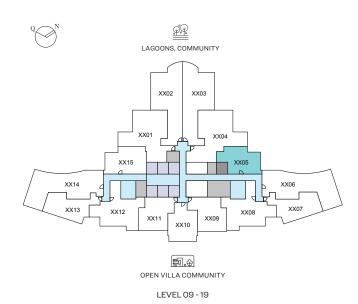
TYPE A (with powder room + balcony)

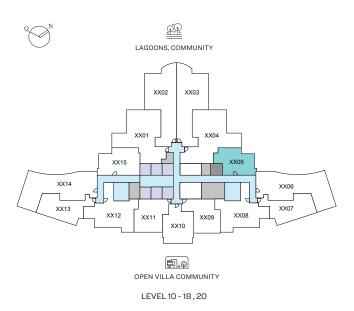
TOTAL SALEABLE AREA

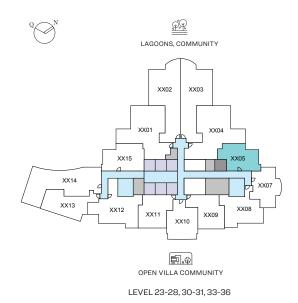
SUITE RANGE = 676.83 - 685.45 SQ.FT. BALCONY RANGE = 61.68 - 64.58 SQ.FT. TOTAL RANGE = 738.51 - 749.93 SQ.FT.











List of unit numbers with this unit plan:

VIEWS

Lagoons, Community, Amenities

B805, B905, B1005, B1105, B1205, B1305, B1405, B1505, B1605, B1705, B1805, B1905, B2005

Lagoons, Community

B2305, B2405, B2505, B2605, B2705, B2805, B2905, B3005, B3105, B3205, B3305, B3405

Lagoons, Community, Creek

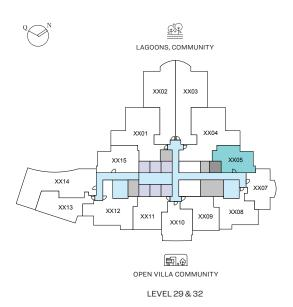
Disclaimer: 1. All dimensions are in metric, measured to wall finishes. 2. All materials, dimensions & drawings are approximate. 3. Information is subject to change without notice, at developer's absolute discretion. 4. Actual area may vary from the stated area. 5. Drawing are not to scale. 6. All images used are for illustrative purpose only and do not represent the actual size, features, specifications, fittings and furnishings. 7. The developer reserves the right to make revisions/ alterations, at its absolute discretion, without any liability whatsoever.

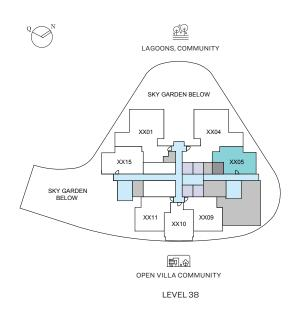
TYPE A (with powder room + balcony)

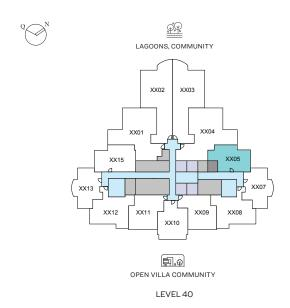
TOTAL SALEABLE AREA

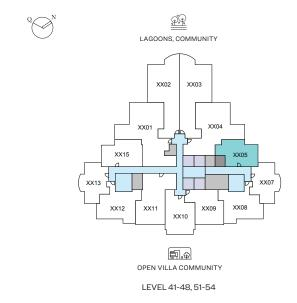
SUITE RANGE = 676.83 - 685.45 SQ.FT. BALCONY RANGE = 61.68 - 64.58 SQ.FT. TOTAL RANGE = 738.51 - 749.93 SQ.FT.











List of unit numbers with this unit plan:

VIEWS

Lagoons, Community, Amenities

B805, B905, B1005, B1105, B1205, B1305, B1405, B1505, B1605, B1705, B1805, B1905, B2005

Lagoons, Community

B2305, B2405, B2505, B2605, B2705, B2805, B2905, B3005, B3105, B3205, B3305, B3405

Lagoons, Community, Creek

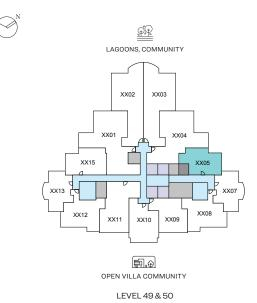
Disclaimer: 1. All dimensions are in metric, measured to wall finishes. 2. All materials, dimensions & drawings are approximate. 3. Information is subject to change without notice, at developer's absolute discretion. 4. Actual area may vary from the stated area. 5. Drawing are not to scale. 6. All images used are for illustrative purpose only and do not represent the actual size, features, specifications, fittings and furnishings. 7. The developer reserves the right to make revisions/ alterations, at its absolute discretion, without any liability whatsoever.

TYPE A (with powder room + balcony)

TOTAL SALEABLE AREA

SUITE RANGE = 676.83 - 685.45 SQ.FT. BALCONY RANGE = 61.68 - 64.58 SQ.FT. TOTAL RANGE = 738.51 - 749.93 SQ.FT.





List of unit numbers with this unit plan:

VIEWS

Lagoons, Community, Amenities

B805, B905, B1005, B1105, B1205, B1305, B1405, B1505, B1605, B1705, B1805, B1905, B2005

Lagoons, Community

B2305, B2405, B2505, B2605, B2705, B2805, B2905, B3005, B3105, B3205, B3305, B3405

Lagoons, Community, Creek

TYPE A (with powder room + balcony)

TOTAL SALEABLE AREA

SUITE RANGE = 676.83 - 685.45 SQ.FT. BALCONY RANGE = 61.68 - 64.58 SQ.FT. TOTAL RANGE = 738.51 - 749.93 SQ.FT.



List of unit numbers with this unit plan:

VIEWS

Lagoons, Community, Amenities

B805, B905, B1005, B1105, B1205, B1305, B1405, B1505, B1605, B1705, B1805, B1905, B2005

Lagoons, Community

B2305, B2405, B2505, B2605, B2705, B2805, B2905, B3005, B3105, B3205, B3305, B3405

Lagoons, Community, Creek

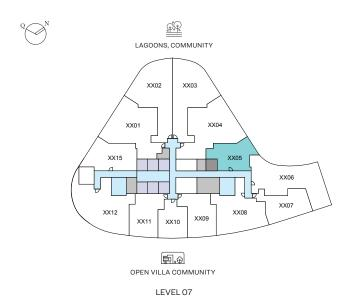


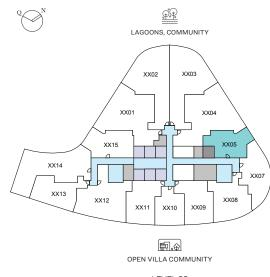
TYPE A (with powder room + yard) VARIANT 1

TOTAL SALEABLE AREA

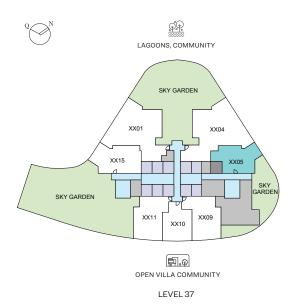
SUITE RANGE = 684.91 - 685.12 SQ.FT. YARD RANGE = 235.19 - 235.41 SQ.FT. TOTAL RANGE = 920.31 - 920.32 SQ.FT.

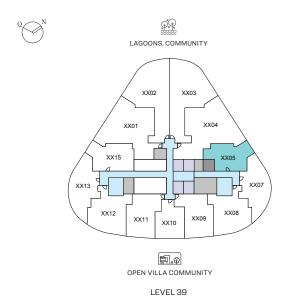
UNIT





LEVEL 22





List of unit numbers with this unit plan:

VIEWS

Lagoons, Community, Amenities B705

Lagoons, Community B2205

Lagoons, Community, Creek B3705, B3905

TYPE A (with powder room + yard) VARIANT 1

TOTAL SALEABLE AREA

SUITE RANGE = 684.91 - 685.12 SQ.FT. YARD RANGE = 235.19 - 235.41 SQ.FT. TOTAL RANGE = 920.31 - 920.32 SQ.FT.



List of unit numbers with this unit plan:

VIEWS

Lagoons, Community, Amenities B705

Lagoons, Community B2205

Lagoons, Community, Creek B3705, B3905

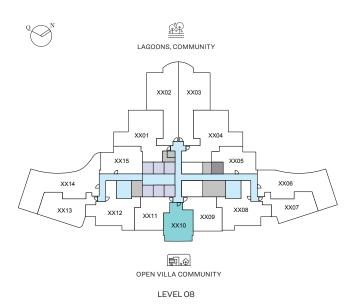


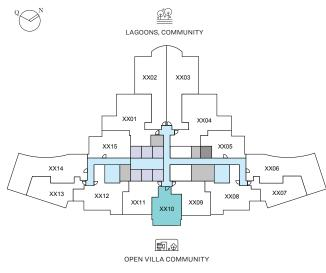
TYPE B (with powder room + balcony)

TOTAL SALEABLE AREA

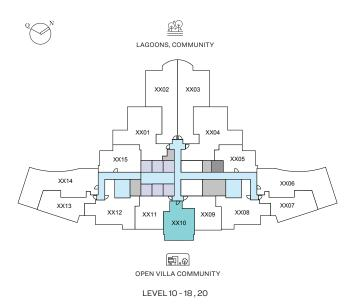
SUITE RANGE = 632.16 - 641.85 SQ.FT. BALCONY RANGE = 145.21 - 148.11 SQ.FT. TOTAL RANGE = 780.27 - 787.16 SQ.FT.

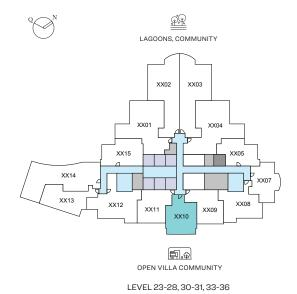






LEVEL 09 - 19





List of unit numbers with this unit plan:

VIEWS

Open Villa Community

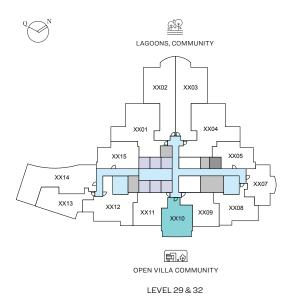
 $8810, 8910, 81010, 81110, 81210, 81310, 81410, 81510, 81610, 81710, 81810, 81910, 82010, 82310, 82410, 82510, \\ 82610, 82710, 82810, 82910, 83010, 83110, 83210, 83310, 83410, 83510, 83610, 83810$

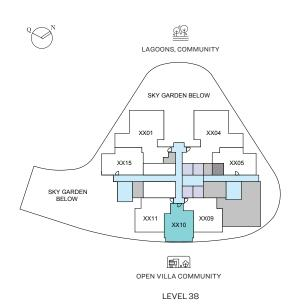
TYPE B (with powder room + balcony)

TOTAL SALEABLE AREA

SUITE RANGE = 632.16 - 641.85 SQ.FT. BALCONY RANGE = 145.21 - 148.11 SQ.FT. TOTAL RANGE = 780.27 - 787.16 SQ.FT.







List of unit numbers with this unit plan:

VIEWS

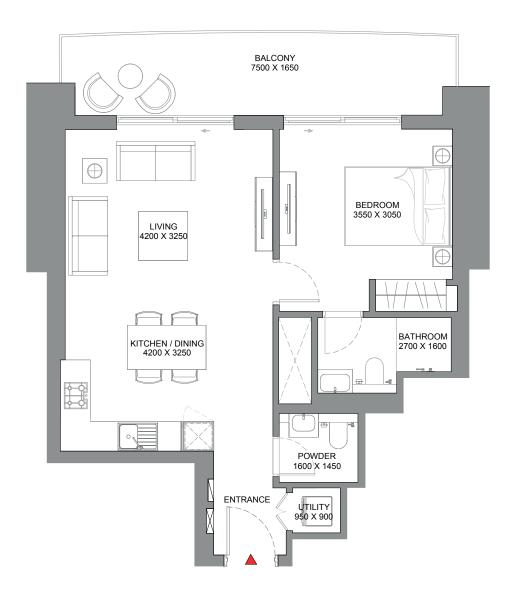
Open Villa Community

8810, 8910, 81010, 81110, 81210, 81310, 81410, 81510, 81610, 81710, 81810, 81910, 82010, 82310, 82410, 82510, 82610, 82710, 82810, 82910, 83010, 83110, 83210, 83310, 83410, 83510, 83610, 83810

TYPE B (with powder room + balcony)

TOTAL SALEABLE AREA

SUITE RANGE = 632.16 - 641.85 SQ.FT. BALCONY RANGE = 145.21 - 148.11 SQ.FT. TOTAL RANGE = 780.27 - 787.16 SQ.FT.





List of unit numbers with this unit plan:

VIEWS

Open Villa Community

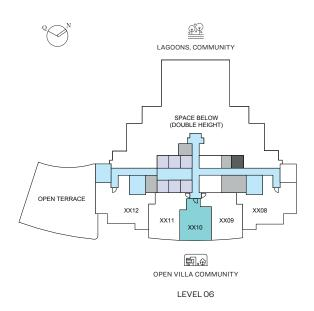
8810, 8910, 81010, 81110, 81210, 81310, 81410, 81510, 81610, 81710, 81810, 81910, 82010, 82310, 82410, 82510, 82610, 82710, 82810, 82910, 83010, 83110, 83210, 83310, 83410, 83510, 83610, 83810

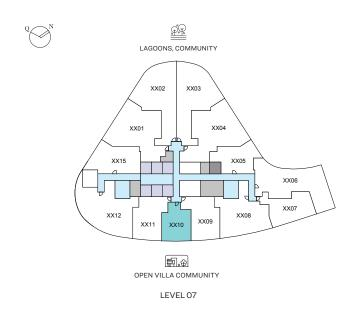
TYPE B (with powder room + yard) VARIANT 1

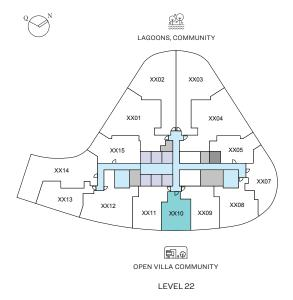
TOTAL SALEABLE AREA

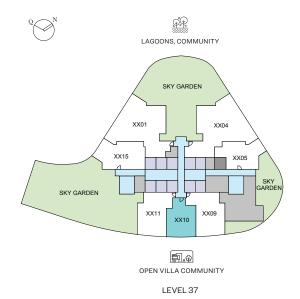
SUITE RANGE = 641.42 - 641.85 SQ.FT. YARD RANGE = 171.04 - 171.36 SQ.FT. TOTAL RANGE = 812.78 - 812.89 SQ.FT.











List of unit numbers with this unit plan:

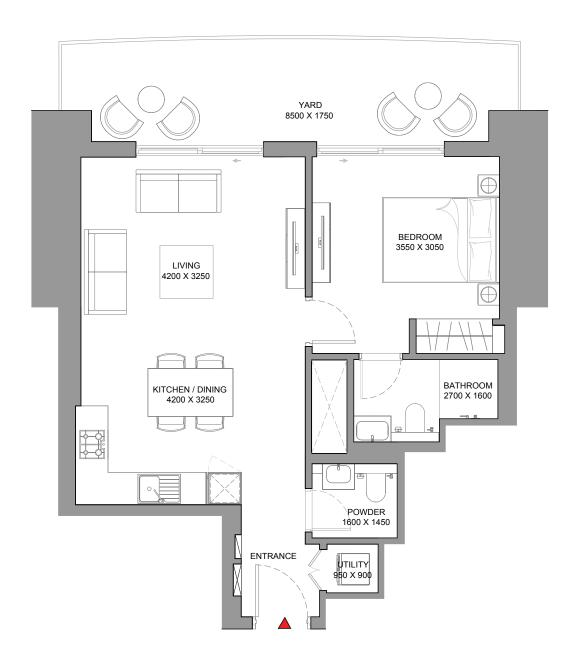
VIEWS

Open Villa Community B610, B710, B2210, B3710

TYPE B (with powder room + yard) VARIANT 1

TOTAL SALEABLE AREA

SUITE RANGE = 641.42 - 641.85 SQ.FT. YARD RANGE = 171.04 - 171.36 SQ.FT. TOTAL RANGE = 812.78 - 812.89 SQ.FT.





List of unit numbers with this unit plan:

VIEWS

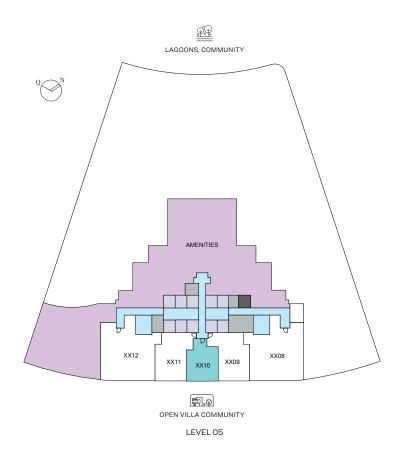
Open Villa Community B610, B710, B2210, B3710

TYPE B (with powder room + yard) VARIANT 2

TOTAL SALEABLE AREA

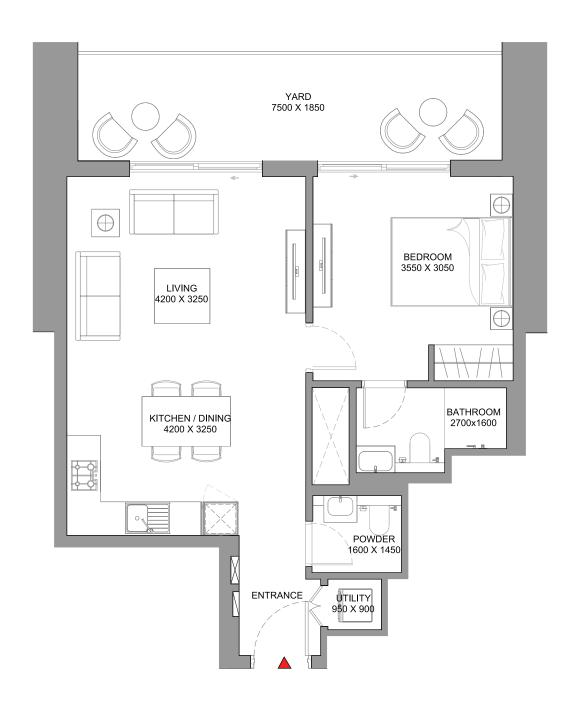
SUITE = 642.07 SQ.FT. YARD = 193.21 SQ.FT. TOTAL = 835.28 SQ.FT.





List of unit numbers with this unit plan:

VIEWS





List of unit numbers with this unit plan:

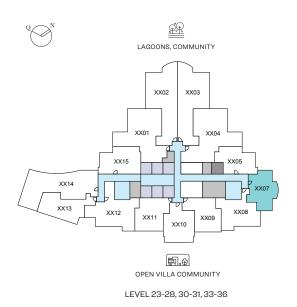
VIEWS

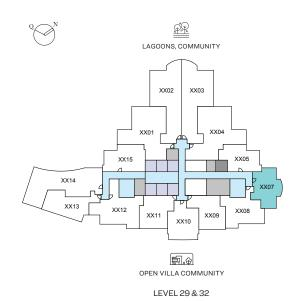
TYPE C (with powder room + balcony)

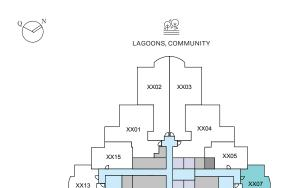
TOTAL SALEABLE AREA

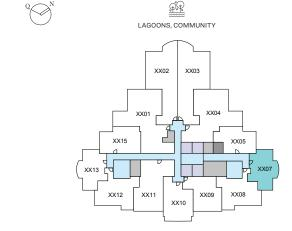
SUITE RANGE = 682.43 - 683.08 SQ.FT. BALCONY RANGE = 79.01 - 79.11 SQ.FT. TOTAL RANGE = 761.44 - 762.19 SQ.FT.











OPEN VILLA COMMUNITY

₽.₽

LEVEL 40

OPEN VILLA COMMUNITY
LEVEL 41-48, 51-54

1.

List of unit numbers with this unit plan:

VIEWS

Lagoons, Community, Open Villa Community

B2307, B2407, B2507, B2607, B2707, B2807, B2907, B3007, B3107, B3207, B3307, B3407

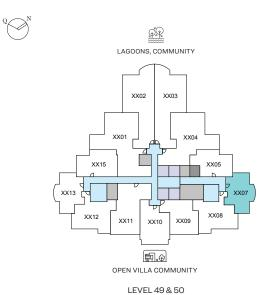
Lagoons, Community, Open Villa Community, Creek

TYPE C (with powder room + balcony)

TOTAL SALEABLE AREA

SUITE RANGE = 682.43 - 683.08 SQ.FT. BALCONY RANGE = 79.01 - 79.11 SQ.FT. TOTAL RANGE = 761.44 - 762.19 SQ.FT.





List of unit numbers with this unit plan:

VIEWS

Lagoons, Community, Open Villa Community
B2307, B2407, B2507, B2607, B2707, B2807, B2907, B3007, B3107, B3207, B3307, B3407

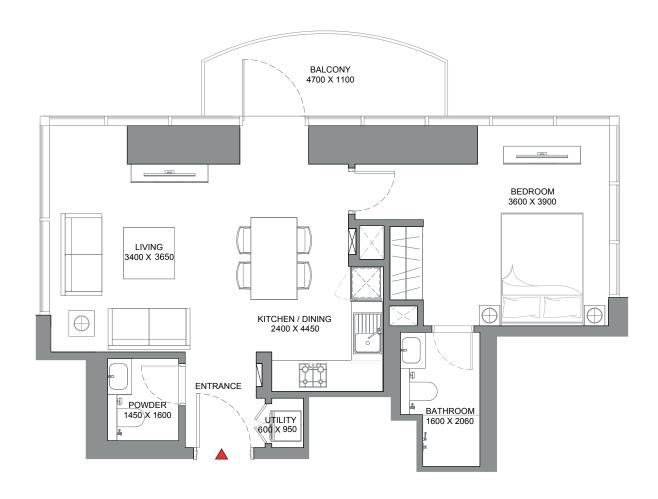
Lagoons, Community, Open Villa Community, Creek

B3507, B3607, B4007, B4107, B4207, B4307, B4407, B4507, B4607, B4707, B4807, B4907, B5007, B5107, B5207, B5307, B5407

TYPE C (with powder room + balcony)

TOTAL SALEABLE AREA

SUITE RANGE = 682.43 - 683.08 SQ.FT. BALCONY RANGE = 79.01 - 79.11 SQ.FT. TOTAL RANGE = 761.44 - 762.19 SQ.FT.





List of unit numbers with this unit plan:

VIEWS

Lagoons, Community, Open Villa Community

B2307, B2407, B2507, B2607, B2707, B2807, B2907, B3007, B3107, B3207, B3307, B3407

Lagoons, Community, Open Villa Community, Creek

B3507, B3607, B4007, B4107, B4207, B4307, B4407, B4507, B4607, B4707, B4807, B4907, B5007, B5107, B5207, B5307, B5407

TYPE C (with powder room + balcony) VARIANT 1

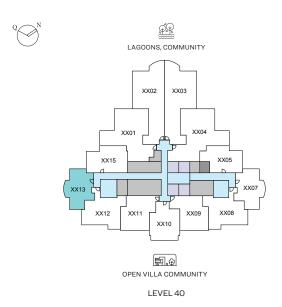
TOTAL SALEABLE AREA

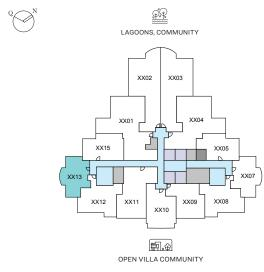
SUITE RANGE =682.97 - 683.08 SQ.FT.

BALCONY = 79.11 SQ.FT.

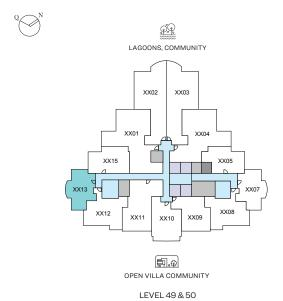
TOTAL RANGE = 762.08 - 762.19 SQ.FT.







LEVEL 41-48, 51-54



List of unit numbers with this unit plan:

VIEWS

Open Villa Community

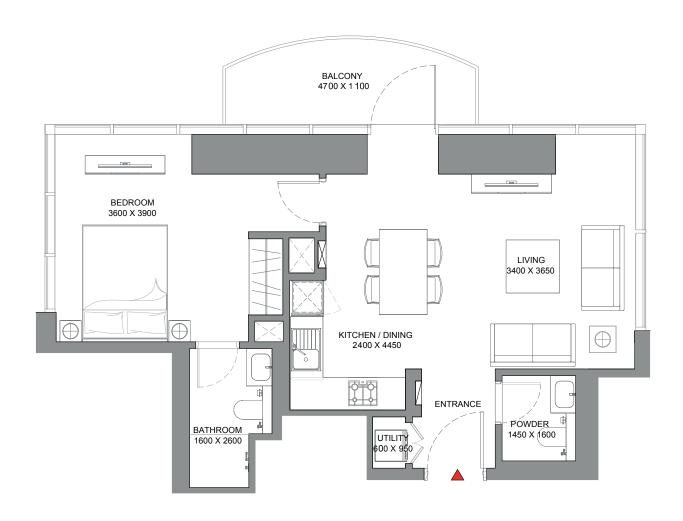
B4013, B4113, B4213, B4313, B4413, B4513, B4613, B4713, B4813, B4913, B5013, B5113, B5213, B5313, B5413

TYPE C (with powder room + balcony) VARIANT 1

TOTAL SALEABLE AREA

SUITE RANGE =682.97 - 683.08 SQ.FT. BALCONY = 79.11 SQ.FT.

TOTAL RANGE = 762.08 - 762.19 SQ.FT.





List of unit numbers with this unit plan:

VIEWS

Open Villa Community

B4013, B4113, B4213, B4313, B4413, B4513, B4613, B4713, B4813, B4913, B5013, B5113, B5213, B5313, B5413

TYPE C (with powder room + yard) VARIANT 2

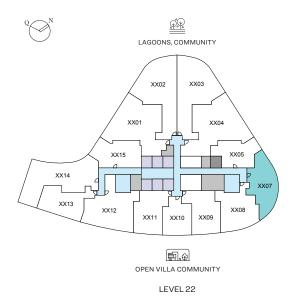
TOTAL SALEABLE AREA

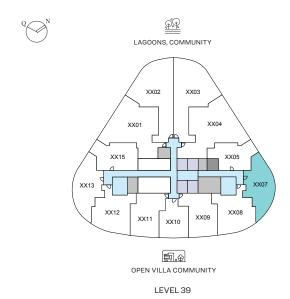
SUITE RANGE = 680.71 SQ.FT. - 680.82 SQ.FT.

YARD = 447.89 SQ.FT.

TOTAL RANGE = 1,128.60 SQ.FT. - 1,128.71 SQ.FT.







List of unit numbers with this unit plan:

VIEWS

Open Villa Community, Lagoons, Community B2207

Open Villa Community, Lagoons, Community, Creek B3907

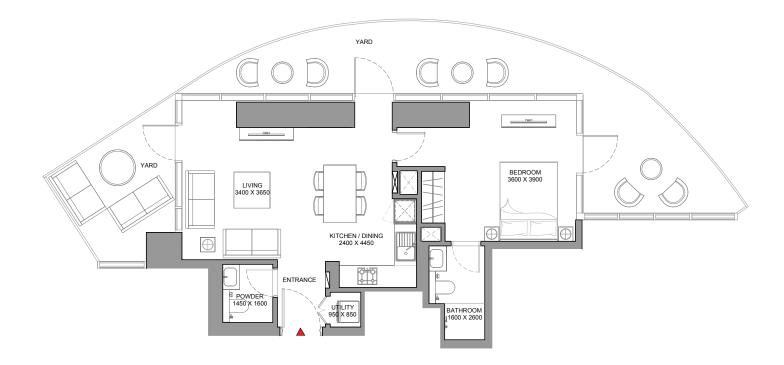
TYPE C (with powder room + yard) VARIANT 2

TOTAL SALEABLE AREA

SUITE RANGE = 680.71 SQ.FT. - 680.82 SQ.FT.

YARD = 447.89 SQ.FT.

TOTAL RANGE = 1,128.60 SQ.FT. - 1,128.71 SQ.FT.



List of unit numbers with this unit plan:

VIEWS

Open Villa Community, Lagoons, Community B2207

Open Villa Community, Lagoons, Community, Creek B3907

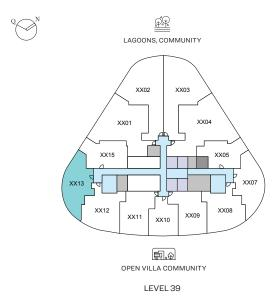


TYPE C (with powder room + yard) VARIANT 3

TOTAL SALEABLE AREA

SUITE = 681.36 SQ.FT. YARD = 446.81 SQ.FT. TOTAL = 1,128.17 SQ.FT.





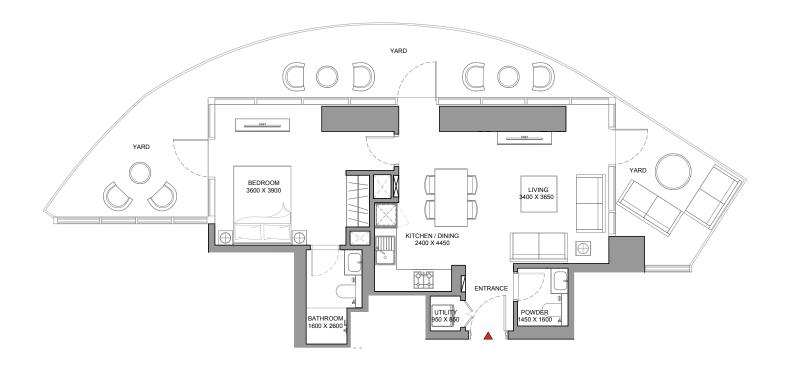
List of unit numbers with this unit plan:

VIEWS

TYPE C (with powder room + yard) VARIANT 3

TOTAL SALEABLE AREA

SUITE = 681.36 SQ.FT. YARD = 446.81 SQ.FT. TOTAL = 1,128.17 SQ.FT.





List of unit numbers with this unit plan:

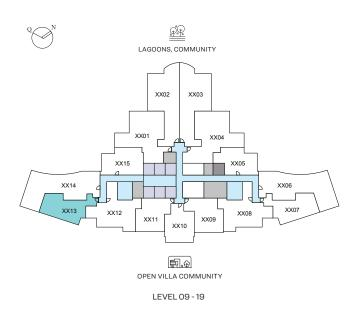
VIEWS

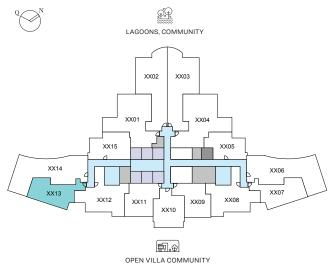
TYPE D (with powder room + balcony)

TOTAL SALEABLE AREA

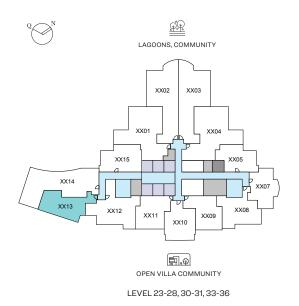
SUITE RANGE = 776.51 SQ.FT. - 783.61 SQ.FT. BALCONY RANGE = 67.27 SQ.FT. - 69.64 SQ.FT. TOTAL RANGE = 846.15 SQ.FT. - 850.88 SQ.FT.

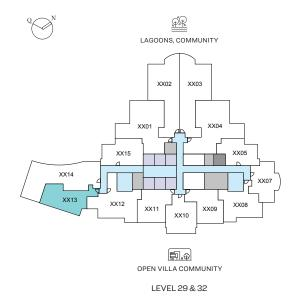






LEVEL 10 - 18, 20





List of unit numbers with this unit plan:

VIEWS

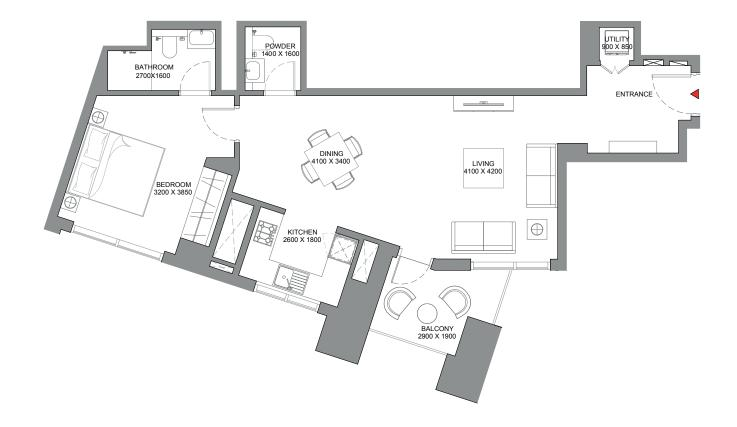
Open Villa Community

8913, B1013, B1113, B1213, B1313, B1413, B1513, B1613, B1713, B1813, B1913, B2013, B2313, B2413, B2513, B2613, B2713, B2813, B2913, B3013, B3113, B3213, B3313, B3413, B3513, B3613

TYPE D (with powder room + balcony)

TOTAL SALEABLE AREA

SUITE RANGE = 776.51 SQ.FT. - 783.61 SQ.FT. BALCONY RANGE = 67.27 SQ.FT. - 69.64 SQ.FT. TOTAL RANGE = 846.15 SQ.FT. - 850.88 SQ.FT.





List of unit numbers with this unit plan:

VIEWS

Open Villa Community

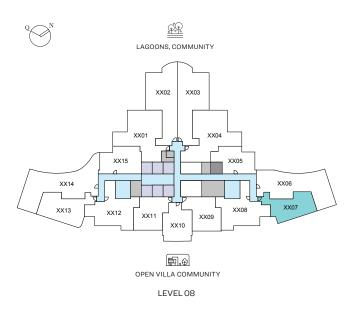
B913, B1013, B1113, B1213, B1313, B1413, B1513, B1613, B1713, B1813, B1913, B2013, B2313, B2413, B2513, B2613, B2713, B2813, B2913, B3013, B3113, B3213, B3313, B3413, B3513, B3613

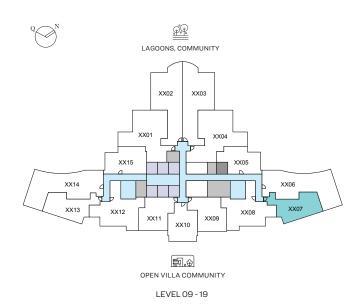
TOTAL SALEABLE AREA

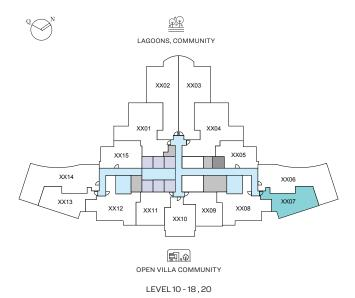
TYPE D (with powder room + balcony) VARIANT 1

SUITE RANGE = 776.19 SQ.FT. - 783.61 SQ.FT. BALCONY RANGE = 67.27 SQ.FT. - 69.64 SQ.FT. TOTAL RANGE = 845.83 SQ.FT. - 850.88 SQ.FT.









List of unit numbers with this unit plan:

VIEWS

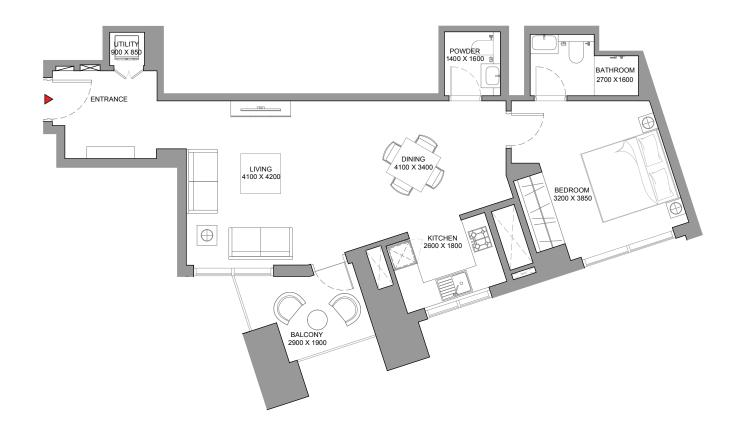
Open Villa Community

 $\tt B807, B907, B1007, B1107, B1207, B1307, B1407, B1507, B1607, B1707, B1807, B1907, B2007, B1807, B1807,$

TOTAL SALEABLE AREA

TYPE D (with powder room + balcony) VARIANT 1

SUITE RANGE = 776.19 SQ.FT. - 783.61 SQ.FT. BALCONY RANGE = 67.27 SQ.FT. - 69.64 SQ.FT. TOTAL RANGE = 845.83 SQ.FT. - 850.88 SQ.FT.





List of unit numbers with this unit plan:

VIEWS

Open Villa Community

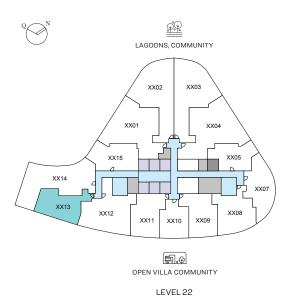
 $\tt B807, B907, B1007, B1107, B1207, B1307, B1407, B1507, B1607, B1707, B1807, B1907, B2007, B1707, B1807, B1807,$

TYPE D (with powder room + yard) VARIANT 2

TOTAL SALEABLE AREA

SUITE =775.11 SQ.FT. YARD = 254.46 SQ.FT. TOTAL = 1,029.57 SQ.FT.





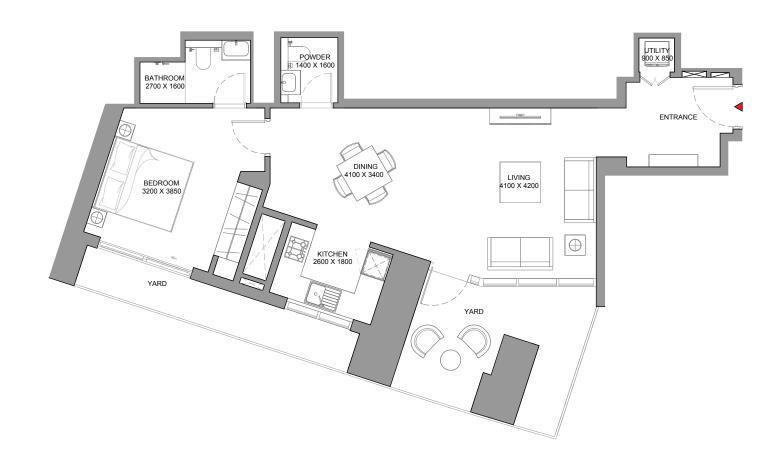
List of unit numbers with this unit plan:

VIEWS

TYPE D (with powder room + yard) VARIANT 2

TOTAL SALEABLE AREA

SUITE =775.11 SQ.FT. YARD = 254.46 SQ.FT. TOTAL = 1,029.57 SQ.FT.





List of unit numbers with this unit plan:

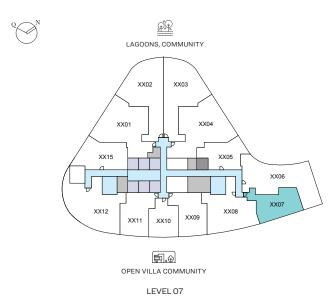
VIEWS

TYPE D (with powder room + yard) VARIANT 3

TOTAL SALEABLE AREA

SUITE = 774.57 SQ.FT. YARD = 254.57 SQ.FT. TOTAL = 1029.14 SQ.FT.





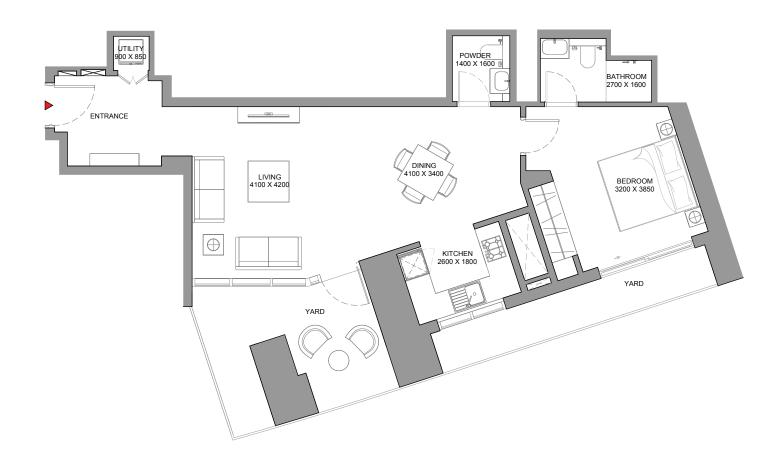
List of unit numbers with this unit plan:

VIEWS

TYPE D (with powder room + yard) VARIANT 3

TOTAL SALEABLE AREA

SUITE = 774.57 SQ.FT. YARD = 254.57 SQ.FT. TOTAL = 1029.14 SQ.FT.





List of unit numbers with this unit plan:

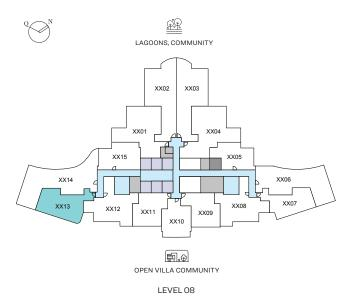
VIEWS

TYPE D (with powder room + yard) VARIANT 4

TOTAL SALEABLE AREA

SUITE = 774.89 SQ.FT. YARD = 247.25 SQ.FT. TOTAL = 1,022.14 SQ.FT.





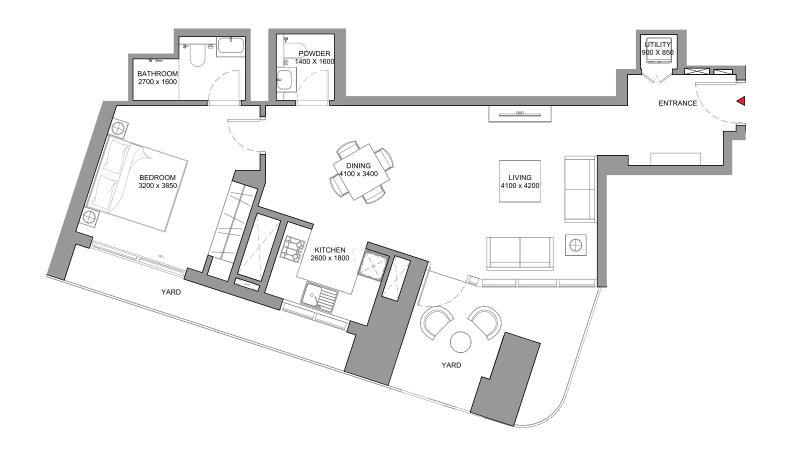
List of unit numbers with this unit plan:

VIEWS

TYPE D (with powder room + yard) VARIANT 4

TOTAL SALEABLE AREA

SUITE = 774.89 SQ.FT. YARD = 247.25 SQ.FT. TOTAL = 1,022.14 SQ.FT.





List of unit numbers with this unit plan:

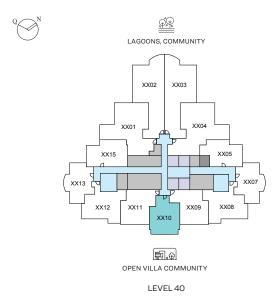
VIEWS

TYPE E (with powder room + yard)

TOTAL SALEABLE AREA

SUITE = 643.57 SQ.FT. YARD = 145.21 SQ.FT. TOTAL = 788.78 SQ.FT.





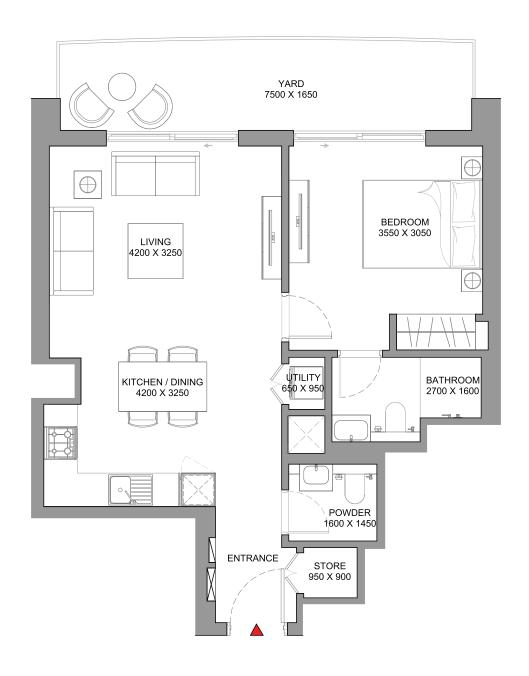
List of unit numbers with this unit plan:

VIEWS

TYPE E (with powder room + yard)

TOTAL SALEABLE AREA

SUITE = 643.57 SQ.FT. YARD = 145.21 SQ.FT. TOTAL = 788.78 SQ.FT.





List of unit numbers with this unit plan:

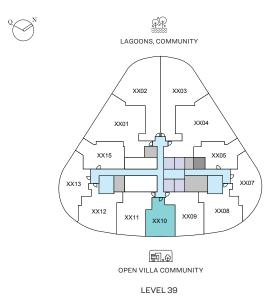
VIEWS

TYPE E (with powder room + yard) VARIANT 1

TOTAL SALEABLE AREA

SUITE = 643.47 SQ.FT. YARD = 171.15 SQ.FT. TOTAL = 814.62 SQ.FT.





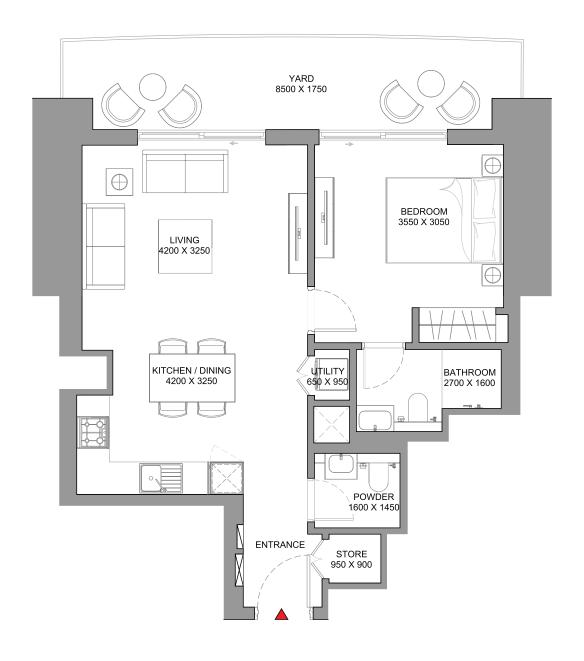
List of unit numbers with this unit plan:

VIEWS

TYPE E (with powder room + yard) VARIANT 1

TOTAL SALEABLE AREA

SUITE = 643.47 SQ.FT. YARD = 171.15 SQ.FT. TOTAL = 814.62 SQ.FT.





List of unit numbers with this unit plan:

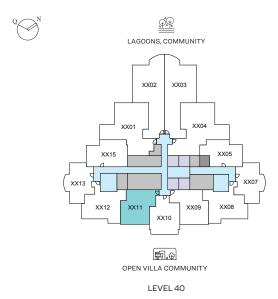
VIEWS

TYPE F (with powder room + balcony)

TOTAL SALEABLE AREA

SUITE = 798.04 SQ.FT. BALCONY = 77.61 SQ.FT. TOTAL = 875.65 SQ.FT.





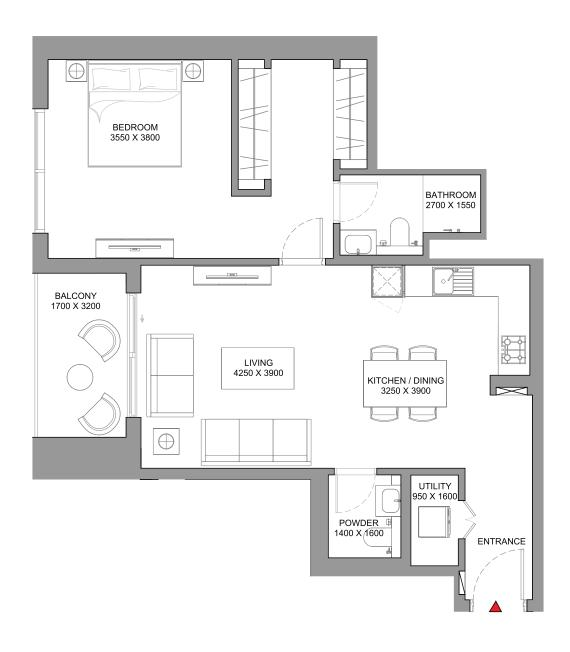
List of unit numbers with this unit plan:

VIEWS

TYPE F (with powder room + balcony)

TOTAL SALEABLE AREA

SUITE = 798.04 SQ.FT. BALCONY = 77.61 SQ.FT. TOTAL = 875.65 SQ.FT.





List of unit numbers with this unit plan:

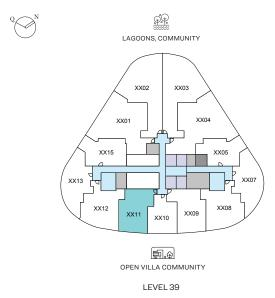
VIEWS

TYPE F (with powder room + yard) VARIANT 1

TOTAL SALEABLE AREA

SUITE = 796.85 SQ.FT. YARD = 300.31 SQ.FT. TOTAL = 1,097.16 SQ.FT.





List of unit numbers with this unit plan:

VIEWS

TYPE F (with powder room + yard) VARIANT 1

TOTAL SALEABLE AREA

SUITE = 796.85 SQ.FT. YARD = 300.31 SQ.FT. TOTAL = 1,097.16 SQ.FT.





List of unit numbers with this unit plan:

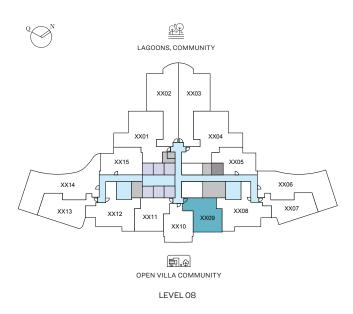
VIEWS

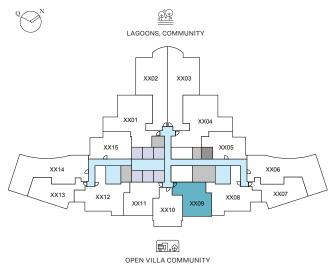
TYPE A (with study room, powder room + balcony)

TOTAL SALEABLE AREA

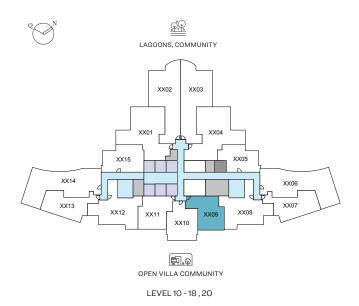
SUITE RANGE = 797.82 SQ.FT. - 799.65 SQ.FT. BALCONY RANGE = 76.42 SQ.FT. - 77.61 SQ.FT. TOTAL RANGE = 874.24 SQ.FT. - 877.26 SQ.FT.

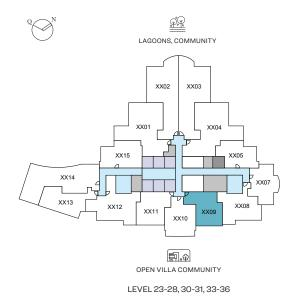






LEVEL 09 - 19





List of unit numbers with this unit plan:

VIEWS

Open Villa Community

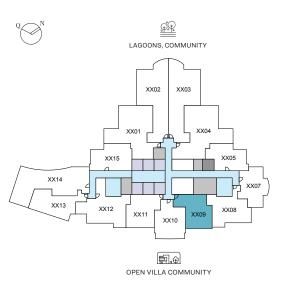
B809, B909, B1009, B1109, B1209, B1309, B1409, B1509, B1609, B1709, B1809, B1909, B2009, B2309, B2409, B2509, B2609, B2709, B2809, B2909, B3009, B3109, B3209, B3309, B3409, B3509, B3609, B3809, B4009, B4109, B4209, B4309, B4409, B4509, B4609, B4709, B4809, B4909, B5009, B5109, B5209, B5309, B5409

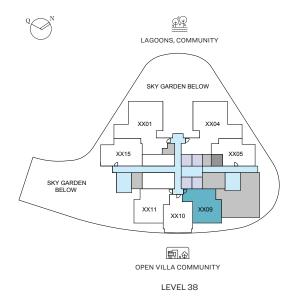
TYPE A (with study room, powder room + balcony)

TOTAL SALEABLE AREA

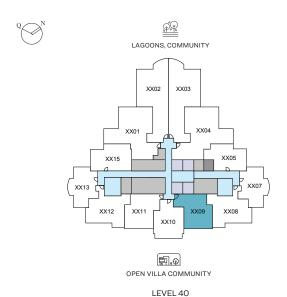
SUITE RANGE = 797.82 SQ.FT. - 799.65 SQ.FT. BALCONY RANGE = 76.42 SQ.FT. - 77.61 SQ.FT. TOTAL RANGE = 874.24 SQ.FT. - 877.26 SQ.FT.

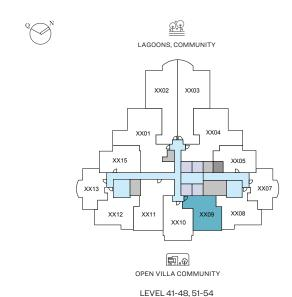
UNIT





LEVEL 29 & 32





List of unit numbers with this unit plan:

VIEWS

Open Villa Community

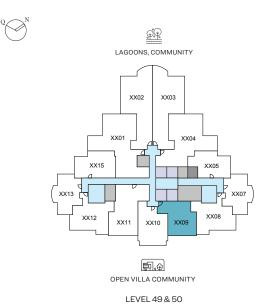
B809, B909, B1009, B1109, B1209, B1309, B1409, B1509, B1609, B1709, B1809, B1909, B2009, B2309, B2409, B2509, B2609, B2709, B2809, B2909, B3009, B3109, B3209, B3309, B3409, B3509, B3609, B3809, B4009, B4109, B4209, B4309, B4409, B4509, B4609, B4709, B4809, B4909, B5009, B5109, B5209, B5309, B5409

TYPE A (with study room, powder room + balcony)

TOTAL SALEABLE AREA

SUITE RANGE = 797.82 SQ.FT. - 799.65 SQ.FT. BALCONY RANGE = 76.42 SQ.FT. - 77.61 SQ.FT. TOTAL RANGE = 874.24 SQ.FT. - 877.26 SQ.FT.





List of unit numbers with this unit plan:

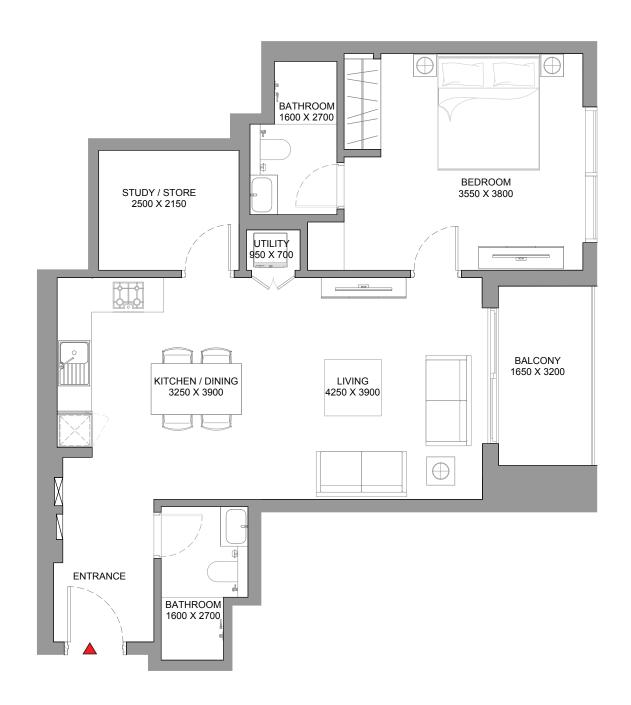
VIEWS

Open Villa Community

B809, B909, B1009, B1109, B1209, B1309, B1409, B1509, B1609, B1709, B1809, B1909, B2009, B2309, B2409, B2509, B2609, B2709, B2809, B2909, B3009, B3109, B3209, B3309, B3409, B3509, B3609, B3809, B4009, B4109, B4209, B4309, B4409, B4509, B4609, B4709, B4809, B4909, B5009, B5109, B5209, B5309, B5409

TYPE A (with study room, powder room + balcony)

SUITE RANGE = 797.82 SQ.FT. - 799.65 SQ.FT. BALCONY RANGE = 76.42 SQ.FT. - 77.61 SQ.FT. TOTAL RANGE = 874.24 SQ.FT. - 877.26 SQ.FT.





List of unit numbers with this unit plan:

VIEWS

Open Villa Community

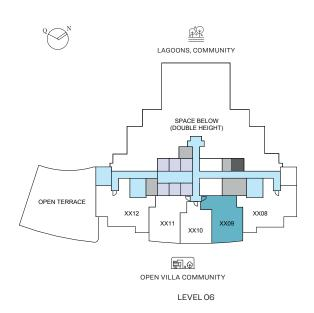
B809, B909, B1009, B1109, B1209, B1309, B1409, B1509, B1609, B1709, B1809, B1909, B2009, B2309, B2409, B2509, B2609, B2709, B2809, B2909, B3009, B3109, B3209, B3309, B3409, B3509, B3609, B3809, B4009, B4109, B4209, B4309, B4409, B4509, B4609, B4709, B4809, B4909, B5009, B5109, B5209, B5309, B5409

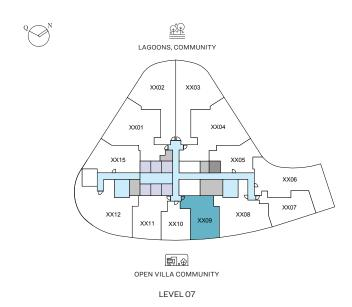
TOTAL SALEABLE AREA

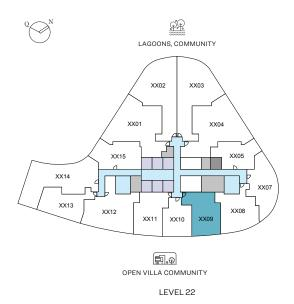
TYPE A (with study room, powder room + yard) VARIANT 1

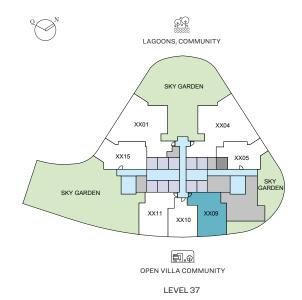
SUITE RANGE = 798.14 SQ.FT. - 799.65 SQ.FT. YARD RANGE = 299.13 SQ.FT. - 300.42 SQ.FT. TOTAL RANGE = 1,098.45 SQ.FT. - 1,098.78 SQ.FT.











List of unit numbers with this unit plan:

VIEWS

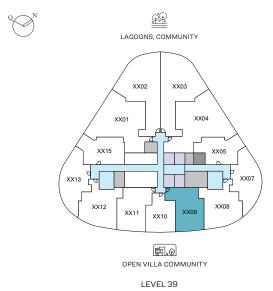
Open Villa Community B609, B709, B2209, B3709, B3909

TOTAL SALEABLE AREA

TYPE A (with study room, powder room + yard) VARIANT 1

SUITE RANGE = 798.14 SQ.FT. - 799.65 SQ.FT. YARD RANGE = 299.13 SQ.FT. - 300.42 SQ.FT. TOTAL RANGE = 1,098.45 SQ.FT. - 1,098.78 SQ.FT.





List of unit numbers with this unit plan:

VIEWS

Open Villa Community B609, B709, B2209, B3709, B3909

TOTAL SALEABLE AREA

TYPE A (with study room, powder room + yard) VARIANT 1

SUITE RANGE = 798.14 SQ.FT. - 799.65 SQ.FT. YARD RANGE = 299.13 SQ.FT. - 300.42 SQ.FT. TOTAL RANGE = 1,098.45 SQ.FT. - 1,098.78 SQ.FT.





List of unit numbers with this unit plan:

VIEWS

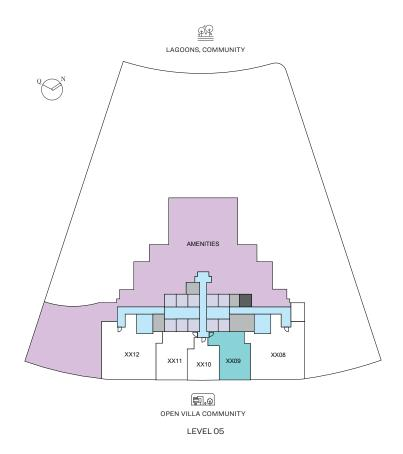
Open Villa Community B609, B709, B2209, B3709, B3909

TYPE A (with study room, powder room + yard) VARIANT 2

TOTAL SALEABLE AREA

SUITE = 798.04 SQ.FT. YARD = 350.47 SQ.FT. TOTAL = 1,148.51 SQ.FT.





List of unit numbers with this unit plan:

VIEWS

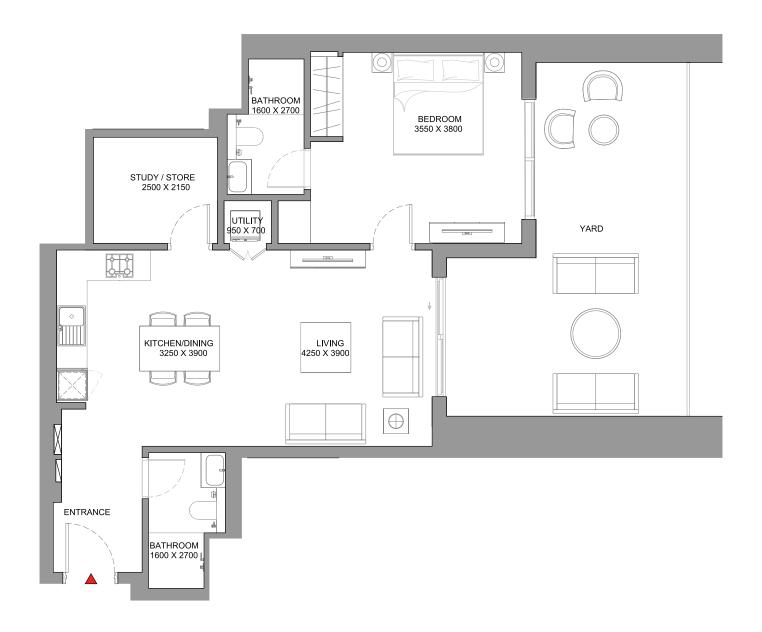
Open Villa Community B509

1.5 DEDITOOMITH THEINT

TOTAL SALEABLE AREA

SUITE = 798.04 SQ.FT. YARD = 350.47 SQ.FT. TOTAL = 1,148.51 SQ.FT.

TYPE A (with study room, powder room + yard) VARIANT 2





List of unit numbers with this unit plan:

VIEWS

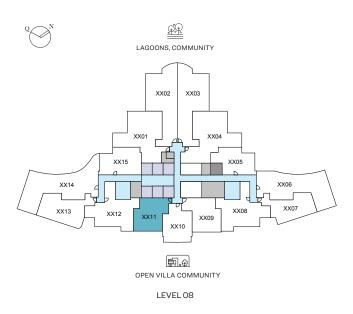
Open Villa Community B509

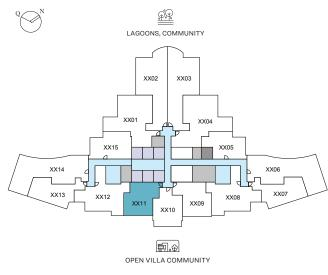
TYPE B (with study room, powder room + balcony)

TOTAL SALEABLE AREA

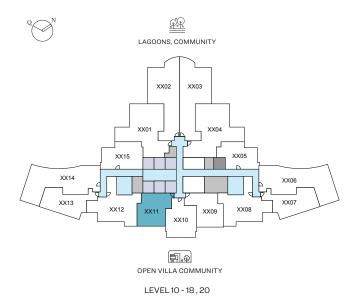
SUITE RANGE = 788.99 SQ.FT. - 789.75 SQ.FT. BALCONY RANGE = 76.64 SQ.FT. - 77.61 SQ.FT. TOTAL RANGE = 865.63 SQ.FT. - 867.36 SQ.FT.

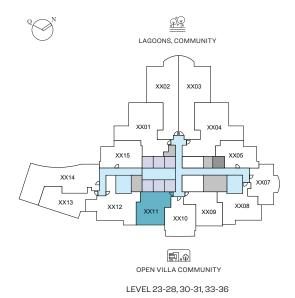






LEVEL 09 - 19





List of unit numbers with this unit plan:

VIEWS

Open Villa Community

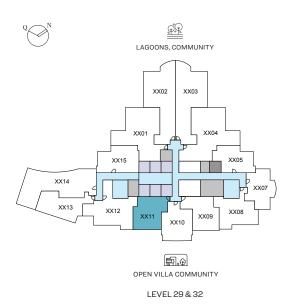
8811, 8911, 81011, 81111, 81211, 81311, 81411, 81511, 81611, 81711, 81811, 81911, 82011, 82311, 82411, 82511, 82611, 82711, 82811, 81911, 81911, 81911, 81911, 81911, 81911, 81911, 81911, 81911, 81911, 81911, 81911, 81911, 81911, 81911, 81911, 81911, 81911, 81911, 81911, 81911, 81911, 81911, 81911, 81911, 81911, 81911, 81911, 81911, 81911, 81911, 81911, 81911, 81911, 81911, 81911, 81911, 81911, 81911, 81911, 81911, 81911, 81911, 81911, 81911, 81911, 81911, 81911, 81911, 81911, 81911, 81911, 81911, 81911, 81911, 81911, 81911, 81911, 81911, 81911, 81911, 81911, 81911, 81911, 81911, 81911, 81911, 81911, 81911, 81911, 81911, 81911, 81911, 81911, 81911, 81911, 81911, 81911, 81911, 81911, 81911, 81911, 81911, 81911, 81911, 81911, 81911, 81911, 81911, 81911, 81911, 81911, 81911, 81911, 81911, 81911, 81911, 81911, 81911, 81911, 81911, 81911, 81911, 81911, 81911, 81911, 81911, 81911, 81911, 81911, 81911, 81911, 81911, 81911, 81911, 81911, 81911, 81911, 81911, 81911, 81911, 81911, 81911, 81911, 81911, 81911, 81911, 81911, 81911, 81911, 81911, 81911, 81911, 81911, 81911, 81911, 81911, 81911, 81911, 81911, 81911, 81911, 81911, 81911, 81911, 81911, 81911, 81911, 81911, 81911, 81911, 81911, 81911, 81911, 81911, 81911, 81911, 81911, 81911, 81911, 81911, 81911, 81911, 81911, 81911, 81911, 81911, 81911, 81911, 81911, 81911, 81911, 81911, 81911, 81911, 81911, 81911, 81911, 81911, 81911, 81911, 81911, 81911, 81911, 81911, 81911, 81911, 81911, 81911, 81911, 81911, 81911, 81911, 81911, 81911, 81911, 81911, 81911, 81911, 81911, 81911, 81911, 81911, 81911, 81911, 81911, 81911, 81911, 81911, 81911, 81911, 81911, 81911, 81911, 81911, 81911, 81911, 81911, 81911, 81911, 81911, 81911, 81911, 81911, 81911, 81911, 81911, 819111, 81911, 81911, 81911, 81911, 81911, 81911, 81911, 81911, 819111, 81911, 81911, 81911, 81911, 81911, 81911, 81911, 81911, 819111, 81911, 81911, 81911, 81911, 81911, 81911, 81911, 81911, 819111, 81911, 81911, 819111, 819111, 81911, 81911, 81911, 81911, 81911, 81911, 81911, 81911, 81911, 81911, 81911, 81911, 81911, 819B2911, B3011, B3111, B3211, B3311, B3411, B3511, B3611, B3811

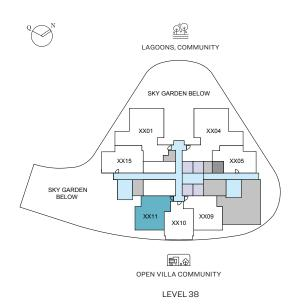
TYPE B (with study room, powder room + balcony)

TOTAL SALEABLE AREA

SUITE RANGE = 788.99 SQ.FT. - 789.75 SQ.FT. BALCONY RANGE = 76.64 SQ.FT. - 77.61 SQ.FT. TOTAL RANGE = 865.63 SQ.FT. - 867.36 SQ.FT.







List of unit numbers with this unit plan:

VIEWS

Open Villa Community

B811, B911, B1011, B1111, B1211, B1311, B1411, B1511, B1611, B1711, B1811, B1911, B2011, B2311, B2411, B2511, B2611, B2711, B2811, B2911, B3011, B3111, B3211, B3311, B3411, B3511, B3611, B3811

TOTAL SALEABLE AREA

TYPE B (with study room, powder room + balcony)

SUITE RANGE = 788.99 SQ.FT. - 789.75 SQ.FT. BALCONY RANGE = 76.64 SQ.FT. - 77.61 SQ.FT. TOTAL RANGE = 865.63 SQ.FT. - 867.36 SQ.FT.





List of unit numbers with this unit plan:

VIEWS

Open Villa Community

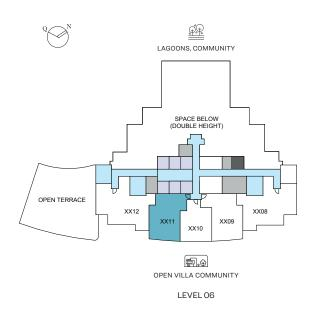
B811, B911, B1011, B1111, B1211, B1311, B1411, B1511, B1611, B1711, B1811, B1911, B2011, B2311, B2411, B2511, B2611, B2711, B2811, B2911, B3011, B3111, B3211, B3311, B3411, B3511, B3611, B3811

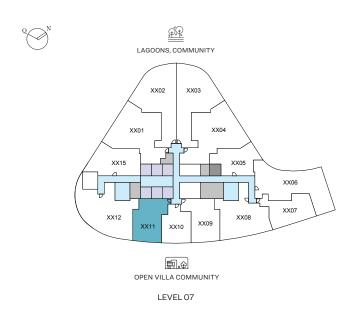
TOTAL SALEABLE AREA

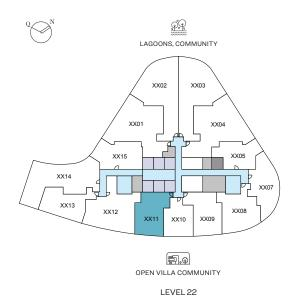
TYPE B (with study room, powder room + yard) VARIANT 1

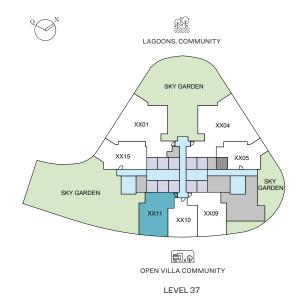
SUITE RANGE = 788.35 SQ.FT. - 789.75 SQ.FT. YARD RANGE = 299.02 SQ.FT. - 300.31 SQ.FT TOTAL RANGE = 1088.66 SQ.FT. - 1,088.77 SQ.FT.











List of unit numbers with this unit plan:

VIEWS

Open Villa Community B611, B711, B2211, B3711

TOTAL SALEABLE AREA

TYPE B (with study room, powder room + yard) VARIANT 1

SUITE RANGE = 788.35 SQ.FT. - 789.75 SQ.FT. YARD RANGE = 299.02 SQ.FT. - 300.31 SQ.FT TOTAL RANGE = 1088.66 SQ.FT. - 1,088.77 SQ.FT.





List of unit numbers with this unit plan:

VIEWS

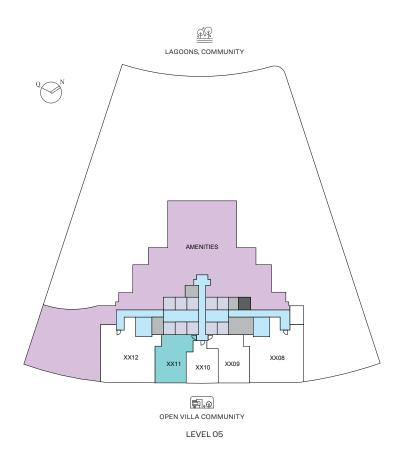
Open Villa Community B611, B711, B2211, B3711

TYPE B (with study room, powder room + yard) VARIANT 2

TOTAL SALEABLE AREA

SUITE = 788.24 SQ.FT. YARD = 350.37 SQ.FT TOTAL = 1,138.61 SQ.FT.





List of unit numbers with this unit plan:

VIEWS

Open Villa Community B511

TYPE B (with study room, powder room + yard) VARIANT 2

TOTAL SALEABLE AREA

SUITE = 788.24 SQ.FT. YARD = 350.37 SQ.FT TOTAL = 1,138.61 SQ.FT.





List of unit numbers with this unit plan:

VIEWS

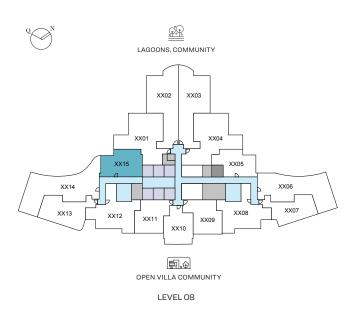
Open Villa Community B511

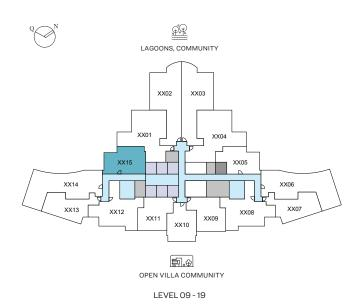
TYPE C (with study room, powder room + balcony)

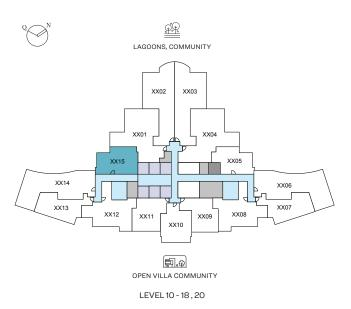
TOTAL SALEABLE AREA

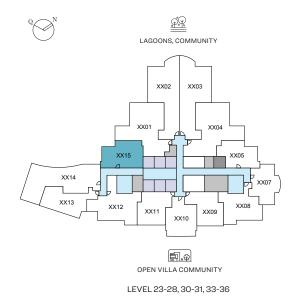
SUITE RANGE = 722.47 SQ.FT. - 723.12 SQ.FT. BALCONY RANGE = 60.71 SQ.FT. - 63.94 SQ.FT. TOTAL RANGE = 783.18 SQ.FT. - 787.06 SQ.FT.











List of unit numbers with this unit plan:

VIEWS

Lagoons, Community, Amenities

B815, B915, B1015, B1115, B1215, B1315, B1415, B1515, B1615, B1715, B1815, B1915, B2015

Lagoons, Community, Dubai Skyline

82315, 82415, 82515, 82615, 82715, 82815, 82915, 83015, 83115, 83215, 83315, 83415, 83515, 83615, 83815, 84015, 84115, 84215, 84315, 84415, 84515, 84615, 84715, 84815, 84915, 85015, 85115, 85215, 85315, 85415

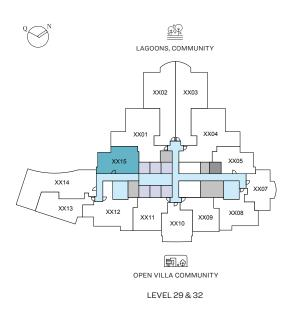
Disclaimer: 1. All dimensions are in metric, measured to wall finishes. 2. All materials, dimensions & drawings are approximate. 3. Information is subject to change without notice, at developer's absolute discretion. 4. Actual area may vary from the stated area. 5. Drawing are not to scale. 6. All images used are for illustrative purpose only and do not represent the actual size, features, specifications, fittings and furnishings. 7. The developer reserves the right to make revisions/ alterations, at its absolute discretion, without any liability whatsoever.

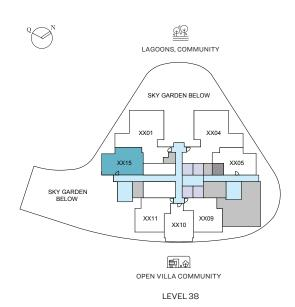
TOTAL SALEABLE AREA

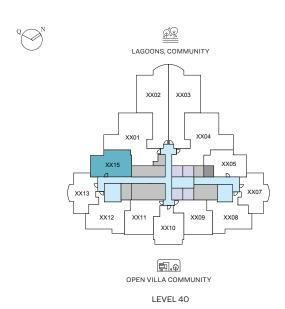
TYPE C (with study room, powder room + balcony)

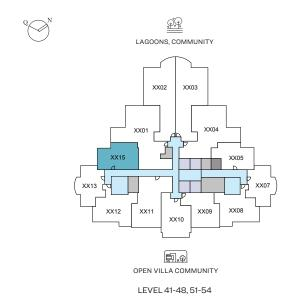
SUITE RANGE = 722.47 SQ.FT. - 723.12 SQ.FT. BALCONY RANGE = 60.71 SQ.FT. - 63.94 SQ.FT. TOTAL RANGE = 783.18 SQ.FT. - 787.06 SQ.FT.











List of unit numbers with this unit plan:

VIEWS

Lagoons, Community, Amenities

B815, B915, B1015, B1115, B1215, B1315, B1415, B1515, B1615, B1715, B1815, B1915, B2015

Lagoons, Community, Dubai Skyline

82315, 82415, 82515, 82615, 82715, 82815, 82915, 83015, 83115, 83215, 83315, 83415, 83515, 83615, 83815, 84015, 84115, 84215, 84315, 84415, 84515, 84615, 84715, 84815, 84915, 85015, 85115, 85215, 85315, 85415

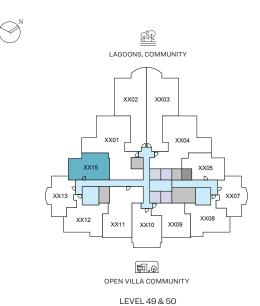
Disclaimer: 1. All dimensions are in metric, measured to wall finishes. 2. All materials, dimensions & drawings are approximate. 3. Information is subject to change without notice, at developer's absolute discretion. 4. Actual area may vary from the stated area. 5. Drawing are not to scale. 6. All images used are for illustrative purpose only and do not represent the actual size, features, specifications, fittings and furnishings. 7. The developer reserves the right to make revisions/ alterations, at its absolute discretion, without any liability whatsoever.

TYPE C (with study room, powder room + balcony)

TOTAL SALEABLE AREA

SUITE RANGE = 722.47 SQ.FT. - 723.12 SQ.FT. BALCONY RANGE = 60.71 SQ.FT. - 63.94 SQ.FT. TOTAL RANGE = 783.18 SQ.FT. - 787.06 SQ.FT.





List of unit numbers with this unit plan:

VIEWS

Lagoons, Community, Amenities

B815, B915, B1015, B1115, B1215, B1315, B1415, B1515, B1615, B1715, B1815, B1915, B2015

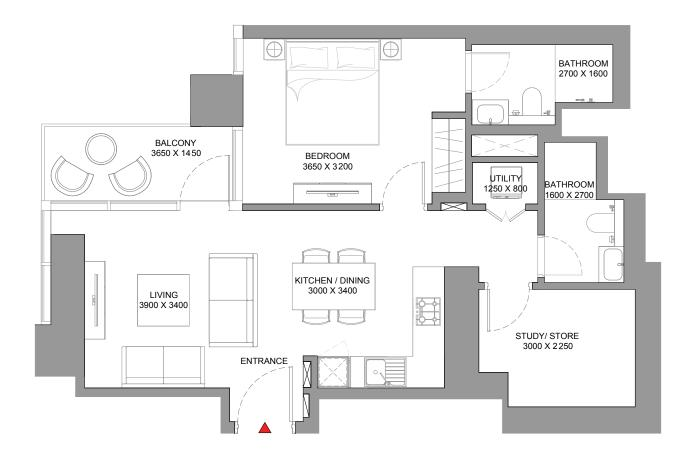
Lagoons, Community, Dubai Skyline

82315, 82415, 82515, 82615, 82715, 82815, 82915, 83015, 83115, 83215, 83315, 83415, 83515, 83615, 83815, 84015, 84115, 84215, 84315, 84415, 84515, 84615, 84715, 84815, 84915, 85015, 85115, 85215, 85315, 85415

TOTAL SALEABLE AREA

TYPE C (with study room, powder room + balcony)

SUITE RANGE = 722.47 SQ.FT. - 723.12 SQ.FT. BALCONY RANGE = 60.71 SQ.FT. - 63.94 SQ.FT. TOTAL RANGE = 783.18 SQ.FT. - 787.06 SQ.FT.



List of unit numbers with this unit plan:

VIEWS

Lagoons, Community, Amenities

B815, B915, B1015, B1115, B1215, B1315, B1415, B1515, B1615, B1715, B1815, B1915, B2015

Lagoons, Community, Dubai Skyline

82315, 82415, 82515, 82615, 82715, 82815, 82915, 83015, 83115, 83215, 83315, 83415, 83515, 83615, 83815, 84015, 84115, 84215, 84315, 84415, 84515, 84615, 84715, 84815, 84915, 85015, 85115, 85215, 85315, 85415

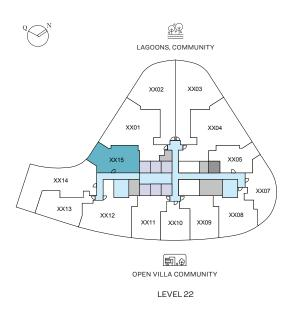


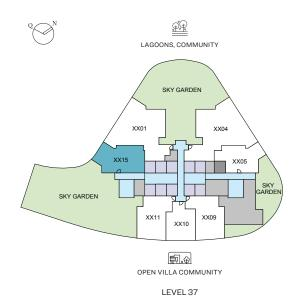
TOTAL SALEABLE AREA

TYPE C (with study room, powder room + yard) VARIANT 1

SUITE RANGE = 721.18 SQ.FT. - 722.69 SQ.FT. YARD RANGE = 241.11 SQ.FT. - 242.62 SQ.FT. TOTAL RANGE = 963.80 SQ.FT. - 963.91 SQ.FT.







LAGOONS, COMMUNITY

XX02

XX03

XX01

XX13

XX12

XX11

XX10

XX09

XX08

OPEN VILLA COMMUNITY

LEVEL 39

List of unit numbers with this unit plan:

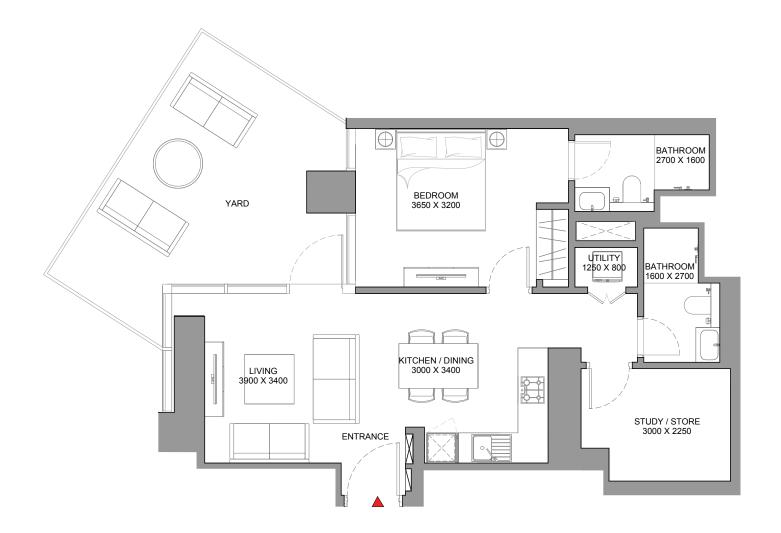
VIEWS

Lagoons, Community, Hartland Waterfront B2215, B3715, B3915

TOTAL SALEABLE AREA

TYPE C (with study room, powder room + yard) VARIANT 1

SUITE RANGE = 721.18 SQ.FT. - 722.69 SQ.FT. YARD RANGE = 241.11 SQ.FT. - 242.62 SQ.FT. TOTAL RANGE = 963.80 SQ.FT. - 963.91 SQ.FT.





List of unit numbers with this unit plan:

VIEWS

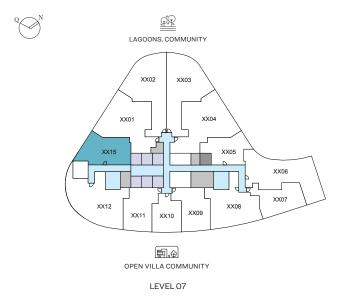
Lagoons, Community, Hartland Waterfront B2215, B3715, B3915

TYPE C (with study room, powder room + yard) VARIANT 2

TOTAL SALEABLE AREA

SUITE = 722.80 SQ.FT. YARD = 359.19 SQ.FT. TOTAL = 1,081.99 SQ.FT.





List of unit numbers with this unit plan:

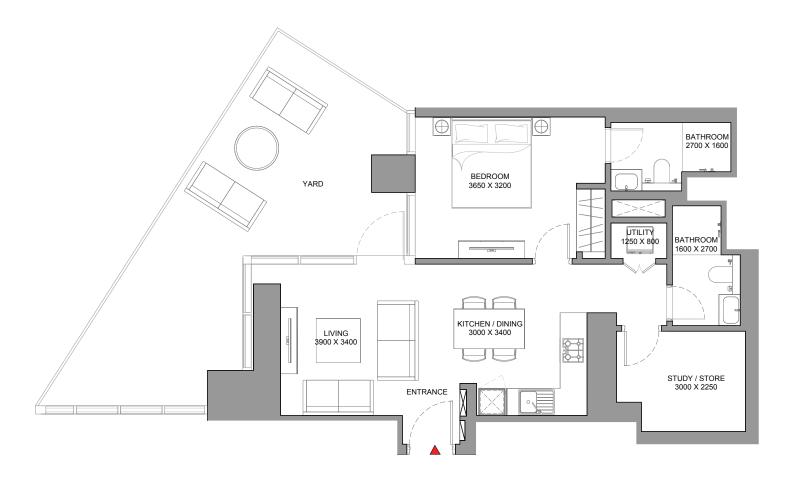
VIEWS

Lagoons, Community, Amenities B715

TYPE C (with study room, powder room + yard) VARIANT 2

TOTAL SALEABLE AREA

SUITE = 722.80 SQ.FT. YARD = 359.19 SQ.FT. TOTAL = 1,081.99 SQ.FT.





List of unit numbers with this unit plan:

VIEWS

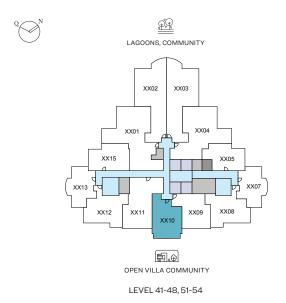
Lagoons, Community, Amenities B715

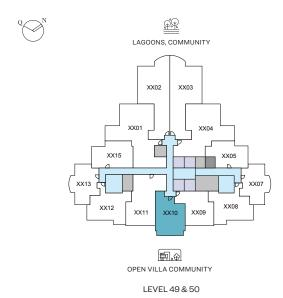
TOTAL SALEABLE AREA

TYPE D (with study room, store room, powder room + balcony)

SUITE RANGE = 758.86 SQ.FT. - 764.02 SQ.FT. BALCONY RANGE = 145.21 SQ.FT. - 148.11 SQ.FT. TOTAL RANGE = 904.07 SQ.FT. - 912.13 SQ.FT.







List of unit numbers with this unit plan:

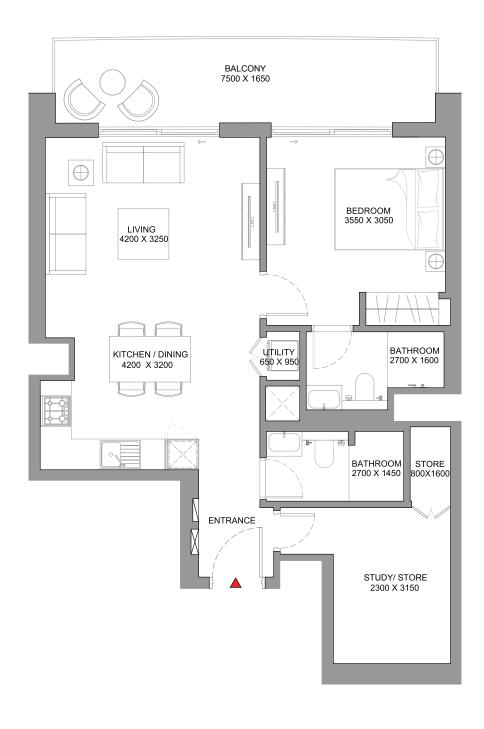
VIEWS

Open Villa Community

B4110, B4210, B4310, B4410, B4510, B4610, B4710, B4810, B4910, B5010, B5110, B5210, B5310, B5410, B5410,

TYPE D (with study room, store room, powder room + balcony)

SUITE RANGE = 758.86 SQ.FT. - 764.02 SQ.FT. BALCONY RANGE = 145.21 SQ.FT. - 148.11 SQ.FT. TOTAL RANGE = 904.07 SQ.FT. - 912.13 SQ.FT.





List of unit numbers with this unit plan:

VIEWS

Open Villa Community

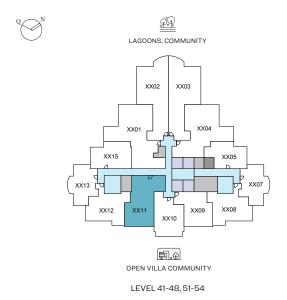
B4110, B4210, B4310, B4410, B4510, B4610, B4710, B4810, B4910, B5010, B5110, B5210, B5310, B5410

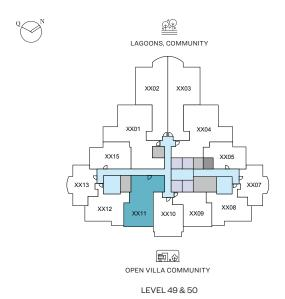
TOTAL SALEABLE AREA

TYPE E (with study room, powder room + balcony)

SUITE RANGE = 1,065.73 SQ.FT. - 1,075.64 SQ.FT. BALCONY RANGE = 76.64 SQ.FT. - 77.61 SQ.FT. TOTAL RANGE = 1,142.37 SQ.FT. - 1,153.25 SQ.FT.







List of unit numbers with this unit plan:

VIEWS

Open Villa Community

B4111, B4211, B4311, B4411, B4511, B4611, B4711, B4811, B4911, B5011, B5111, B5211, B5311, B5411

TOTAL SALEABLE AREA

TYPE E (with study room, powder room + balcony)

SUITE RANGE = 1,065.73 SQ.FT. - 1,075.64 SQ.FT. BALCONY RANGE = 76.64 SQ.FT. - 77.61 SQ.FT. TOTAL RANGE = 1,142.37 SQ.FT. - 1,153.25 SQ.FT.





List of unit numbers with this unit plan:

VIEWS

Open Villa Community

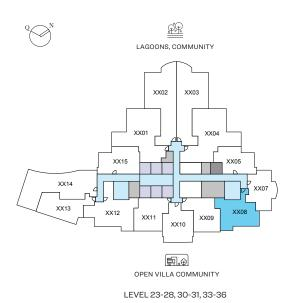
B4111, B4211, B4311, B4411, B4511, B4611, B4711, B4811, B4911, B5011, B5111, B5211, B5311, B5411

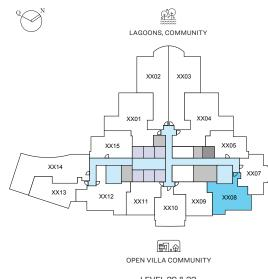
TYPE A (with shared powder + balcony)

TOTAL SALEABLE AREA

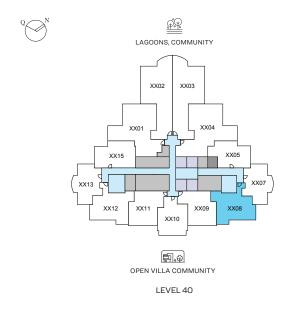
SUITE RANGE = 848.09 SQ.FT. - 850.56 SQ.FT. BALCONY RANGE = 86.97 SQ.FT. - 88.59 SQ.FT. TOTAL RANGE = 936.68 SQ.FT. - 937.53 SQ.FT.

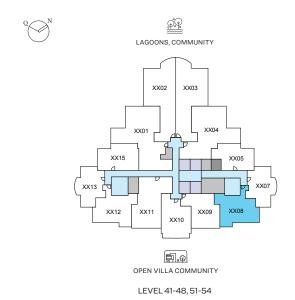






LEVEL 29 & 32





List of unit numbers with this unit plan:

VIEWS

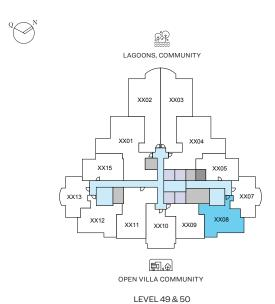
B2308, B2408, B2508, B2608, B2708, B2808, B2908, B3008, B3108, B3208, B3308, B3408, B3508, B3608, B4008, B4108, B4208, B4308, B4408, B4508, B4608, B4708, B4808, B4908, B5008, B5108, B5208, B5308, B5408

TYPE A (with shared powder + balcony)

TOTAL SALEABLE AREA

SUITE RANGE = 848.09 SQ.FT. - 850.56 SQ.FT. BALCONY RANGE = 86.97 SQ.FT. - 88.59 SQ.FT. TOTAL RANGE = 936.68 SQ.FT. - 937.53 SQ.FT.





List of unit numbers with this unit plan:

VIEWS

Open Villa Community

B2308, B2408, B2508, B2608, B2708, B2808, B2908, B3008, B3108, B3208, B3308, B3408, B3508, B3608, B4008, B4108, B4208, B4308, B4408, B4508, B4608, B4708, B4808, B4908, B5008, B5108, B5208, B5308, B5408

TOTAL SALEABLE AREA

TYPE A (with shared powder + balcony)

SUITE RANGE = 848.09 SQ.FT. - 850.56 SQ.FT.

BALCONY RANGE = 86.97 SQ.FT. - 88.59 SQ.FT.

TOTAL RANGE = 936.68 SQ.FT. - 937.53 SQ.FT.





List of unit numbers with this unit plan:

VIEWS

Open Villa Community

B2308, B2408, B2508, B2608, B2708, B2808, B2908, B3008, B3108, B3208, B3408, B3408, B3508, B3608, B4008, B4108, B4208, B4308, B4408, B4508, B4608, B4708, B4808, B4908, B5008, B5108, B5208, B5308, B5408

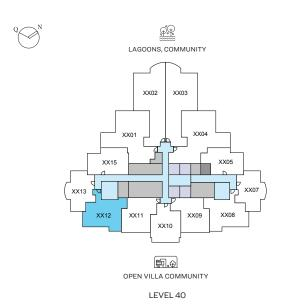
Disclaimer: 1. All dimensions are in metric, measured to wall finishes. 2. All materials, dimensions & drawings are approximate. 3. Information is subject to change without notice, at developer's absolute discretion. 4. Actual area may vary from the stated area. 5. Drawing are not to scale. 6. All images used are for illustrative purpose only and do not represent the actual size, features, specifications, fittings and furnishings. 7. The developer reserves the right to make revisions/ alterations, at its absolute discretion, without any liability whatsoverer.

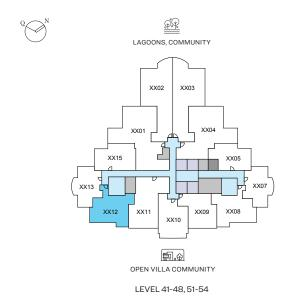
TYPE A (with shared powder + balcony) VARIANT 1

TOTAL SALEABLE AREA

SUITE RANGE = 848.09 SQ.FT. - 849.92 SQ.FT. BALCONY RANGE = 87.08 SQ.FT. - 88.59 SQ.FT. TOTAL RANGE = 936.68 SQ.FT. - 937.00 SQ.FT.







LAGOONS, COMMUNITY

XX02

XX03

XX15

XX12

XX11

XX10

XX08

XX08

XX08

LEVEL 49 & 50

List of unit numbers with this unit plan:

VIEWS

Open Villa Community

B4012, B4112, B4212, B4312, B4412, B4512, B4612, B4712, B4812, B4912, B5012, B5112, B5212, B5312, B5412

TOTAL SALEABLE AREA

TYPE A (with shared powder + balcony) VARIANT 1

SUITE RANGE = 848.09 SQ.FT. - 849.92 SQ.FT. BALCONY RANGE = 87.08 SQ.FT. - 88.59 SQ.FT. TOTAL RANGE = 936.68 SQ.FT. - 937.00 SQ.FT.





List of unit numbers with this unit plan:

VIEWS

Open Villa Community

B4012, B4112, B4212, B4312, B4412, B4512, B4612, B4712, B4812, B4912, B5012, B5112, B5212, B5312, B5412

Disclaimer: 1. All dimensions are in metric, measured to wall finishes. 2. All materials, dimensions & drawings are approximate. 3. Information is subject to change without notice, at developer's absolute discretion. 4. Actual area may vary from the stated area. 5. Drawing are not to scale. 6. All images used are for illustrative purpose only and do not represent the actual size, features, specifications, fittings and furnishings. 7. The developer reserves the right to make revisions/ alterations, at its absolute discretion, without any liability whatsoverer.

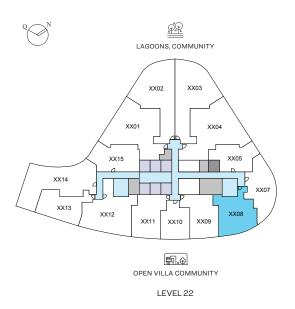
TYPE A (with shared powder + yard) VARIANT 2

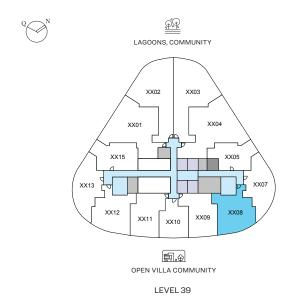
TOTAL SALEABLE AREA

SUITE RANGE = 850.46 SQ.FT. - 850.78 SQ.FT. YARD = 329.48 SQ.FT.

TOTAL RANGE = 1,179.94 SQ.FT. - 1,180.26 SQ.FT.







List of unit numbers with this unit plan:

VIEWS

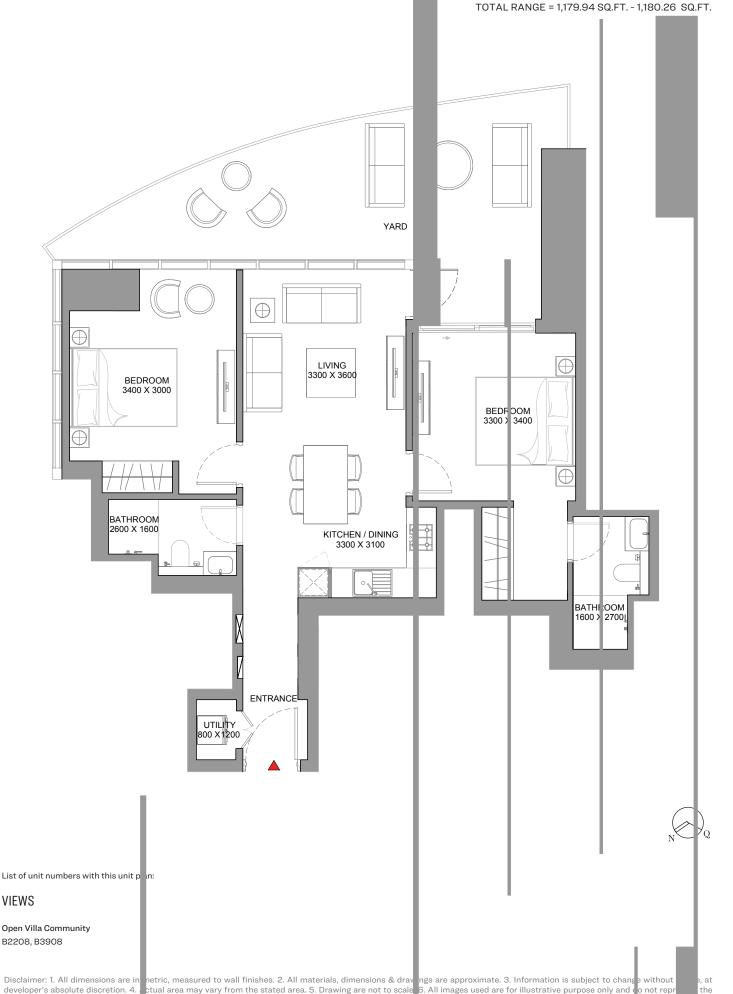
Open Villa Community B2208, B3908

TYPE A (with shared powder + yard) VARIANT 2

TOTAL SALEABLE AREA

SUITE RANGE = 850.46 SQ.FT. - 850.78 SQ.FT.

YARD = 329.48 SQ.FT.



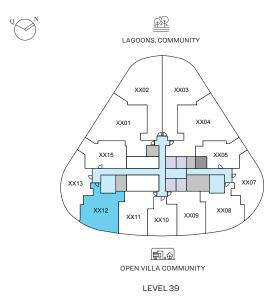
Disclaimer: 1. All dimensions are in netric, measured to wall finishes. 2. All materials, dimensions & dravings are approximate. 3. Information is subject to change without developer's absolute discretion. 4. Citual area may vary from the stated area. 5. Drawing are not to scale 3. All images used are for illustrative purpose only and contract on the properties of the p

TYPE A (with shared powder + yard) VARIANT 3

TOTAL SALEABLE AREA

SUITE = 849.70 SQ.FT. YARD = 329.59 SQ.FT. TOTAL = 1,179.29 SQ.FT.





List of unit numbers with this unit plan:

VIEWS

Open Villa Community B3912

TYPE A (with shared powder + yard) VARIANT 3

TOTAL SALEABLE AREA

SUITE = 849.70 SQ.FT. YARD = 329.59 SQ.FT. TOTAL = 1,179.29 SQ.FT.





List of unit numbers with this unit plan:

VIEWS

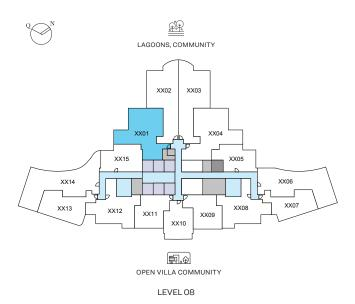
Open Villa Community B3912

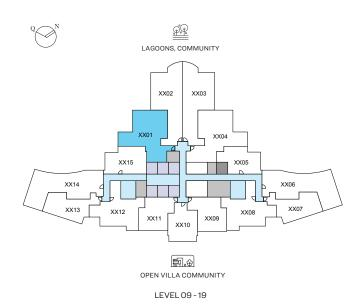
TYPE B (with powder room and maid room + balcony)

TOTAL SALEABLE AREA

SUITE = 1,345.60 SQ.FT. BALCONY = 93.11 SQ.FT. TOTAL = 1,438.71 SQ.FT.







LAGOONS, COMMUNITY

XX02

XX03

XX14

XX15

XX10

XX07

XX10

XX08

XX08

OPEN VILLA COMMUNITY

LEVEL 29 & 32

₽.₽

List of unit numbers with this unit plan:

VIEWS

Lagoons, Community, Amenities B801, B901, B1901

Lagoons, Community, Dubai Skyline B2901, B3201

TYPE B (with powder room and maid room + balcony)

TOTAL SALEABLE AREA

SUITE = 1,345.60 SQ.FT. BALCONY = 93.11 SQ.FT. TOTAL = 1,438.71 SQ.FT.





VIEWS

Lagoons, Community, Amenities B801, B901, B1901

Lagoons, Community, Dubai Skyline B2901, B3201

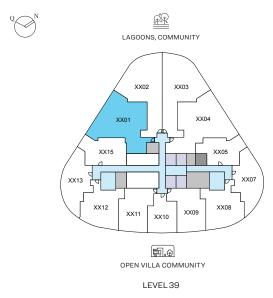


TYPE B (with powder room and maid room + yard) VARIANT 1

TOTAL SALEABLE AREA

SUITE = 1,344.84 SQ.FT. BALCONY = 544.12 SQ.FT. TOTAL = 1,888.96 SQ.FT.





List of unit numbers with this unit plan:

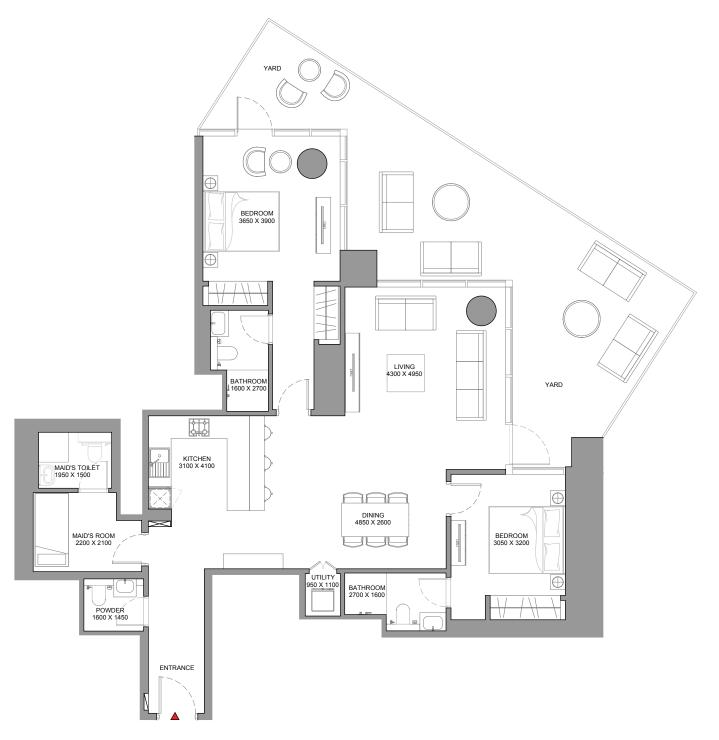
VIEWS

Lagoons, Community, Dubai Skyline B3901

TYPE B (with powder room and maid room + yard) VARIANT 1

TOTAL SALEABLE AREA

SUITE = 1,344.84 SQ.FT. BALCONY = 544.12 SQ.FT. TOTAL = 1,888.96 SQ.FT.





List of unit numbers with this unit plan:

VIEWS

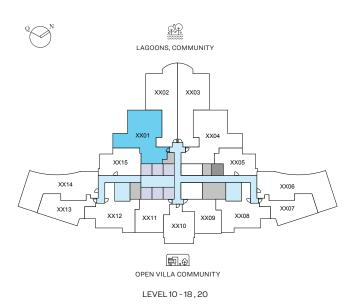
Lagoons, Community, Dubai Skyline B3901

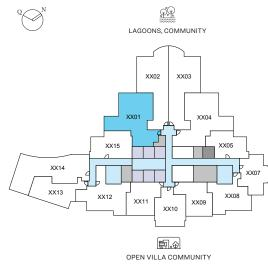
TOTAL SALEABLE AREA

TYPE C (with powder room, store room and maid room + balcony)

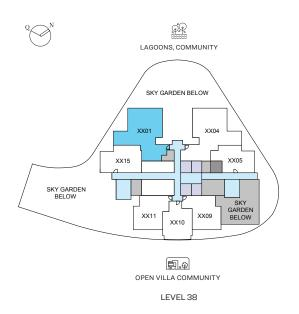
SUITE RANGE = 1,367.45 SQ.FT. - 1,369.60 SQ.FT. BALCONY RANGE = 90.31 SQ.FT. - 93.11 SQ.FT. TOTAL RANGE = 1,458.30 SQ.FT. - 1,462.71 SQ.FT.

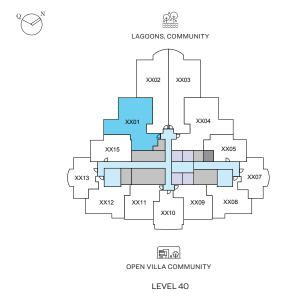






LEVEL 23-28, 30-31, 33-36





List of unit numbers with this unit plan:

VIEWS

Lagoons, Community, Amenities

B1001, B1101, B1201, B1301, B1401, B1501, B1601, B1701, B1801, B2001


Lagoons, Community, Dubai Skyline

B2301, B2401, B2501, B2601, B2701, B2801, B3001, B3101, B3301, B3401, B3501, B3601, B3801, B4001

TOTAL SALEABLE AREA

SUITE RANGE = 1,367.45 SQ.FT. - 1,369.60 SQ.FT. BALCONY RANGE = 90.31 SQ.FT. - 93.11 SQ.FT.





List of unit numbers with this unit plan:

VIEWS

Lagoons, Community, Amenities

B1001, B1101, B1201, B1301, B1401, B1501, B1601, B1701, B1801, B2001

Lagoons, Community, Dubai Skyline

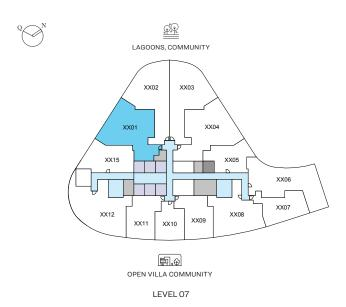
B2301, B2401, B2501, B2601, B2701, B2801, B3001, B3101, B3301, B3401, B3501, B3601, B3801, B4001

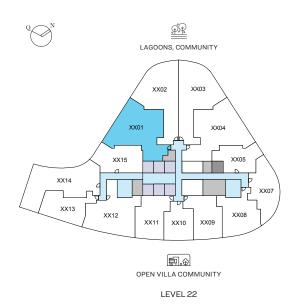
TOTAL SALEABLE AREA

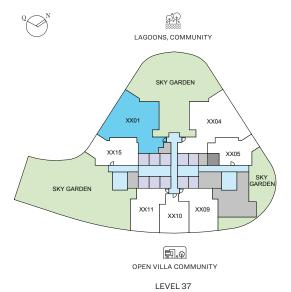
TYPE C (with powder room, store room and maid room + yard) VARIANT 1

SUITE RANGE = 1,365.19 SQ.FT. - 1,368.85 SQ.FT. YARD RANGE = 544.12 SQ.FT. - 545.73 SQ.FT. TOTAL RANGE = 1,910.92 SQ.FT. - 1,912.97 SQ.FT.









List of unit numbers with this unit plan:

VIEWS

Lagoons, Community, Amenities B701

Lagoons, Community, Dubai Skyline B2201, B3701

TOTAL SALEABLE AREA

SUITE RANGE = 1,365.19 SQ.FT. - 1,368.85 SQ.FT. YARD RANGE = 544.12 SQ.FT. - 545.73 SQ.FT. TOTAL RANGE = 1,910.92 SQ.FT. - 1,912.97 SQ.FT.

TYPE C (with powder room, store room and maid room + yard) VARIANT 1





List of unit numbers with this unit plan:

VIEWS

Lagoons, Community, Amenities B701

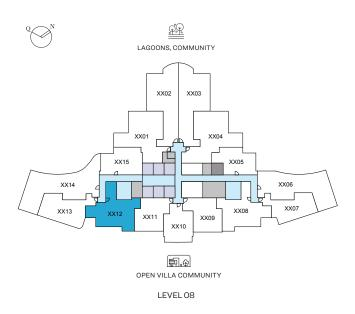
Lagoons, Community, Dubai Skyline B2201, B3701

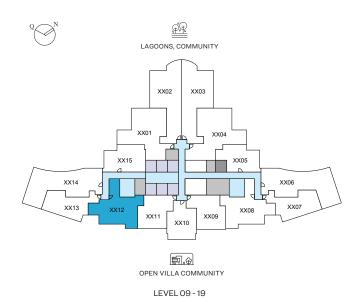
TOTAL SALEABLE AREA

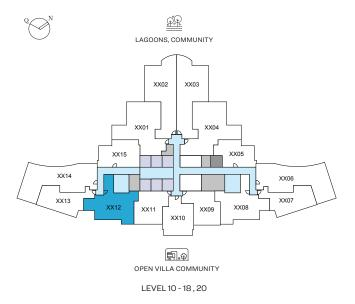
TYPE A (with powder room, study room and store room + balcony)

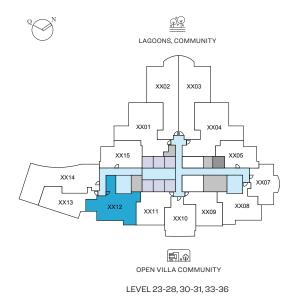
SUITE RANGE = 1,043.13 SQ.FT. - 1,044.96 SQ.FT. BALCONY RANGE = 87.08 SQ.FT. - 88.59 SQ.FT. TOTAL RANGE = 1,131.72 SQ.FT. - 1,132.04 SQ.FT.











List of unit numbers with this unit plan:

VIEWS

Open Villa Community

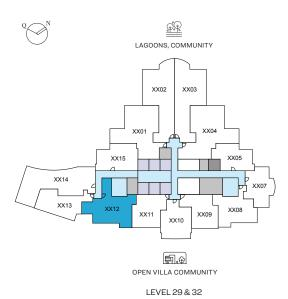
8812, 8912, 81012, 81112, 81212, 81312, 81412, 81512, 81612, 81712, 81812, 81912, 82012, 82312, 82412, 82512, 82612, 82712, 82812, 82912, 83012, 83112, 83212, 83312, 83412, 83512, 83612

TOTAL SALEABLE AREA

TYPE A (with powder room, study room and store room + balcony)

SUITE RANGE = 1,043.13 SQ.FT. - 1,044.96 SQ.FT. BALCONY RANGE = 87.08 SQ.FT. - 88.59 SQ.FT. TOTAL RANGE = 1,131.72 SQ.FT. - 1,132.04 SQ.FT.





List of unit numbers with this unit plan:

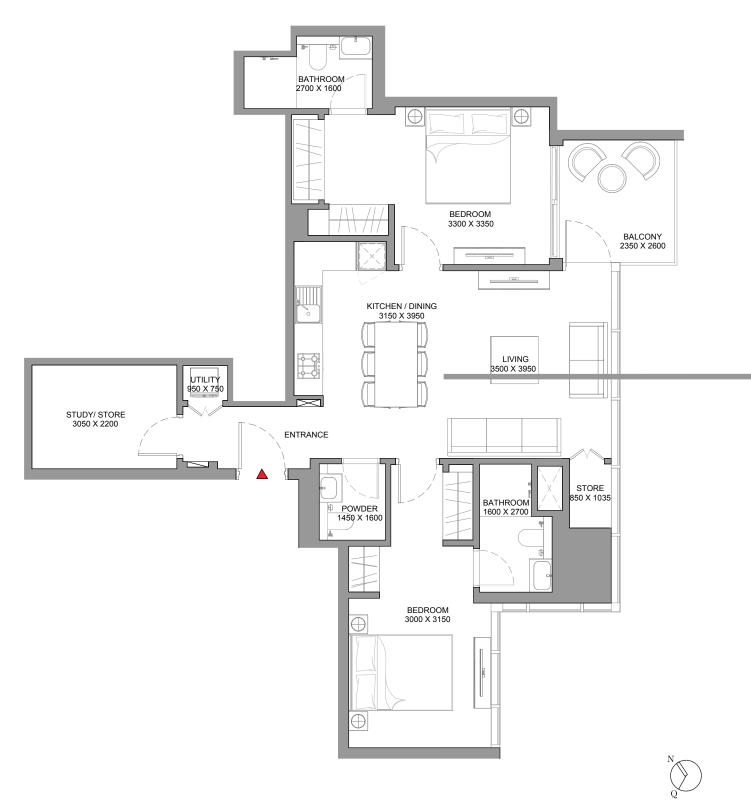
VIEWS

Open Villa Community

8812, 8912, 81012, 81112, 81212, 81312, 81412, 81512, 81612, 81712, 81812, 81912, 82012, 82312, 82412, 82512, 82612, 82712, 82812, 82912, 83012, 83112, 83212, 83312, 83412, 83512, 83612

TYPE A (with powder room, study room and store room + balcony)

SUITE RANGE = 1,043.13 SQ.FT. - 1,044.96 SQ.FT. BALCONY RANGE = 87.08 SQ.FT. - 88.59 SQ.FT. TOTAL RANGE = 1,131.72 SQ.FT. - 1,132.04 SQ.FT.



List of unit numbers with this unit plan:

VIEWS

Open Villa Community

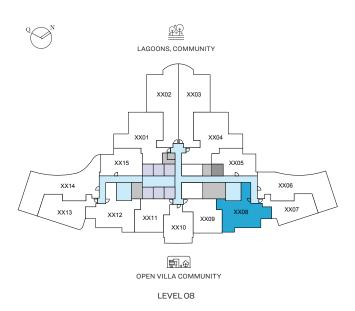
8812, 8912, 81012, 81112, 81212, 81312, 81412, 81512, 81612, 81712, 81812, 81912, 82012, 82312, 82412, 82512, 82612, 82712, 82812, 82912, 83012, 83112, 83212, 83312, 83412, 83512, 83612

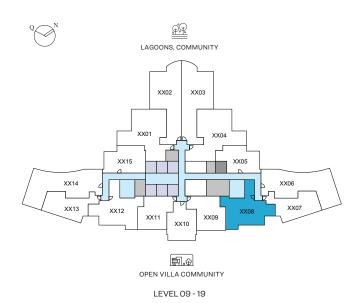
TOTAL SALEABLE AREA

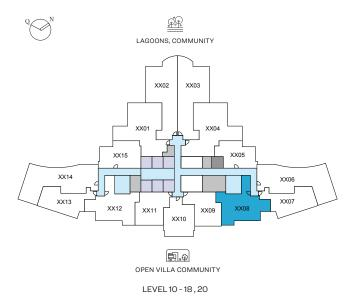
TYPE A (with powder room, study room and store room + balcony) VARIANT 1

SUITE RANGE = 1,043.13 SQ.FT. - 1,044.85 SQ.FT. BALCONY RANGE = 86.97 SQ.FT. - 88.59 SQ.FT. TOTAL RANGE = 1,131.72 SQ.FT. - 1,131.82 SQ.FT.









List of unit numbers with this unit plan:

VIEWS

Open Villa Community

 ${\tt B808, B908, B1008, B1108, B1208, B1308, B1408, B1508, B1608, B1708, B1808, B1908, B2008}$

TOTAL SALEABLE AREA

TYPE A (with powder room, study room and store room + balcony) VARIANT 1

SUITE RANGE = 1,043.13 SQ.FT. - 1,044.85 SQ.FT. BALCONY RANGE = 86.97 SQ.FT. - 88.59 SQ.FT. TOTAL RANGE = 1,131.72 SQ.FT. - 1,131.82 SQ.FT.





List of unit numbers with this unit plan:

VIEWS

Open Villa Community

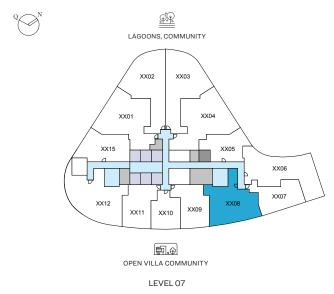
 ${\tt B808, B908, B1008, B1108, B1208, B1308, B1408, B1508, B1608, B1708, B1808, B1908, B2008}$

TYPE A (with powder room, study room and store room + yard) VARIANT 3

TOTAL SALEABLE AREA

SUITE = 1,043.88 SQ.FT. YARD = 505.80 SQ.FT. TOTAL = 1,549.68 SQ.FT.





List of unit numbers with this unit plan:

VIEWS

TYPE A (with powder room, study room and store room + yard) VARIANT 3

TOTAL SALEABLE AREA

SUITE = 1,043.88 SQ.FT. YARD = 505.80 SQ.FT. TOTAL = 1,549.68 SQ.FT.



List of unit numbers with this unit plan:

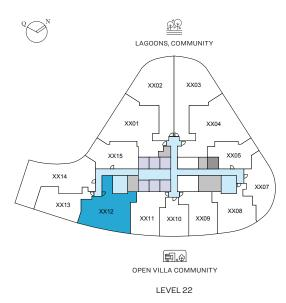
VIEWS

TYPE A (with powder room, study room and store room + yard) VARIANT 4

TOTAL SALEABLE AREA

SUITE = 1,043.88 SQ.FT. YARD = 506.23 SQ.FT. TOTAL = 1,550.11 SQ.FT.



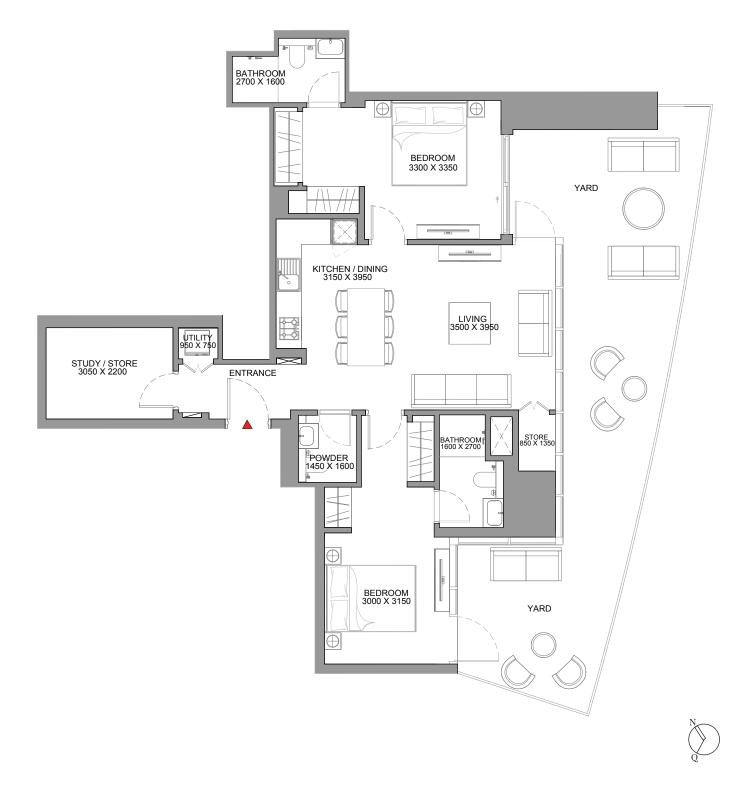


List of unit numbers with this unit plan:

VIEWS

TYPE A (with powder room, study room and store room + yard) VARIANT 4

SUITE = 1,043.88 SQ.FT. YARD = 506.23 SQ.FT. TOTAL = 1,550.11 SQ.FT.



List of unit numbers with this unit plan:

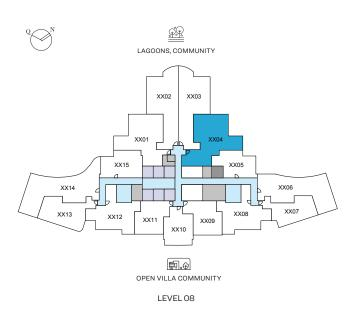
VIEWS

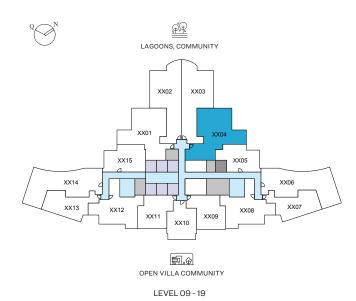
TYPE B (with powder room, study room and maid room + balcony)

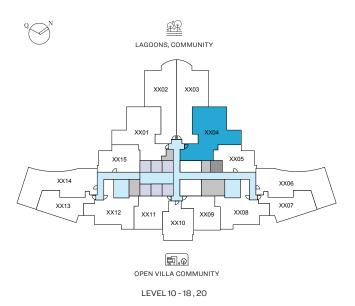
TOTAL SALEABLE AREA

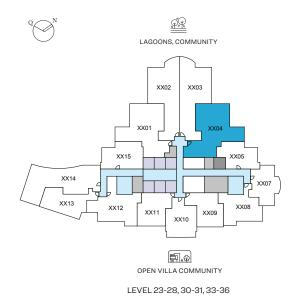
SUITE RANGE = 1,454.10 - 1,458.83 SQ. FT. BALCONY RANGE = 89.23 - 93.11 SQ.FT. TOTAL RANGE = 1,543.33 - 1,551.94 SQ.FT.











List of unit numbers with this unit plan:

VIEWS

Lagoons, Community

B2304, B2404, B2504, B2604, B2704, B2804, B2904, B3004, B3104, B3204, B3304, B3404

Lagoons, Community, Amenities

B804, B904, B1004, B1104, B1204, B1304, B1404, B1504, B1604, B1704, B1804, B1904, B2004

Lagoons, Community, Creek

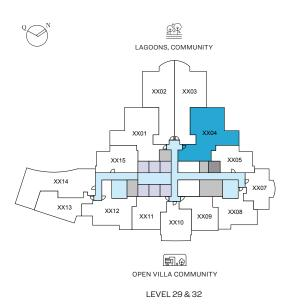
83504, 83604, 83804, 84004, 84104, 84204, 84304, 84404, 84504, 84604, 84704, 84804, 84904, 85004, 85104, 85204, 85304, 85404, 85404, 85404, 85404, 85404, 85404, 85404, 85404, 85404, 85404, 85404, 85404, 85404, 85404, 85404, 85404, 85404, 85404, 85404, 85404, 85404, 85404, 85404, 85404, 85404, 85404, 85404, 85404, 85404, 85404, 85404, 85404, 85404, 85404, 85404, 85404, 85404, 85404, 85404, 85404, 85404, 85404, 85404, 85404, 85404, 85404, 85404, 85404, 85404, 85404, 85404, 85404, 85404, 85404, 85404, 85404, 85404, 85404, 85404, 85404, 85404, 85404, 85404, 85404, 85404, 85404, 85404, 85404, 85404, 85404, 85404, 85404, 85404, 85404, 85404, 85404, 85404, 85404, 85404, 85404, 85404, 85404, 85404, 85404, 85404, 85404, 85404, 85404, 85404, 85404, 85404, 85404, 85404, 85404, 85404, 85404, 85404, 85404, 85404, 85404, 85404, 85404, 85404, 85404, 85404, 85404, 85404, 85404, 85404, 85404, 85404, 85404, 85404, 85404, 85404, 85404, 85404, 85404, 85404, 85404, 85404, 85404, 85404, 85404, 85404, 85404, 85404, 85404, 85404, 85404, 85404, 85404, 85404, 85404, 85404, 85404, 85404, 85404, 85404, 85404, 85404, 85404, 85404, 85404, 85404, 85404, 85404, 85404, 85404, 85404, 85404, 85404, 85404, 85404, 85404, 85404, 85404, 85404, 85404, 85404, 85404, 85404, 85404, 85404, 85404, 85404, 85404, 85404, 85404, 85404, 85404, 85404, 85404, 85404, 85404, 85404, 85404, 85404, 85404, 85404, 85404, 85404, 85404, 85404, 85404, 85404, 85404, 85404, 85404, 85404, 85404, 85404, 85404, 85404, 85404, 85404, 85404, 85404, 85404, 85404, 85404, 8540404, 85404, 85404, 85404, 85404, 85404, 85404, 85404, 85404, 85404, 85404, 85404, 85404, 85404, 85404, 85404, 85404, 85404, 8540404, 85404, 85404, 85404, 85404, 85404, 85404, 85404, 85404, 85404, 85404, 85404, 85404, 85404, 85404, 85404, 85404, 85404, 85404, 85404, 85404, 85404, 85404, 85404, 85404, 85404, 85404, 85404, 85404, 85404, 85404, 85404, 85404, 85404, 85404, 85404, 85404, 85404, 85404, 85404, 85404, 85404, 85404, 85404, 85404, 85404, 85404, 85404, 85404, 85404, 85404, 85404, 85404, 85404, 85404, 854

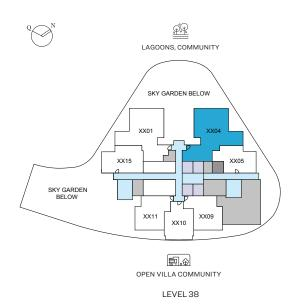
TOTAL SALEABLE AREA

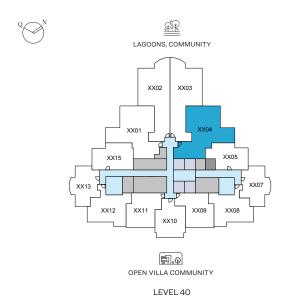
TYPE B (with powder room, study room and maid room + balcony)

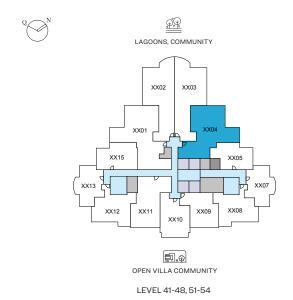
SUITE RANGE = 1,454.10 - 1,458.83 SQ. FT. BALCONY RANGE = 89.23 - 93.11 SQ.FT. TOTAL RANGE = 1,543.33 - 1,551.94 SQ.FT.











List of unit numbers with this unit plan:

VIEWS

Lagoons, Community

B2304, B2404, B2504, B2604, B2704, B2804, B2904, B3004, B3104, B3204, B3304, B3404

Lagoons, Community, Amenities

 $\tt B804, B904, B1004, B1104, B1204, B1304, B1404, B1504, B1604, B1704, B1804, B1904, B2004$

Lagoons, Community, Creek

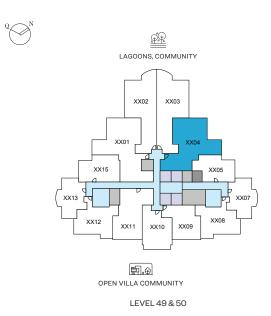
83504, 83604, 83804, 84004, 84104, 84204, 84304, 84404, 84504, 84604, 84704, 84804, 84904, 85004, 85104, 85204, 85304, 85404, 85404, 85404, 85404, 85404, 85404, 85404, 85404, 85404, 85404, 85404, 85404, 85404, 85404, 85404, 85404, 85404, 85404, 85404, 85404, 85404, 85404, 85404, 85404, 85404, 85404, 85404, 85404, 85404, 85404, 85404, 85404, 85404, 85404, 85404, 85404, 85404, 85404, 85404, 85404, 85404, 85404, 85404, 85404, 85404, 85404, 85404, 85404, 85404, 85404, 85404, 85404, 85404, 85404, 85404, 85404, 85404, 85404, 85404, 85404, 85404, 85404, 85404, 85404, 85404, 85404, 85404, 85404, 85404, 85404, 85404, 85404, 85404, 85404, 85404, 85404, 85404, 85404, 85404, 85404, 85404, 85404, 85404, 85404, 85404, 85404, 85404, 85404, 85404, 85404, 85404, 85404, 85404, 85404, 85404, 85404, 85404, 85404, 85404, 85404, 85404, 85404, 85404, 85404, 85404, 85404, 85404, 85404, 85404, 85404, 85404, 85404, 85404, 85404, 85404, 85404, 85404, 85404, 85404, 85404, 85404, 85404, 85404, 85404, 85404, 85404, 85404, 85404, 85404, 85404, 85404, 85404, 85404, 85404, 85404, 85404, 85404, 85404, 85404, 85404, 85404, 85404, 85404, 85404, 85404, 85404, 85404, 85404, 85404, 85404, 85404, 85404, 85404, 85404, 85404, 85404, 85404, 85404, 85404, 85404, 85404, 85404, 85404, 85404, 85404, 85404, 85404, 85404, 85404, 85404, 85404, 85404, 85404, 85404, 85404, 85404, 85404, 85404, 85404, 85404, 85404, 85404, 85404, 85404, 85404, 85404, 85404, 85404, 85404, 85404, 85404, 85404, 85404, 85404, 85404, 85404, 85404, 85404, 85404, 85404, 85404, 8540404, 85404, 85404, 85404, 85404, 85404, 85404, 85404, 85404, 85404, 85404, 85404, 85404, 85404, 85404, 85404, 85404, 85404, 8540404, 85404, 85404, 85404, 85404, 85404, 85404, 85404, 85404, 85404, 85404, 85404, 85404, 85404, 85404, 85404, 85404, 85404, 85404, 85404, 85404, 85404, 85404, 85404, 85404, 85404, 85404, 85404, 85404, 85404, 85404, 85404, 85404, 85404, 85404, 85404, 85404, 85404, 85404, 85404, 85404, 85404, 85404, 85404, 85404, 85404, 85404, 85404, 85404, 85404, 85404, 85404, 85404, 85404, 85404, 854

TOTAL SALEABLE AREA

TYPE B (with powder room, study room and maid room + balcony)

SUITE RANGE = 1,454.10 - 1,458.83 SQ. FT. BALCONY RANGE = 89.23 - 93.11 SQ.FT. TOTAL RANGE = 1,543.33 - 1,551.94 SQ.FT.





List of unit numbers with this unit plan:

VIEWS

Lagoons, Community

B2304, B2404, B2504, B2604, B2704, B2804, B2904, B3004, B3104, B3204, B3304, B3404

Lagoons, Community, Amenities

 $\tt B804, B904, B1004, B1104, B1204, B1304, B1404, B1504, B1604, B1704, B1804, B1904, B2004$

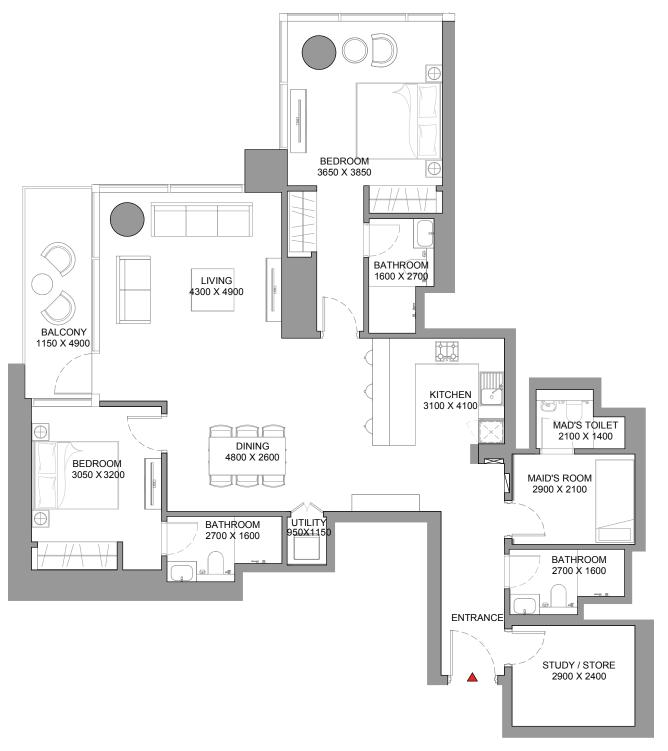
Lagoons, Community, Creek

83504, 83604, 83804, 84004, 84104, 84204, 84304, 84404, 84504, 84604, 84704, 84804, 84904, 85004, 85104, 85204, 85304, 85404, 85404, 85404, 85404, 85404, 85404, 85404, 85404, 85404, 85404, 85404, 85404, 85404, 85404, 85404, 85404, 85404, 85404, 85404, 85404, 85404, 85404, 85404, 85404, 85404, 85404, 85404, 85404, 85404, 85404, 85404, 85404, 85404, 85404, 85404, 85404, 85404, 85404, 85404, 85404, 85404, 85404, 85404, 85404, 85404, 85404, 85404, 85404, 85404, 85404, 85404, 85404, 85404, 85404, 85404, 85404, 85404, 85404, 85404, 85404, 85404, 85404, 85404, 85404, 85404, 85404, 85404, 85404, 85404, 85404, 85404, 85404, 85404, 85404, 85404, 85404, 85404, 85404, 85404, 85404, 85404, 85404, 85404, 85404, 85404, 85404, 85404, 85404, 85404, 85404, 85404, 85404, 85404, 85404, 85404, 85404, 85404, 85404, 85404, 85404, 85404, 85404, 85404, 85404, 85404, 85404, 85404, 85404, 85404, 85404, 85404, 85404, 85404, 85404, 85404, 85404, 85404, 85404, 85404, 85404, 85404, 85404, 85404, 85404, 85404, 85404, 85404, 85404, 85404, 85404, 85404, 85404, 85404, 85404, 85404, 85404, 85404, 85404, 85404, 85404, 85404, 85404, 85404, 85404, 85404, 85404, 85404, 85404, 85404, 85404, 85404, 85404, 85404, 85404, 85404, 85404, 85404, 85404, 85404, 85404, 85404, 85404, 85404, 85404, 85404, 85404, 85404, 85404, 85404, 85404, 85404, 85404, 85404, 85404, 85404, 85404, 85404, 85404, 85404, 85404, 85404, 85404, 85404, 85404, 85404, 85404, 85404, 85404, 85404, 85404, 85404, 85404, 85404, 85404, 85404, 85404, 85404, 85404, 85404, 85404, 85404, 8540404, 85404, 85404, 85404, 85404, 85404, 85404, 85404, 85404, 85404, 85404, 85404, 85404, 85404, 85404, 85404, 85404, 85404, 8540404, 85404, 85404, 85404, 85404, 85404, 85404, 85404, 85404, 85404, 85404, 85404, 85404, 85404, 85404, 85404, 85404, 85404, 85404, 85404, 85404, 85404, 85404, 85404, 85404, 85404, 85404, 85404, 85404, 85404, 85404, 85404, 85404, 85404, 85404, 85404, 85404, 85404, 85404, 85404, 85404, 85404, 85404, 85404, 85404, 85404, 85404, 85404, 85404, 85404, 85404, 85404, 85404, 85404, 85404, 854

TYPE B (with powder room, study room and maid room + balcony)

TOTAL SALEABLE AREA

SUITE RANGE = 1,454.10 - 1,458.83 SQ. FT. BALCONY RANGE = 89.23 - 93.11 SQ.FT. TOTAL RANGE = 1,543.33 - 1,551.94 SQ.FT.



List of unit numbers with this unit plan:

VIEWS

Lagoons, Community

B2304, B2404, B2504, B2604, B2704, B2804, B2904, B3004, B3104, B3204, B3304, B3404

Lagoons, Community, Amenities

 $\tt B804, B904, B1004, B1104, B1204, B1304, B1404, B1504, B1604, B1704, B1804, B1904, B2004, B1804, B1804,$

Lagoons, Community, Creek

B3504, B3604, B3804, B4004, B4104, B4204, B4304, B4404, B4504, B4604, B4704, B4804, B4904, B5004, B5104, B5204, B5304, B5404

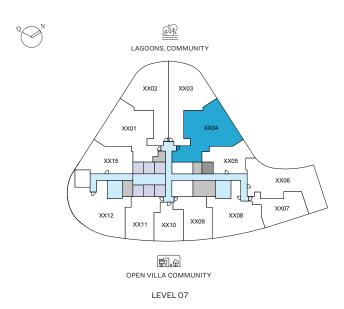


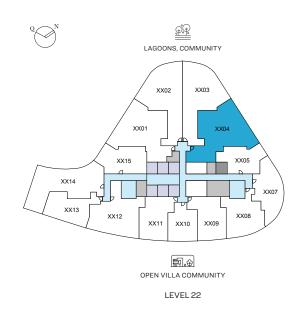
TOTAL SALEABLE AREA

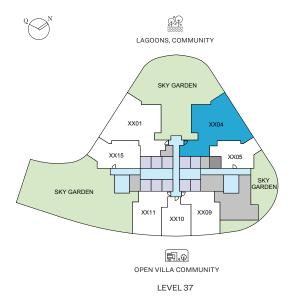
TYPE B (with powder room, study room and maid room + yard) VARIANT 1

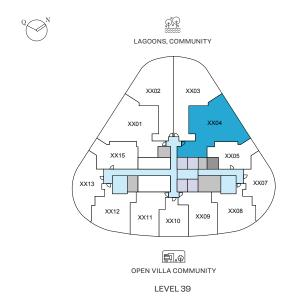
SUITE RANGE = 1,456.79 SQ. FT. - 1,458.08 SQ. FT. YARD RANGE = 543.36 SQ.FT. - 544.22 SQ.FT. TOTAL RANGE = 2,000.15 SQ.FT. - 2,002.30 SQ.FT.











List of unit numbers with this unit plan:

VIEWS

Lagoons, Community B2204

Lagoons, Community, Amenities B704

Lagoons, Community, Creek B3704, B3904

TOTAL SALEABLE AREA

TYPE B (with powder room, study room and maid room + yard) VARIANT 1

SUITE RANGE = 1,456.79 SQ. FT. - 1,458.08 SQ. FT. YARD RANGE = 543.36 SQ.FT. - 544.22 SQ.FT. TOTAL RANGE = 2,000.15 SQ.FT. - 2,002.30 SQ.FT.



List of unit numbers with this unit plan:

VIEWS

Lagoons, Community B2204

Lagoons, Community, Amenities B704

Lagoons, Community, Creek B3704, B3904

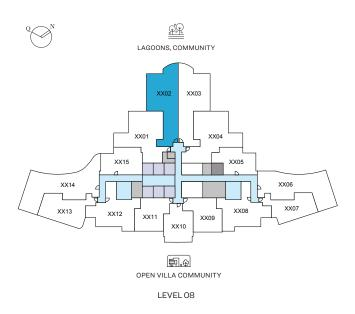


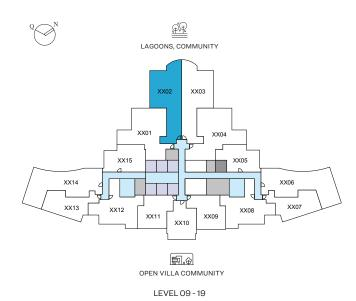
TOTAL SALEABLE AREA

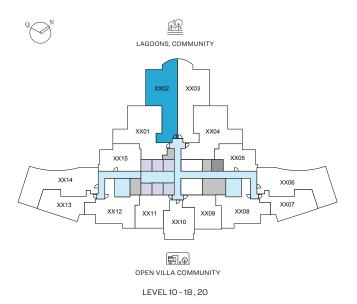
TYPE C (with powder room, study room and maid room + balcony)

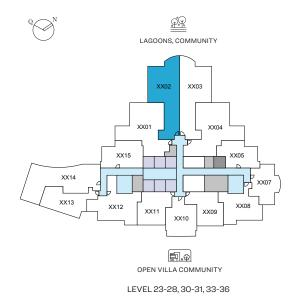
SUITE RANGE = 1,389.19 SQ.FT. - 1,400.28 SQ.FT. BALCONY RANGE = 114.74 SQ.FT. - 115.07 SQ.FT. TOTAL RANGE = 1,504.26 SQ.FT. - 1,515.02 SQ.FT.











List of unit numbers with this unit plan:

VIEWS

Lagoons, Community, Amenities

B802, B902, B1002, B1102, B1202, B1302, B1402, B1502, B1602, B1702, B1802, B1902, B2002

Lagoons, Community, Dubai Skyline

B2302, B2402, B2502, B2602, B2702, B2802, B2902, B3002, B3102, B3202, B3302, B3402, B3502, B3602, B4002, B4102, B4202, B4302, B4402, B4502, B4602, B4602, B4702, B4802, B4902, B5002, B5102, B5202, B5302, B5402

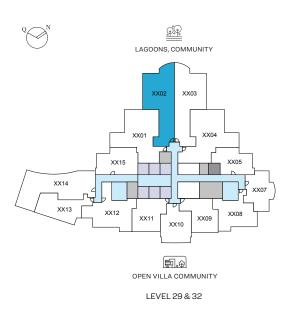
Disclaimer: 1. All dimensions are in metric, measured to wall finishes. 2. All materials, dimensions & drawings are approximate. 3. Information is subject to change without notice, at developer's absolute discretion. 4. Actual area may vary from the stated area. 5. Drawing are not to scale. 6. All images used are for illustrative purpose only and do not represent the actual size, features, specifications, fittings and furnishings. 7. The developer reserves the right to make revisions/ alterations, at its absolute discretion, without any liability whatsoever.

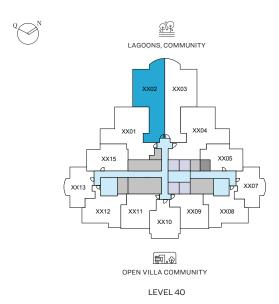
TOTAL SALEABLE AREA

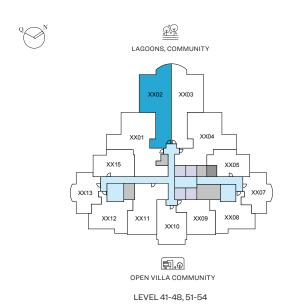
TYPE C (with powder room, study room and maid room + balcony)

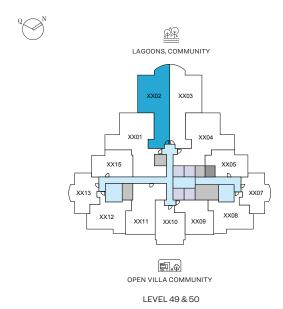
SUITE RANGE = 1,389.19 SQ.FT. - 1,400.28 SQ.FT. BALCONY RANGE = 114.74 SQ.FT. - 115.07 SQ.FT. TOTAL RANGE = 1,504.26 SQ.FT. - 1,515.02 SQ.FT.











List of unit numbers with this unit plan:

VIEWS

Lagoons, Community, Amenities

B802, B902, B1002, B1102, B1202, B1302, B1402, B1502, B1602, B1702, B1802, B1902, B2002

Lagoons, Community, Dubai Skyline

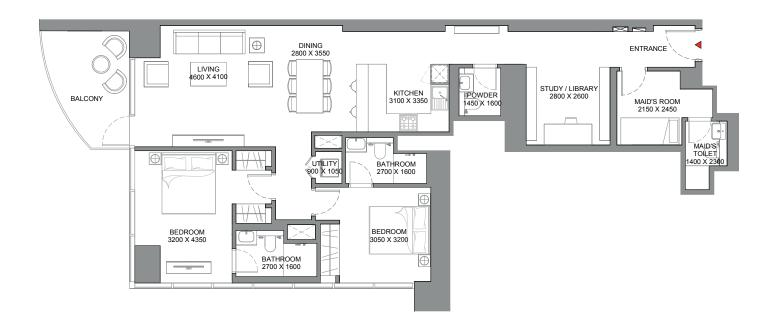
B2302, B2402, B2502, B2602, B2702, B2802, B2902, B3002, B3102, B3202, B3302, B3402, B3502, B3602, B4002, B4102, B4202, B4302, B4402, B4502, B4602, B4602, B4702, B4802, B4902, B5002, B5102, B5202, B5302, B5402

Disclaimer: 1. All dimensions are in metric, measured to wall finishes. 2. All materials, dimensions & drawings are approximate. 3. Information is subject to change without notice, at developer's absolute discretion. 4. Actual area may vary from the stated area. 5. Drawing are not to scale. 6. All images used are for illustrative purpose only and do not represent the actual size, features, specifications, fittings and furnishings. 7. The developer reserves the right to make revisions/ alterations, at its absolute discretion, without any liability whatsoever.

TOTAL SALEABLE AREA

TYPE C (with powder room, study room and maid room + balcony)

SUITE RANGE = 1,389.19 SQ.FT. - 1,400.28 SQ.FT. BALCONY RANGE = 114.74 SQ.FT. - 115.07 SQ.FT. TOTAL RANGE = 1,504.26 SQ.FT. - 1,515.02 SQ.FT.



List of unit numbers with this unit plan:

VIEWS

Lagoons, Community, Amenities

B802, B902, B1002, B1102, B1202, B1302, B1402, B1502, B1602, B1702, B1802, B1902, B2002

Lagoons, Community, Dubai Skyline

82302, 82402, 82502, 82602, 82702, 82802, 82902, 83002, 83102, 83202, 83302, 83402, 83502, 83602, 84002, 84102, 84202, 84302, 84402, 84502, 84602, 84602, 84702, 84802, 84902, 85002, 85102, 85202, 85302, 85402

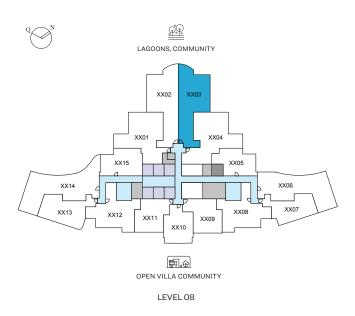


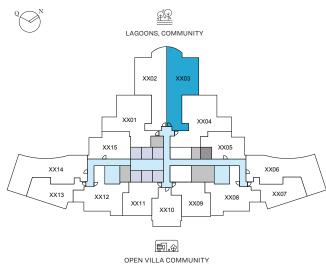
TOTAL SALEABLE AREA

TYPE C (with powder room, study room and maid room + balcony) VARIANT 1

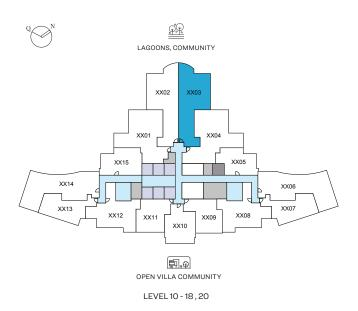
SUITE RANGE = 1,389.19 SQ.FT. - 1,397.48 SQ.FT. BALCONY RANGE = 114.74 SQ.FT. - 115.07 SQ.FT. TOTAL RANGE = 1,504.26 SQ.FT. - 1,512.22 SQ.FT.

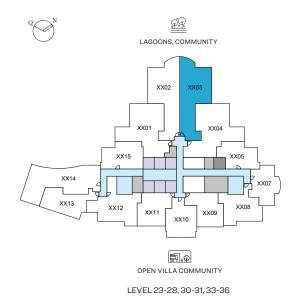






LEVEL 09 - 19





List of unit numbers with this unit plan:

VIEWS

Lagoons, Community

B2303, B2403, B2503, B2603, B2703, B2803, B2903, B3003, B3103, B3203, B3303, B3403

Lagoons, Community, Amenities

B803, B903, B1003, B1103, B1203, B1303, B1403, B1503, B1603, B1703, B1803, B1903, B2003

Lagoons, Community, Creek

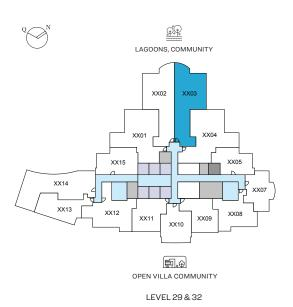
Disclaimer: 1. All dimensions are in metric, measured to wall finishes. 2. All materials, dimensions & drawings are approximate. 3. Information is subject to change without notice, at developer's absolute discretion. 4. Actual area may vary from the stated area. 5. Drawing are not to scale. 6. All images used are for illustrative purpose only and do not represent the actual size, features, specifications, fittings and furnishings. 7. The developer reserves the right to make revisions/ alterations, at its absolute discretion, without any liability whatsoever.

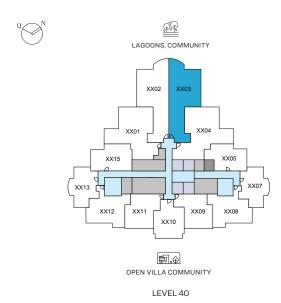
TOTAL SALEABLE AREA

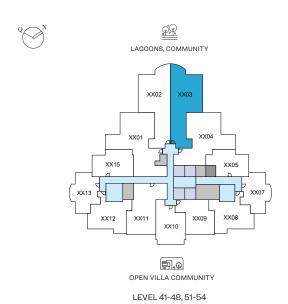
TYPE C (with powder room, study room and maid room + balcony) VARIANT 1

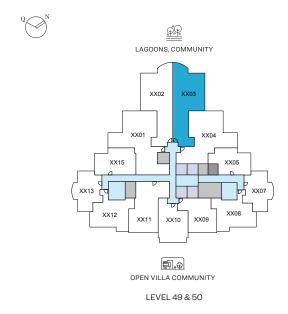
SUITE RANGE = 1,389.19 SQ.FT. - 1,397.48 SQ.FT. BALCONY RANGE = 114.74 SQ.FT. - 115.07 SQ.FT. TOTAL RANGE = 1,504.26 SQ.FT. - 1,512.22 SQ.FT.











List of unit numbers with this unit plan:

VIEWS

Lagoons, Community

B2303, B2403, B2503, B2603, B2703, B2803, B2903, B3003, B3103, B3203, B3303, B3403

Lagoons, Community, Amenities

B803, B903, B1003, B1103, B1203, B1303, B1403, B1503, B1603, B1703, B1803, B1903, B2003

Lagoons, Community, Creek

Disclaimer: 1. All dimensions are in metric, measured to wall finishes. 2. All materials, dimensions & drawings are approximate. 3. Information is subject to change without notice, at developer's absolute discretion. 4. Actual area may vary from the stated area. 5. Drawing are not to scale. 6. All images used are for illustrative purpose only and do not represent the actual size, features, specifications, fittings and furnishings. 7. The developer reserves the right to make revisions/ alterations, at its absolute discretion, without any liability whatsoever.

TYPE C (with powder room, study room and maid room + balcony) VARIANT 1

TOTAL SALEABLE AREA

SUITE RANGE = 1,389.19 SQ.FT. - 1,397.48 SQ.FT. BALCONY RANGE = 114.74 SQ.FT. - 115.07 SQ.FT. TOTAL RANGE = 1,504.26 SQ.FT. - 1,512.22 SQ.FT.



List of unit numbers with this unit plan:

VIEWS

Lagoons, Community

B2303, B2403, B2503, B2603, B2703, B2803, B2903, B3003, B3103, B3203, B3303, B3403

Lagoons, Community, Amenities

B803, B903, B1003, B1103, B1203, B1303, B1403, B1503, B1603, B1703, B1803, B1903, B2003

Lagoons, Community, Creek

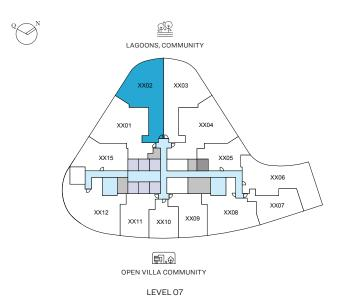


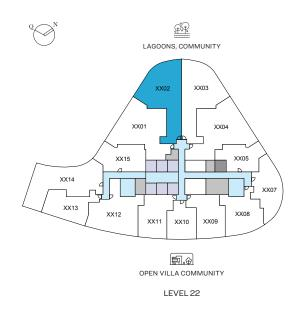
TOTAL SALEABLE AREA

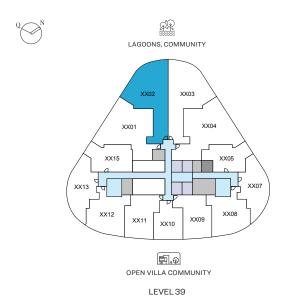
TYPE C (with powder room, study room and maid room + yard) VARIANT 2

SUITE = 1,398.34 SQ.FT. YARD RANGE = 498.37 SQ.FT. - 498.48 SQ.FT. TOTAL RANGE = 1,896.71 SQ.FT. - 1,896.82 SQ.FT.









List of unit numbers with this unit plan:

VIEWS

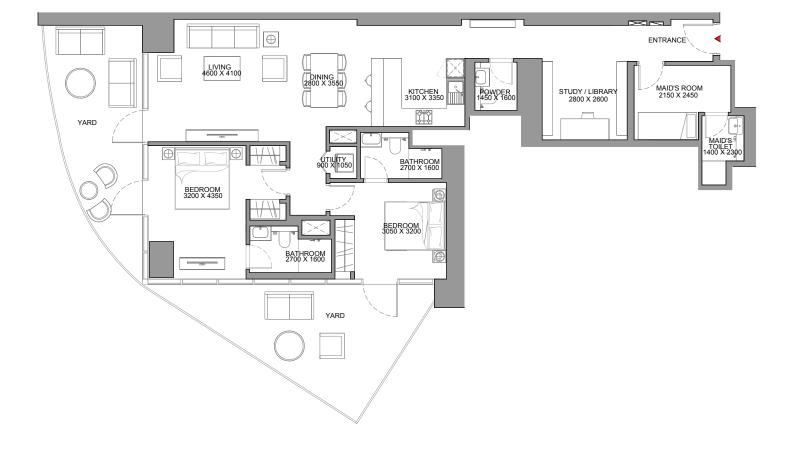
Lagoons, Community, Amenities B702

Lagoons, Community, Dubai Skyline B2202, B3902

TOTAL SALEABLE AREA

TYPE C (with powder room, study room and maid room + yard) VARIANT 2

SUITE = 1,398.34 SQ.FT. YARD RANGE = 498.37 SQ.FT. - 498.48 SQ.FT. TOTAL RANGE = 1,896.71 SQ.FT. - 1,896.82 SQ.FT.



List of unit numbers with this unit plan:

VIEWS

Lagoons, Community, Amenities B702

Lagoons, Community, Dubai Skyline B2202, B3902

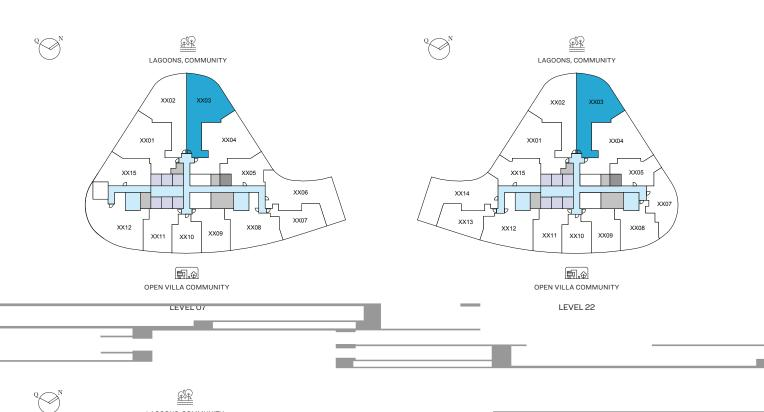


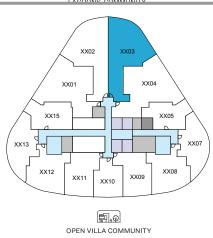
TOTAL SALEABLE AREA

TYPE C (with powder room, study room and maid room + yard) VARIANT 3

SUITE = 1,395.65 SQ.FT. YARD = 498.26 SQ.FT. - 498.37 SQ.FT. TOTAL RANGE = 1,893.91 SQ.FT. - 1,894.02 SQ.FT.







LEVEL 39

List of unit numbers with this unit plan:

VIEWS

Lagoons, Community

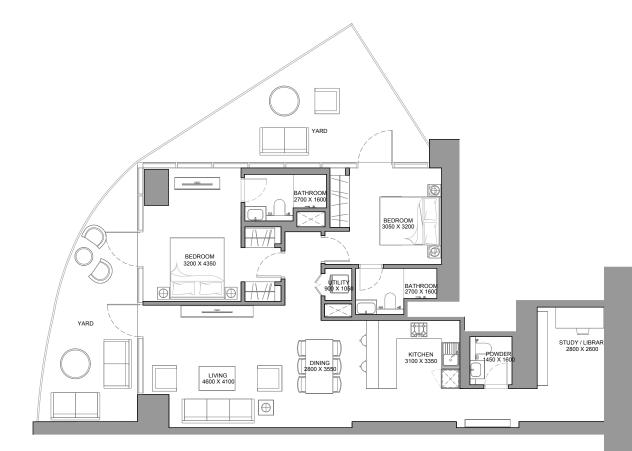
Lagoons, Community, Amenities B703

Lagoons, Community, Creek B3903

TOTAL SALEABLE AREA

TYPE C (with powder room, study room and maid room + yard) VARIANT 3

SUITE = 1,395.65 SQ.FT. YARD = 498.26 SQ.FT. - 498.37 SQ.FT. TOTAL RANGE = 1,893.91 SQ.FT. - 1,894.02 SQ.FT.



List of unit numbers with this unit plan:

VIEWS

Lagoons, Community B2203

Lagoons, Community, Amenities B703

Lagoons, Community, Creek B3903

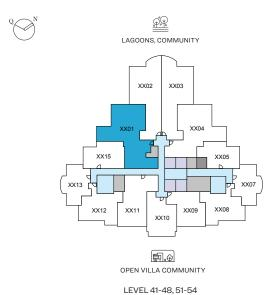
Disclaimer: 1. All dimensions are in metric, measured to wall finishes. 2. All materials, dimensions & drawings are approximate. 3. Information is developer's absolute discretion. 4. Actual area may vary from the stated area. 5. Drawing are not to scale. 6. All images used are for illustrative pu actual size, features, specifications, fittings and furnishings. 7. The developer reserves the right to make revisions/ alterations, at its absolute discretions.

TOTAL SALEABLE AREA

TYPE D (with powder room, study room, maid room and stores + balcony)

SUITE RANGE = 1,631.49 SQ.FT. - 1,633.10 SQ.FT. BALCONY RANGE = 90.31 SQ.FT. - 93.11 SQ.FT. TOTAL RANGE = 1,721.80 SQ.FT. - 1,726.21 SQ.FT.





List of unit numbers with this unit plan:

VIEWS

Lagoons, Community, Dubai Skyline B4101, B4201, B4301, B4401, B4501, B4601, B4701, B4801, B5101, B5201, B5301, B5401

TOTAL SALEABLE AREA

TYPE D (with powder room, study room, maid room and stores + balcony)

SUITE RANGE = 1,631.49 SQ.FT. - 1,633.10 SQ.FT. BALCONY RANGE = 90.31 SQ.FT. - 93.11 SQ.FT. TOTAL RANGE = 1,721.80 SQ.FT. - 1,726.21 SQ.FT.





List of unit numbers with this unit plan:

VIEWS

Lagoons, Community, Dubai Skyline B4101, B4201, B4301, B4401, B4501, B4601, B4701, B4801, B5101, B5201, B5301, B5401

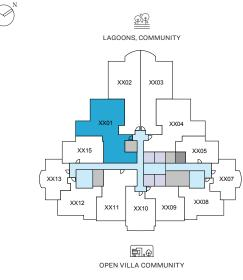
Disclaimer: 1. All dimensions are in metric, measured to wall finishes. 2. All materials, dimensions & drawings are approximate. 3. Information is subject to change without notice, at developer's absolute discretion. 4. Actual area may vary from the stated area. 5. Drawing are not to scale. 6. All images used are for illustrative purpose only and do not represent the actual size, features, specifications, fittings and furnishings. 7. The developer reserves the right to make revisions/ alterations, at its absolute discretion, without any liability whatsoever.

TYPE D (with powder room, study room, maid room and stores + balcony) VARIANT 1

TOTAL SALEABLE AREA

SUITE = 1,609.20 SQ.FT. BALCONY = 93.11 SQ.FT. TOTAL = 1,702.31 SQ.FT.





LEVEL 49 & 50

List of unit numbers with this unit plan:

VIEWS

Lagoons, Community, Dubai Skyline B4901, B5001

TOTAL SALEABLE AREA

TYPE D (with powder room, study room, maid room and stores + balcony) VARIANT 1

SUITE = 1,609.20 SQ.FT. BALCONY = 93.11 SQ.FT. TOTAL = 1,702.31 SQ.FT.





List of unit numbers with this unit plan:

VIEWS

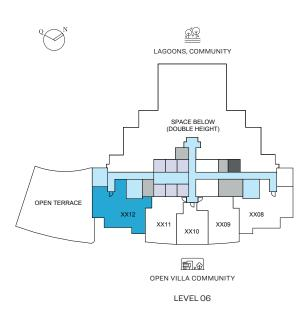
Lagoons, Community, Dubai Skyline B4901, B5001

TYPE E (with powder room, study room, maid room and stores + balcony)

TOTAL SALEABLE AREA

SUITE = 1,262.28 SQ.FT. BALCONY = 87.08 SQ.FT. TOTAL = 1,349.36 SQ.FT.

UNIT



List of unit numbers with this unit plan:

VIEWS

TOTAL SALEABLE AREA

SUITE = 1,262.28 SQ.FT. BALCONY = 87.08 SQ.FT. TOTAL = 1,349.36 SQ.FT.

TYPE E (with powder room, study room, maid room and stores + balcony)





List of unit numbers with this unit plan:

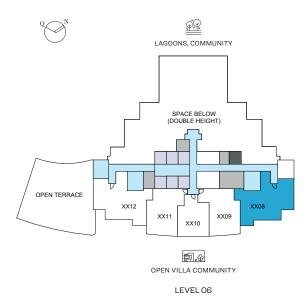
VIEWS

TYPE E (with powder room, study room, maid room and stores + balcony) VARIANT 1

TOTAL SALEABLE AREA

SUITE = 1,262.39 SQ.FT. BALCONY = 86.86 SQ.FT. TOTAL = 1,349.25 SQ.FT.





List of unit numbers with this unit plan:

VIEWS

TYPE E (with powder room, study room, maid room and stores + balcony) VARIANT 1

SUITE = 1,262.39 SQ.FT. BALCONY = 86.86 SQ.FT. TOTAL = 1,349.25 SQ.FT.





List of unit numbers with this unit plan:

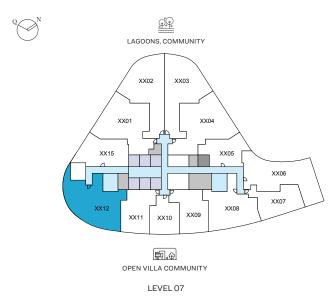
VIEWS

TOTAL SALEABLE AREA

TYPE E (with powder room, study room, maid room and stores + balcony) VARIANT 2

SUITE = 1,261.42 SQ.FT. YARD = 592.98 SQ.FT. TOTAL = 1,854.40 SQ.FT.

UNIT



List of unit numbers with this unit plan:

VIEWS

TOTAL SALEABLE AREA

TYPE E (with powder room, study room, maid room and stores + balcony) VARIANT 2

SUITE = 1,261.42 SQ.FT. YARD = 592.98 SQ.FT. TOTAL = 1,854.40 SQ.FT.





List of unit numbers with this unit plan:

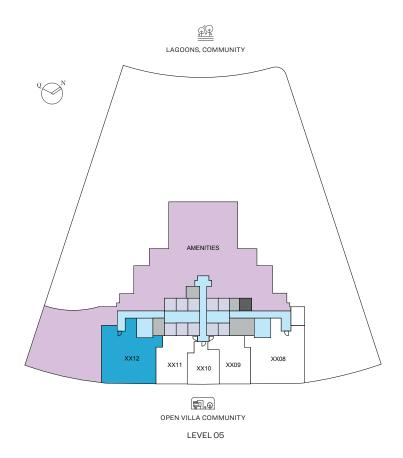
VIEWS

TOTAL SALEABLE AREA

TYPE E (with powder room, study room, maid room and stores + balcony) VARIANT 3

SUITE = 1,246.57 SQ.FT. YARD = 773.39 SQ.FT. TOTAL = 2,019.96 SQ.FT.





List of unit numbers with this unit plan:

VIEWS

TYPE E (with powder room, study room, maid room and stores + balcony) VARIANT 3

SUITE = 1,246.57 SQ.FT. YARD = 773.39 SQ.FT. TOTAL = 2,019.96 SQ.FT.





List of unit numbers with this unit plan:

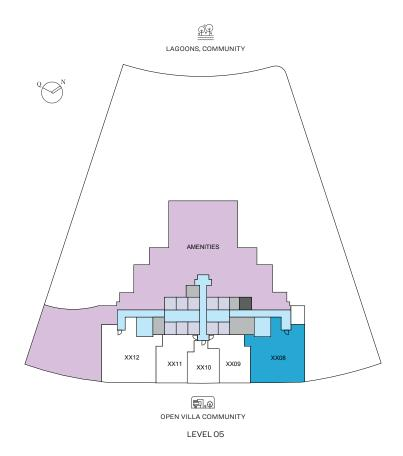
VIEWS

TOTAL SALEABLE AREA

TYPE E (with powder room, study room, maid room and stores + balcony) VARIANT 4

SUITE = 1,262.39 SQ.FT. YARD = 800.19 SQ.FT. TOTAL = 2,062.58 SQ.FT.





List of unit numbers with this unit plan:

VIEWS

TOTAL SALEABLE AREA

TYPE E (with powder room, study room, maid room and stores + balcony) VARIANT 4

SUITE = 1,262.39 SQ.FT. YARD = 800.19 SQ.FT. TOTAL = 2,062.58 SQ.FT.





List of unit numbers with this unit plan:

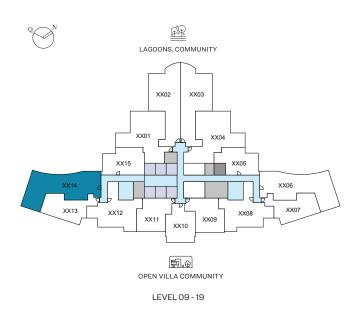
VIEWS

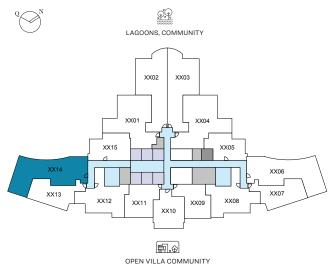
TYPE A (with maid room + balcony)

TOTAL SALEABLE AREA

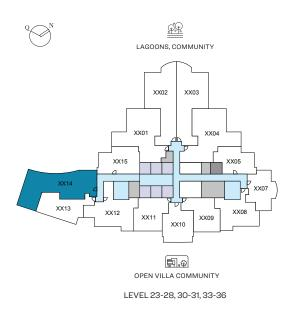
SUITE RANGE = 1,456.25 SQ.FT. - 1,487.90 SQ.FT. BALCONY RANGE = 105.59 SQ.FT. - 108.07 SQ.FT. TOTAL RANGE = 1,561.84 SQ.FT. - 1,595.97 SQ.FT.

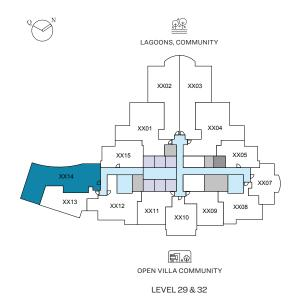






LEVEL 10 - 18, 20





List of unit numbers with this unit plan:

VIEWS

Lagoons, Community, Open Villa Community, Amenities B914, B1014, B1114, B1214, B1314, B1414, B1514, B1614, B1714, B1814, B1914

Lagoons, Community, Open Villa Community, Dubai Skyline B2314, B2414, B2514, B2614, B2714, B2814, B2914, B3014, B3114, B3214, B3314, B3414, B3514, B3614

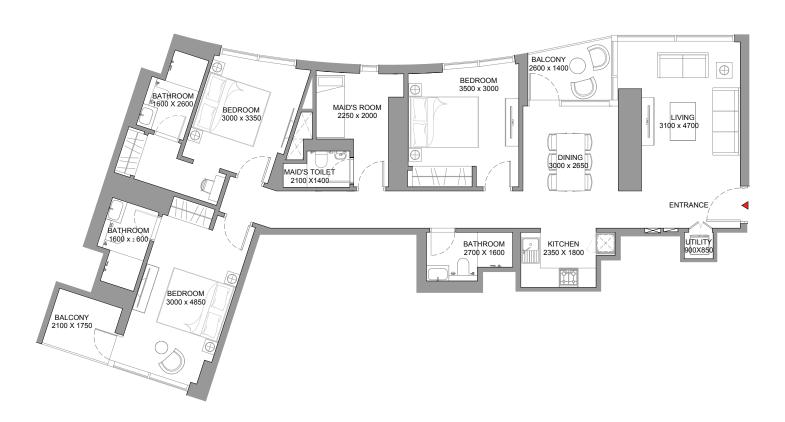
Open Villa Community, Lagoons, Community, Amenities B2014

Disclaimer: 1. All dimensions are in metric, measured to wall finishes. 2. All materials, dimensions & drawings are approximate. 3. Information is subject to change without notice, at developer's absolute discretion. 4. Actual area may vary from the stated area. 5. Drawing are not to scale. 6. All images used are for illustrative purpose only and do not represent the actual size, features, specifications, fittings and furnishings. 7. The developer reserves the right to make revisions/ alterations, at its absolute discretion, without any liability whatsoverer.

TYPE A (with maid room + balcony)

TOTAL SALEABLE AREA

SUITE RANGE = 1,456.25 SQ.FT. - 1,487.90 SQ.FT. BALCONY RANGE = 105.59 SQ.FT. - 108.07 SQ.FT. TOTAL RANGE = 1,561.84 SQ.FT. - 1,595.97 SQ.FT.



List of unit numbers with this unit plan:

VIEWS

Lagoons, Community, Open Villa Community, Amenities B914, B1014, B1114, B1214, B1314, B1414, B1514, B1614, B1714, B1814, B1914

Lagoons, Community, Open Villa Community, Dubai Skyline B2314, B2414, B2514, B2614, B2714, B2814, B2914, B3014, B3114, B3214, B3314, B3414, B3514, B3614

Open Villa Community, Lagoons, Community, Amenities B2014

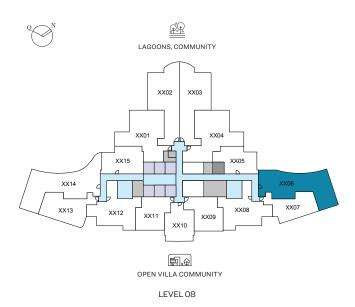


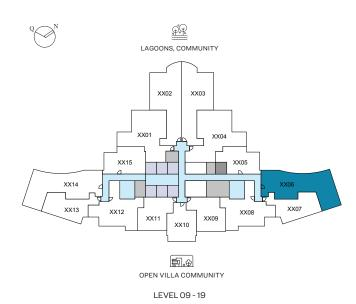
TYPE A (with maid room + balcony) VARIANT 1

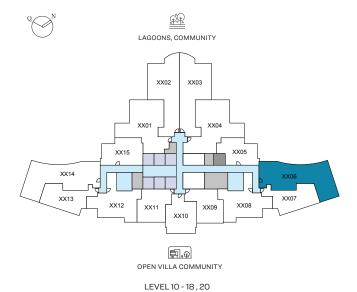
TOTAL SALEABLE AREA

SUITE RANGE = 1,456.25 SQ.FT. - 1,483.37 SQ.FT. BALCONY RANGE = 105.59 SQ.FT. - 106.78 SQ.FT. TOTAL RANGE = 1,561.84 SQ.FT. - 1,590.15 SQ.FT.









List of unit numbers with this unit plan:

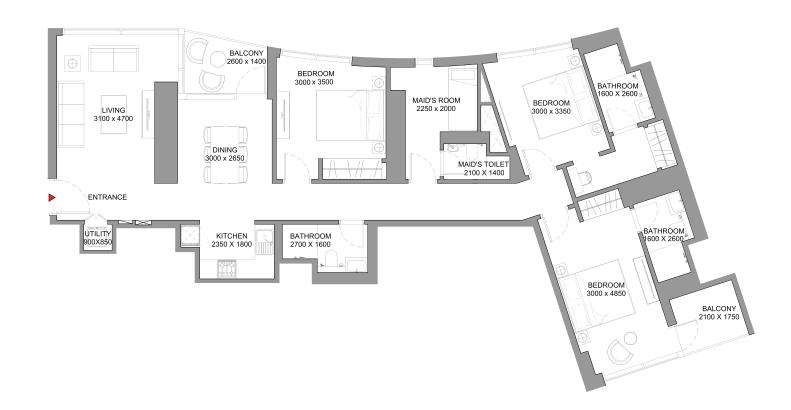
VIEWS

Lagoons, Community, Open Villa Community, Amenities B806, B906, B1006, B1106, B1206, B1306, B1406, B1506, B1606, B1706, B1806, B1906, B2006

TYPE A (with maid room + balcony) VARIANT 1

TOTAL SALEABLE AREA

SUITE RANGE = 1,456.25 SQ.FT. - 1,483.37 SQ.FT. BALCONY RANGE = 105.59 SQ.FT. - 106.78 SQ.FT. TOTAL RANGE = 1,561.84 SQ.FT. - 1,590.15 SQ.FT.





List of unit numbers with this unit plan:

VIEWS

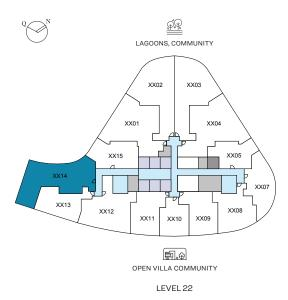
Lagoons, Community, Open Villa Community, Amenities
B806, B906, B1006, B1106, B1206, B1306, B1406, B1506, B1606, B1706, B1806, B1906, B2006

TYPE A (with maid room + yard) VARIANT 2

TOTAL SALEABLE AREA

SUITE = 1,486.60 SQ.FT. YARD = 482.01 SQ.FT. TOTAL = 1,968.61 SQ.FT.





List of unit numbers with this unit plan:

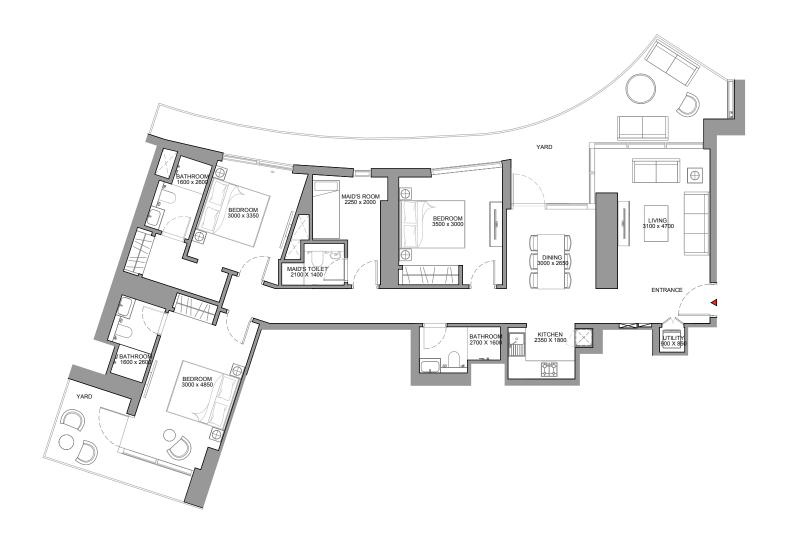
VIEWS

Open Villa Community, Lagoons, Community, Hartland Waterfront B2214

TYPE A (with maid room + yard) VARIANT 2

TOTAL SALEABLE AREA

SUITE = 1,486.60 SQ.FT. YARD = 482.01 SQ.FT. TOTAL = 1,968.61 SQ.FT.





List of unit numbers with this unit plan:

VIEWS

Open Villa Community, Lagoons, Community, Hartland Waterfront B2214

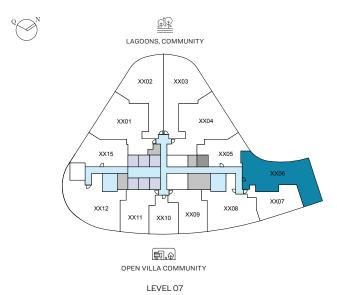
Disclaimer: 1. All dimensions are in metric, measured to wall finishes. 2. All materials, dimensions & drawings are approximate. 3. Information is subject to change without notice, at developer's absolute discretion. 4. Actual area may vary from the stated area. 5. Drawing are not to scale. 6. All images used are for illustrative purpose only and do not represent the actual size, features, specifications, fittings and furnishings. 7. The developer reserves the right to make revisions/ alterations, at its absolute discretion, without any liability whatsoever.

TYPE A (with maid room + yard) VARIANT 3

TOTAL SALEABLE AREA

SUITE = 1,481.76 SQ.FT. YARD = 483.08 SQ.FT. TOTAL = 1,964.84 SQ.FT.





List of unit numbers with this unit plan:

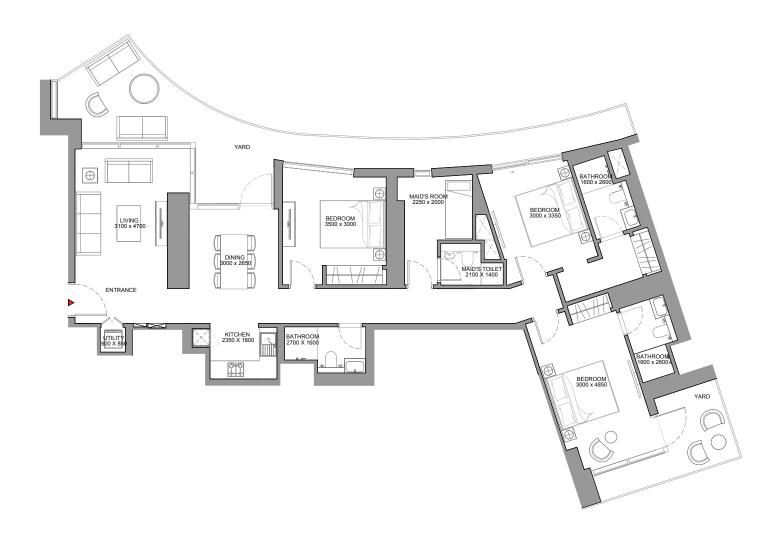
VIEWS

Lagoons, Community, Open Villa Community, Amenities B706

TYPE A (with maid room + yard) VARIANT 3

TOTAL SALEABLE AREA

SUITE = 1,481.76 SQ.FT. YARD = 483.08 SQ.FT. TOTAL = 1,964.84 SQ.FT.





List of unit numbers with this unit plan:

VIEWS

Lagoons, Community, Open Villa Community, Amenities B706

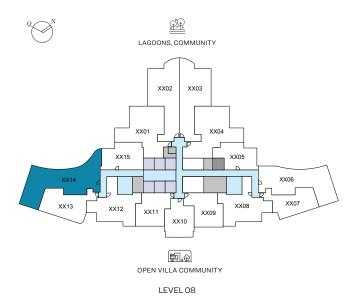
Disclaimer: 1. All dimensions are in metric, measured to wall finishes. 2. All materials, dimensions & drawings are approximate. 3. Information is subject to change without notice, at developer's absolute discretion. 4. Actual area may vary from the stated area. 5. Drawing are not to scale. 6. All images used are for illustrative purpose only and do not represent the actual size, features, specifications, fittings and furnishings. 7. The developer reserves the right to make revisions/ alterations, at its absolute discretion, without any liability whatsoever.

TYPE A (with maid room + yard) VARIANT 4

TOTAL SALEABLE AREA

SUITE = 1,486.28 SQ.FT. YARD = 525.06 SQ.FT. TOTAL = 2,011.34 SQ.FT.





List of unit numbers with this unit plan:

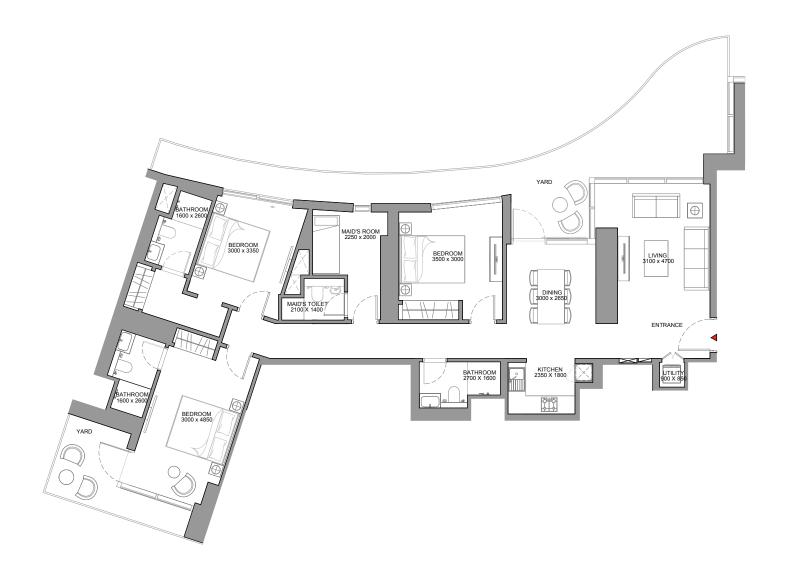
VIEWS

Lagoons, Community, Open Villa Community, Amenities B814

TYPE A (with maid room + yard) VARIANT 4

TOTAL SALEABLE AREA

SUITE = 1,486.28 SQ.FT. YARD = 525.06 SQ.FT. TOTAL = 2,011.34 SQ.FT.





List of unit numbers with this unit plan:

VIEWS

Lagoons, Community, Open Villa Community, Amenities B814

Disclaimer: 1. All dimensions are in metric, measured to wall finishes. 2. All materials, dimensions & drawings are approximate. 3. Information is subject to change without notice, at developer's absolute discretion. 4. Actual area may vary from the stated area. 5. Drawing are not to scale. 6. All images used are for illustrative purpose only and do not represent the actual size, features, specifications, fittings and furnishings. 7. The developer reserves the right to make revisions/ alterations, at its absolute discretion, without any liability whatsoever.

