AREA	MIN	MAX
SUITE	51.70 Sq.m / 556.49 Sq.ft	51.71 Sq.m / 556.60 Sq.ft
BALCONY	5.32 Sq.m / 57.26 Sq.ft	5.36 Sq.m / 57.69 Sq.ft
TOTAL BUILT-UP	57.02 Sq.m / 613.76 Sq.ft	57.07 Sq.m / 614.30 Sq.ft







AREA

SUITE

52.22 Sq.m / 562.09 Sq.ft

BALCONY

5.86 Sq.m / 63.08 Sq.ft

TOTAL BUILT-UP

58.08 Sq.m / 625.17 Sq.ft





AREA

SUITE

58.63 Sq.m / 631.09 Sq.ft

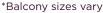
BALCONY

5.32 Sq.m / 57.26 Sq.ft

TOTAL BUILT-UP

63.95 Sq.m / 688.35 Sq.ft









AREA

SUITE

59.42 Sq.m / 639.59 Sq.ft

BALCONY

5.32 Sq.m / 57.26 Sq.ft

TOTAL BUILT-UP

64.74 Sq.m / 696.86 Sq.ft





AREA	MIN	MAX
SUITE	51.70 Sq.m / 556.49 Sq.ft	51.71 Sq.m / 556.60 Sq.ft
BALCONY	38.47 Sq.m / 414.09 Sq.ft	41.96 Sq.m / 451.65 Sq.ft
TOTAL BUILT-UP	90.17 Sq.m / 970.58 Sq.ft	93.67 Sq.m / 1,008.26 Sq.ft





ELAVA | 1BEDROOM UNIT TYPE A2(M)

AREA

SUITE

52.22 Sq.m / 562.09 Sq.ft

BALCONY

28.03 Sq.m / 301.71 Sq.ft

TOTAL BUILT-UP

80.25 Sq.m / 863.80 Sq.ft







AREA

SUITE

58.57 Sq.m / 630.44 Sq.ft

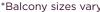
BALCONY

44.76 Sq.m / 481.79 Sq.ft

TOTAL BUILT-UP

103.33 Sq.m / 1,112.23 Sq.ft









ELAVA | 1BEDROOM UNIT TYPE A3(M)

AREA

MIN

SUITE

59.42 Sq.m / 639.59 Sq.ft

BALCONY

44.70 Sq.m / 481.15 Sq.ft

TOTAL BUILT-UP

104.12 Sq.m / 1,120.74 Sq.ft



AREA	MIN	MAX
SUITE	88.08 Sq.m / 948.09 Sq.ft	88.10 Sq.m / 948.30 Sq.ft
BALCONY	6.30 Sq.m / 67.81 Sq.ft	6.30 Sq.m / 67.81 Sq.ft
TOTAL BUILT-UP	94.38 Sq.m / 1,015.90 Sq.ft	94.40 Sq.m / 1,016.11 Sq.ft

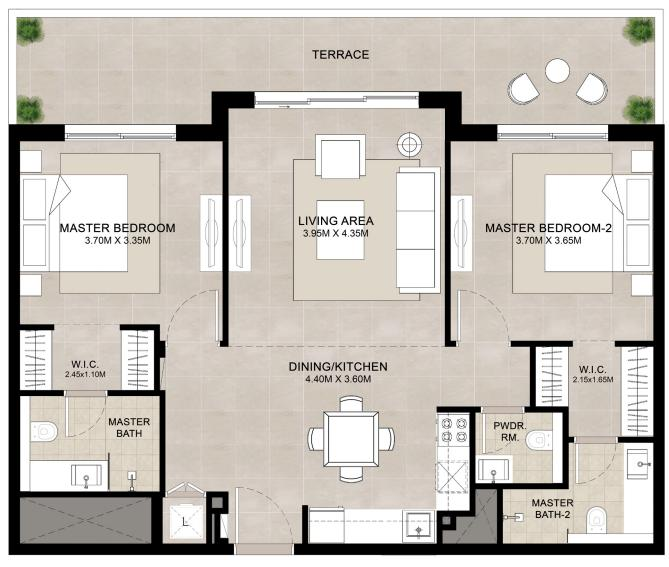


ENTRY



E A Y A | 2BEDROOM UNIT TYPE A1

AREA	MIN	MAX
SUITE	88.08 Sq.m / 948.09 Sq.ft	88.10 Sq.m / 948.30 Sq.ft
BALCONY	23.23 Sq.m / 250.05 Sq.ft	23.23 Sq.m / 250.05 Sq.ft
TOTAL BUILT-UP	111.31 Sq.m / 1,198.13 Sq.ft	111.33 Sq.m / 1,198.35 Sq.ft



ENTRY



E A V A | 2BEDROOM UNIT TYPE B

AREA	MIN	MAX
SUITE	91.55 Sq.m / 985.44 Sq.ft	91.75 Sq.m / 987.59 Sq.ft
BALCONY	16.75 Sq.m / 180.30 Sq.ft	16.76 Sq.m / 180.40 Sq.ft
TOTAL BUILT-UP	108.30 Sq.m / 1,165.73 Sq.ft	108.51 Sq.m / 1,167.99 Sq.ft







ELAYA | 2BEDROOM UNIT TYPE B(M)

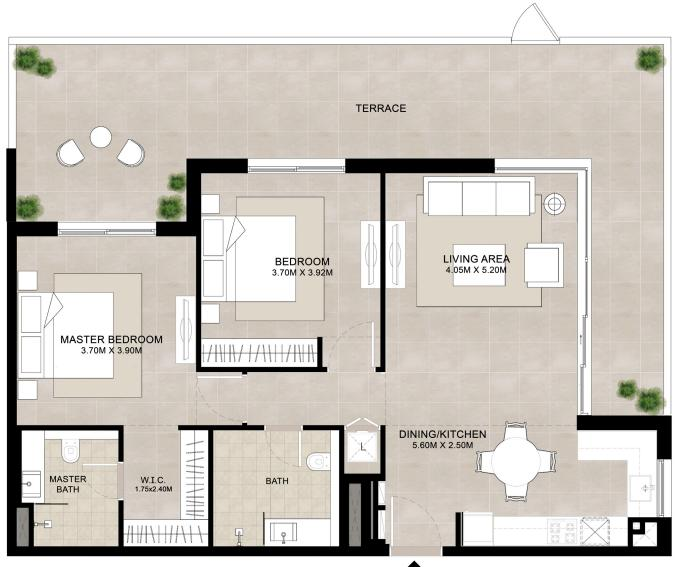
AREA	MIN	MAX
SUITE	87.90 Sq.m / 946.15 Sq.ft	91.56 Sq.m / 985.54 Sq.ft
BALCONY	16.98 Sq.m / 182.77 Sq.ft	16.68 Sq.m / 179.54 Sq.ft
TOTAL BUILT-UP	104.88 Sq.m / 1,128.92 Sq.ft	108.24 Sq.m / 1,165.09 Sq.ft







AREA	MIN	MAX
SUITE	91.76 Sq.m / 987.70 Sq.ft	91.55 Sq.m / 985.44 Sq.ft
BALCONY	44.38 Sq.m / 477.70 Sq.ft	148.13 Sq.m / 1,594.46 Sq.ft
TOTAL BUILT-UP	136.14 Sq.m / 1,465.40 Sq.ft	239.68 Sq.m / 2,579.89 Sq.ft







ELAYA | 2BEDROOM UNIT TYPE B1(M)

AREA	MIN	MAX
SUITE	87.90 Sq.m / 946.15 Sq.ft	91.57 Sq.m / 985.65 Sq.ft
BALCONY	43.12 Sq.m / 464.14 Sq.ft	38.67 Sq.m / 416.24 Sq.ft
TOTAL BUILT-UP	131.02 Sq.m / 1,410.29 Sq.ft	130.24 Sq.m / 1,401.89 Sq.ft





AREA

SUITE

123.30 Sq.m / 1,327.19 Sq.ft

BALCONY

18.84 Sq.m / 202.79 Sq.ft

TOTAL BUILT-UP

142.14 Sq.m / 1,529.98 Sq.ft





AREA

SUITE

123.30 Sq.m / 1,327.19 Sq.ft

BALCONY

111.76 Sq.m / 1,202.97 Sq.ft

TOTAL BUILT-UP

235.06 Sq.m /2,530.16 Sq.ft



